
elcometers inspection equipment

DFT

Fineness of Grind, Density Flow & Dip Cups Rotational Viscosity Flash Point, Impact Testers Washability & Abrasion Testers Film Applicators, Bend Testers, Gloss Thickness Gauges, Surface Profile, Wet Film Dry Film, Coating Thickness Gauges Climatic Testing, Adhesion, Pinhole Testers Porosity, Software, Dispersion, Inspection Kits Zahn Cups, Motorised Film Applicators Drying Time Recorders, Washability, Abrasion Scratch & Hardness, Elasticity & Deformation Surface Cleanliness, DOI Gloss Meters Colour, Moisture, Dewpoint Meters Cross-Hatch, Oven Recorders Surface Contamination FlcoMaster™

Table of Contents

1	Dispersion & Density
7	Viscosity Cups
17	Rotational Viscosity
27	Flash Point
31	Film Application & Test Charts
51	Drying Time
55	Washability & Abrasion
69	Hardness
81	Elasticity & Deformation
91	Appearance
105	Material Thickness
113	Surface Preparation
149	Climatic Testing
171	Wet Film Thickness
177	Powder Thickness
181	Dry Film Thickness
207	Adhesion
221	Pinhole & Porosity
239	Inspector's Accessories
245	Inspection Kits
\square	
263	Software



Why choose Elcometer?

For more than sixty years Elcometer has been a world leader in the design, manufacture and supply of inspection equipment to the coatings industry.

Ever since the first Elcometer gauge was manufactured in 1947, our philosophy has been to provide 'best in class' design, quality and service at a competitive price. By concentrating on these core values, Elcometer has grown into a global network with representation in over 70 countries.

How to use this catalogue

Elcometer's product range has been separated into 21 distinct categories which are in regular use within the coatings industry.

These product categories featured within the catalogue follow the coating process - from coating development to post application inspection. For more information please contact Elcometer.

Service and Support

Elcometer has over 150 Distributors around the world, all comprehensively trained on our products, providing a full after sales service and support within your region.

With the widest range of own manufactured products, Elcometer can provide a complete solution to all your inspection requirements.

Training

Elcometer offers first class training on all its products to all our customers either at your facility or at our state of the art training facility in Manchester, England. For more information please contact Elcometer.

With a range of products specifically developed to meet the needs of the coatings industry, Elcometer is well positioned to provide you with the solution to your inspection requirements - whatever and wherever they might be.



Quality is part of the Elcometer culture Elcometer's commitment to quality is reflected in our ISO 9000 Quality and ISO 14001 Environmental certifications.

It is the Company philosophy to integrate quality into all aspects of the product - whether it be the initial product design or in our commitment to our customers.

Elcometer is committed to reducing its impact on the environment, both in product manufacture, packaging, catalogue production and waste management. All our products are lead and mercury free and, where required, CE and RoHS compliant.

Certification

Elcometer's products are designed and manufactured to the highest levels of quality ensuring that we can provide relevant certification where necessary.

To meet the various inspection requirements we offer the following certification, dependent on the product:

Certificate of Calibration: issued for Fixed Calibration equipment and shows readings and traceability

Accredited Certificate: can be issued for Fixed Calibration Equipment and a full UKAS traceable certificate is issued from an independent Calibration Laboratory

Certificate of Test: for variable calibration equipment and supplied with readings. A Certificate of Inspection states the instrument is tested in accordance with our procedures. Fit for Purpose - Standards Explained All Elcometer products are designed to comply with National and International Standards. We have a team of experts working with Standards bodies around the world, ensuring we have products fit for purpose, exceeding the demands of our customers.

In this catalogue, we have identified the latest National and International Standards - those in Orange are current and those in Grey have been superseded but are still recognised in some industries.

We continuously review our products against current and new Standards and for the most up to date list, visit our online catalogue which provides the latest information on all new, current and superseded Standards which our products can be used in accordance with.



Product Innovation

Elcometer continues to be a leader in product innovation for the Inspection Industries in both hardware and software design with a team of specialists dedicated to product development.

We are committed to continuously push the boundaries through our new product development programmes.

Product Index

elcometer

Product Code	Page	Product Code	Page	Product Code	Page	Product Code	Page
Elcometer 101	199	Elcometer 206	108	Elcometer 1970	216	Elcometer 4350	36
Elcometer 102	119	Elcometer 207	110	Elcometer 2020	2	Elcometer 4360	38
Elcometer 103	119	Elcometer 208	109	Elcometer 2041	2	Elcometer 4361	37
Elcometer 106	208 - 209	Elcometer 210	157	Elcometer 2050	3	Elcometer 4695	46 - 50, 62
Elcometer 106/6	214	Elcometer 211	200	Elcometer 2070	4	Elcometer 4800	36
Elcometer 107	217	Elcometer 212	158	Elcometer 2210	13	Elcometer 4900	36
Elcometer 108	215	Elcometer 213/2	159	Elcometer 2215	12	Elcometer 5100	54
Elcometer 112	172	Elcometer 214L	160	Elcometer 2250	18 - 20	Elcometer 5135	64 - 67
Elcometer 112AL	173	Elcometer 215	164 - 167	Elcometer 2280	26	Elcometer 5155	64 - 67
Elcometer 113	157	Elcometer 223	128	Elcometer 2290	26	Elcometer 5300	52 - 53
Elcometer 114	156	Elcometer 224	120 - 126	Elcometer 2300	21 - 24	Elcometer 5750	63
Elcometer 115	173	Elcometer 236	230 - 231	Elcometer 2310	14	Elcometer 6014	98
Elcometer 116	156	Elcometer 260	237	Elcometer 2350	9	Elcometer 6075	100 - 101
Elcometer 119	115	Elcometer 266	228 - 229	Elcometer 2351	9	Elcometer 6210	104
Elcometer 121/4	204	Elcometer 270	222 - 223	Elcometer 2352	9	Elcometer 6300	102 - 103
Elcometer 122	129	Elcometer 280	224 - 227	Elcometer 2353	8	Elcometer 6910	28 - 30
Elcometer 123	128	Elcometer 308	155	Elcometer 2354	8	Elcometer 7061	132 - 133
Elcometer 124	129	Elcometer 309	155	Elcometer 2400	10	Elcometer 7210	244
Elcometer 125	130	Elcometer 311	198	Elcometer 2410	15	Elcometer 7300	10
Elcometer 127	130	Elcometer 319	150 - 154	Elcometer 2434	12	Elcometer 7400	169
Elcometer 128	114	Elcometer 320	160 - 162	Elcometer 2435	11	Elcometer 7410	168
Elcometer 129	131	Elcometer 355	194 - 196	Elcometer 2436	12	Elcometer 7420	168
Elcometer 130	134	Elcometer 400	97	Elcometer 2437	11	Elcometer 8720	6
Elcometer 131	240	Elcometer 406	96	Elcometer 3000	74		
Elcometer 132	242	Elcometer 408	92 - 95	Elcometer 3025	75		
Elcometer 133	131	Elcometer 410	163	Elcometer 3080	70		
Elcometer 134A	116	Elcometer 415	197	Elcometer 3086	72		
Elcometer 134CSN	139	Elcometer 456	182 - 193	Elcometer 3092	73		
Elcometer 134S	141	Elcometer 501	71	Elcometer 3095	76		
Elcometer 134W	117	Elcometer 550	178 - 179	Elcometer 3101	77		
Elcometer 135	137	Elcometer 900	242	Elcometer 3120	78		
Elcometer 137	241	Elcometer 990	201 - 203	Elcometer 3230	175 - 176		
Elcometer 138	136, 138	Elcometer 995	203	Elcometer 3233	176		
Elcometer 138/2	142 - 143	Elcometer 1500	82	Elcometer 3236	172		
Elcometer 139	146	Elcometer 1506	83	Elcometer 3238	174		
Elcometer 141	205	Elcometer 1510	84	Elcometer 3505	44		
Elcometer 142	145	Elcometer 1537	80	Elcometer 3508	44		
Elcometer 144	244	Elcometer 1538	79	Elcometer 3520	39		
Elcometer 145	145	Elcometer 1540	219	Elcometer 3525	40		
Elcometer 146	135	Elcometer 1542	218	Elcometer 3530	40		
Elcometer 147	115, 244	Elcometer 1615	86 - 90	Elcometer 3540	41		
Elcometer 148	118	Elcometer 1620	85	Elcometer 3550	41		
Elcometer 154	174	Elcometer 1720	56 - 61	Elcometer 3560	44		
Elcometer 155	180	Elcometer 1800	5	Elcometer 3570	42		
Elcometer 157	199	Elcometer 1910	213	Elcometer 3580	43		
Elcometer 204	106	Elcometer 1940	210 - 212	Elcometer 4270	45		
Elcometer 205	107	Elcometer 1941	210 - 212	Elcometer 4340	32 - 35		

Olcomotor" 1800 180006100 20° C - 100cm³

Dispersion & Density

6

From the development of coatings and inks in the laboratory to testing during the production process, quick and precise measurement of the particle size of the material (Dispersion) and volumetric mass (Density) are essential measurement techniques required for reliable and repeatable formulations.

Elcometer's stringent manufacturing standards ensure that the highest level of precision and quality is maintained for all its gauges in order to comply with the requirements of the industries where the grinding process is involved, particularly in the fields of wet paints and powder, varnishes, printing inks and cosmetics.

Dispersion

Accurately measure the particle size and consist of stainless steel blocks.

The comprehensive range of Elcometer fineness of grind gauges consists of stainless steel blocks with a precision ground scraper. Each block has either one or two channels, precision ground in a uniformly increasing depth from zero at one end to a specified depth at the other, identified by the scale on the gauge.

Density

To maintain consistency of a coating, the Density should remain constant from batch to batch.

6.25

Density Cups, also known as Specific Gravity Cups or Picnometers, are used to determine the mass per unit volume (Specific Gravity) of a liquid at a given temperature.

Specific Gravity is defined as the ratio of the density of a given substance to the density of water, when both are at the same temperature.

As the Specific Gravity Cup is an exact measurement of the volume of the liquid, it is imperative that the exact weight of the sample is obtained.

Elcometer offers a range of cups and laboratory balances for accurate measurements during the development of a coating.

С

Elcometer 2020 & 2041





STANDARDS: ASTM D 1210, AS/NZS 1580.204.1 DIN 53203, EN 21524, FTMS 141 4411.1, ISO 1524, JIS K 5600-2-5, NF T30-046

Technical Specification

Part Number Model Graduation Hegman North Certificate Range Metric Imperial (mils) (mils) (NS) (PCU) (μm) (μm) K0002041M001 Elcometer 2041/1 0 - 15 1 8 - 7 10 - 9 _ _ K0002041M002 K0US2041M002 Elcometer 2041/2 0 - 25 0 - 1 2.5 0.1 8 - 6 10 - 8 K0002041M003 K0US2041M003 Elcometer 2041/3 0 - 50 0 - 2 5 0.2 8 - 6 10 - 8 K0002041M004 K0US2041M004 Elcometer 2041/4 0 - 100 0 - 4 10 0.5 8 - 6 10 - 8 1 K0002020M003 Elcometer 2020/3 0 - 15 _ _ 8 - 7 10 - 9 K0US2020M004 Elcometer 2020/4 0 - 25 0 - 1 2.5 8 - 6 10 - 8 K0002020M004 0.1 K0US2020M001 Elcometer 2020/1 0 - 50 0 - 2 5 K0002020M001 0.2 8 - 4 10 - 5 K0002020M002 K0US2020M002 Elcometer 2020/2 0 - 100 0 - 4 10 0.5 8 - 0 10 - 0 Packed Dimensions 180 x 40 x 12mm (7.1 x 1.6 x 0.5") Packed Weight 1.36kg (3lb) Packing List Elcometer 2020 or Elcometer 2041 Fineness of Grind Gauge, scraper, plastic case and operating instructions

Fineness of Grind Gauges

The Elcometer 2020 & Elcometer 2041 Fineness of Grind Gauges are used to determine the particle size and fineness of grind of many materials including paints,

These two channel gauges, together with the scrapers, are made of hardened stainless steel and have two grooves with a graded slope (dependent on the model chosen). Graduated in microns, mils, NS (Hegman) or PCU (North), the gauges have a tolerance of $\pm 2\mu m$ (0.08mil). The groove width for all models is

pigments, inks, coatings, chocolates and other similar products.

12mm (0.47") with a groove length of 127mm (5.0").

Accessories	
KT002020N001	Replacement Scraper for Elcometer 2020
KT002030N001	Replacement Scraper for Elcometer 2041

• Calibration Certificate available. To order as a separate item, add prefix QC to the Part Number (e.g. QCK0002041M001 is the certificate for model K0002041M001.)


High Precision Grindometer

This precision gauge is used to determine particle size and fineness of grind for many materials including paints, pigments, inks, coatings, chocolates and other similar products.

The gauge and its scraper are made of hardened stainless steel and are graduated in microns on the top to an accuracy of $\pm 1\mu m$ (0.04mil). The groove width is 12mm (0.47") and the groove length is 200mm (7.87").

The high precision Grindometer has a single groove.

Elcometer 2050





STANDARDS: ASTM D 1210, AS/NZS 1580.204.1 DIN 53203, EN 21524, FTMS 141 4411.1, ISO 1524, JIS K 5600-2-5, NF T30-046

Technical Specific	cation						С
Part Number		Model	Ra	nge	Grad	uation	Certificate
Metric	Imperial		(µm)	(mils)	(µm)	(mils)	
K0002050M001	K0US2050M001	Elcometer 2050/1	0 - 25	0 - 1	1	0.05	0
K0002050M002	K0US2050M002	Elcometer 2050/2	0 - 50	0 - 2	2	0.1	0
K0002050M005	K0US2050M005	Elcometer 2050/5	0 - 100	0 - 4	5	0.2	0
K0002050M008	K0US2050M008	Elcometer 2050/8	0 - 250	0 - 10	12.5	0.5	0
Tolerance		±1µm (0.04mil)					
Packed Dimensions		250 x 40 x 15mm (9	0.8 x 1.6 x 0.	6")			
Packed Weight		1.45kg (3.2lb)					
Packing List		Elcometer 2050 Hig instructions	h Precision	Grindometer,	scraper, pla	stic case ar	nd operating
Accessories							
KT002030N001	Replacement Scrap	er for Elcometer 2050					

• Calibration Certificate available. To order as a separate item, add prefix QC to the Part Number (e.g. QCK0002050M001 is the certificate for model K0002050M001.)

Elcometer 2070





STANDARDS: ASTM D 1316

NPIRI Fineness of Grind Gauge

This precision gauge is used to determine particle size and the fineness of grind of particles in printing inks.

The NPIRI gauge and its scraper are made of hardened stainless steel and the gauge has two grooves with a gentle slope.

The groove width is 25mm (0.98") and the groove length is 165mm (6.5"). The NPIRI scale is displayed alongside the microns scale.

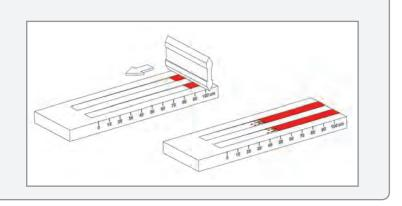
Part Number		Model	Ra	nge	Gradu	uation	Certificate
Metric	Imperial		(µm)	(mils)	(µm)	(mils)	
K0002070M001	K0US2070M001	Elcometer 2070	0 - 25	0 - 1	2.5µm / 1 NPIRI	0.1mil / 1 NPIRI	0
Packed Dimension	าร	220 x 80 x 12mm	(8.6 x 3.	1 x 0.5")			
Packed Weight		2.2kg (4.8lb)					
Packing List		Elcometer 2070 N operating instruct		eness of	f Grind Gauge, scr	aper, plastic case	and

KT002070N001

Replacement Scraper for Elcometer 2070

How to use a Fineness of Grind Gauge

The material is placed on the deepest part of the groove and, using the scraper provided, drawn up the slope - the particle size is indicated where the material stops.



• Calibration Certificate available. To order as a separate item, add prefix QC to the Part Number (e.g. QCK0002070M001 is the certificate for model K0002070M001.)

Elcometer 1800

Density Cup

The Elcometer 1800 is a stainless steel precision cup for determining the specific gravity or density of paints and similar products.

The density cup consists of a cylindrical container and lid with a hole for the exhaust of excess liquid.

Bicometar" 1000 180006100 20" C - 100011 Bicometar" 1800 18000064 30" C - 50011

STANDARDS: ASTM D 891-B, ASTM D1475, DIN 53217-2, FTMS 141 4183, ISO 2811-1, JIS K 5600-2-4, NBN T22-110, NFT 30-020

Technical Specif	îcation		С
Part Number	Description	Volume/ Capacity	Certificate
K0001800M001	Elcometer 1800/1 Density Cup stainless steel	50cc	
K0001800M002	Elcometer 1800/2 Density Cup stainless steel with calibration certificate	50cc	٠
K0001800M005	Elcometer 1800/5 Density Cup stainless steel	100cc	
K0001800M006	Elcometer 1800/6 Density Cup stainless steel with calibration certificate	100cc	•

How to use a Density Cup:

- Weigh the Cup when empty
- Fill with the liquid
- Place lid on the Cup, removing excess coating*
- Weigh the Density Cup when full
- Divide the weight by the cup volume/capacity to determine the Specific Gravity

*Each Cup has an escape hole in the lid to allow excess liquid to escape. Any excess liquid should be removed before weighing.

The formulae for calculating Density and Specific Gravity are:

Density =

Weight Unit Volume Note: 50cc = 50cm³ = Volume 100cc = 100cm³ = Volume

Specific Gravity =

Density of the Material Density of Water at the Same Temperature

• Certificate supplied as standard.

Elcometer 8720



Compact Balance

The Elcometer 8720 KB is a compact, low cost balance which offers extensive weighing functions selectable by the user.

There are two models available in two scale ranges. The Elcometer 8720/1 and Elcometer 8720/2 Balances are very easy to use and are supplied with a protective working cover and an adjusting test weight to allow the user to quickly adjust the calibration.

Technical Speci	fication			С
Part Number			Description	Certificate
UK 240V	EUR 220V	US 110V		
K0UK8720M001	K0008720M001	K0US8720M001	Elcometer 8720/1 Standard Balance	0
K0UK8720M002	K0008720M002	K0US8720M002	Elcometer 8720/2 Standard Balance	0
Range	Elcometer 8720/1:	0 - 1210g (0 - 42.7oz)	Elcometer 8720/2: 0 - 10100g (0 - 356.3oz)	
Reproducibility	Elcometer 8720/1:	0.01g (0.0004oz)	Elcometer 8720/2: 0.1g (0.0004oz)	
Linearity	Elcometer 8720/1:	±0.03g (0.001oz)	Elcometer 8720/2: ±0.3g (0.001oz)	
Dimensions	165 x 230 x 80mm	(6 x 9 x 3.1")		
Weight	1kg (2.2lb)			
Packing List	Elcometer 8720 Kl	Balance, 1 x 200g tes	t weight, power cable and operating instructions	

• Calibration Certificate available. To order as a separate item, add prefix QC to the Part Number (e.g. QCK0UK8720M001 is the certificate for model K0UK8720M001).



Viscosity Cups

Viscosity is perceived as 'thickness' or resistance to pouring, but there is more to viscosity than this. All fluids have an internal friction between molecules, which determines how well fluid flows. Due to this internal friction, energy is required to move the liquid and viscosity is the measure of the resistance to flow.

Measuring Viscosity

Elcometer manufactures and supplies a wide range of viscosity gauges from flow cups to dip cups to rotational viscometers.

Flow Cups: The process of flow through an orifice can often be used as a relative measurement and classification of viscosity.

This measured kinematic viscosity is generally expressed in seconds of flow time which can be converted into Centistokes using a viscosity disc calculator.

Dip Cups: Using the same principle as flow cups, dip cups (Frikmar, Zahn, Shell etc.) can be used to provide a quick viscosity measurement either on-site or on the shop-floor.

Flow Measurement: Simple to use instruments that measure the fluidity and flow of coatings, especially thick or paste-like materials.

Definitions:

Viscosity: A measure of the resistance of a liquid to flow.

Kinematic Viscosity: The absolute viscosity of a fluid divided by the density of the fluid. Also known as the coefficient of kinematic viscosity.

Centipoise: A unit of measurement of which water is the standard at 1cP.

Newtonian fluids: are fluids that continue to flow at a given temperature, such as water and some oils - regardless of the forces acting on it. No matter how fast it is stirred or mixed, Newtonian fluids will always behave in the same manner.

Newtonian fluids are typically measured with flow and dip viscosity cups, see pages 8 - 14.

Non-Newtonian fluids: are fluids which change viscosity when a force is applied, e.g. paints and ketchup, etc. Non-Newtonian fluids are categorised as follows:

Thixotropic - gel-like substances at rest but liquid when agitated, eg: non-drip paints, ketchup and varieties of honey.

Rheopectic - where viscosity increases with duration of stress, eg: lubricants.

Pseudoplastics or shear thinning - where viscosity decreases with increased shear rate, eg: gelatin and clay.

Dilatant or shear thickening - where viscosity increases with increased shear rate, eg: corn starch or concentrated sugar solution.

Non-Newtonian fluids are usually measured using Rotational Viscometers, see pages 18 - 24.

Elcometer 2353 & 2354



STANDARDS: ISO: ASTM D 5125, ISO 2431 BS: AS/NZS 1580.214.2 (cup 4) BS 3900-A6:1971 FORD/ASTM: ASTM D 1200 DIN: DIN 53211 (cup 4) AFNOR: NF T30-014

Technical Specification

Viscosity Flow Cups

Viscosity Flow Cups are very easy to use instruments made of anodized aluminium with a stainless steel orifice, for measuring the consistency of paints, varnishes and similar products. The measured kinematic viscosity is generally expressed in seconds(s) flow time. If the Standards stipulate conversion methods the flow time can be converted into Centistokes (cSt) using the Elcometer ViscCalc[™] Mobile Apps.

Calibration certificates which offer traceability and assurance that each viscosity cup has been individually tested and comply to Standards are also available.

The cups can be supplied separately or with an adjustable stand which includes a precision level and an overflow glass draw plate. It can also be supplied with a flow jacket for temperature control (thermojacket), see page 10 for more information.





С

ISO Viscosity Flov	v Cups	Orifice	Range ¹	
Part Number	Description	Diameter	(cSt)	Certificate
K0002353M001	Elcometer 2353/1 ISO Viscosity Cup 3	3mm	7 - 42	\diamond
K0002353M002	Elcometer 2353/2 ISO Viscosity Cup 4	4mm	34 - 135	\diamond
K0002353M003	Elcometer 2353/3 ISO Viscosity Cup 5	5mm	91 - 326	\diamond
K0002353M004	Elcometer 2353/4 ISO Viscosity Cup 6	6mm	188 - 684	\diamond
K0002353M005	Elcometer 2353/5 ISO Viscosity Cup 8	8mm	-	\diamond
K0002353M001C	Elcometer 2353/1 with calibration certificate	3mm	7 - 42	• (e)
K0002353M002C	Elcometer 2353/2 with calibration certificate	4mm	34 - 135	• (e)
K0002353M003C	Elcometer 2353/3 with calibration certificate	5mm	91 - 326	• (e)
K0002353M004C	Elcometer 2353/4 with calibration certificate	6mm	188 - 684	• (e)
K0002353M005C	Elcometer 2353/5 with calibration certificate	8mm	-	• (d)
BS Viscosity Flow	Cups	Orifice	Range ¹	
Part Number	Description	Diameter	(cSt)	Certificate
K0002354M001	Elcometer 2354/1 BS Viscosity Cup 2	2.38mm	6 - 43	\diamond

K0002354M001	Elcometer 2354/1 BS Viscosity Cup 2	2.38mm	6 - 43	\diamond
K0002354M002	Elcometer 2354/2 BS Viscosity Cup 3	3.17mm	28 - 150	\diamond
K0002354M003	Elcometer 2354/3 BS Viscosity Cup 4	3.97mm	89 - 340	\diamond
K0002354M004	Elcometer 2354/4 BS Viscosity Cup 5	4.76mm	79 - 441	\diamond
K0002354M005	Elcometer 2354/5 BS Viscosity Cup 6	7.14mm	369 - 1302	\diamond
K0002354M001C	Elcometer 2354/1 with calibration certificate	2.38mm	6 - 43	• (d)
K0002354M002C	Elcometer 2354/2 with calibration certificate	3.17mm	28 - 150	• (d)
K0002354M003C	Elcometer 2354/3 with calibration certificate	3.97mm	89 - 340	• (d)
K0002354M004C	Elcometer 2354/4 with calibration certificate	4.76mm	79 - 441	• (d)
K0002354M005C	Elcometer 2354/5 with calibration certificate	7.14mm	369 - 1302	• (d)

(1) For Information Only

(d) Dimensional Certificate

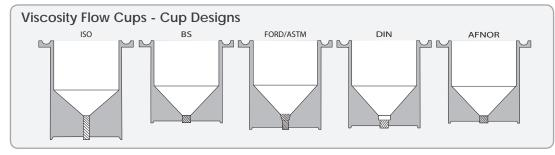
(e) Efflux Time Certificate

• Calibration Certificate supplied as standard. 🔷 Batch Calibration Certificate supplied as standard.

Viscosity Flow Cups

Elcometer 2350, 2351 & 2352

Technical Specif	îcation			С
FORD/ASTM Visc Part Number	osity Cups Description	Orifice Diameter	Range¹ (cSt)	Certificate
K0002351M001	Elcometer 2351/1 FORD/ASTM Viscosity Cup 1	1.90mm	10 - 35	\diamond
K0002351M002	Elcometer 2351/2 FORD/ASTM Viscosity Cup 2	2.53mm	25 - 120	\diamond
K0002351M003	Elcometer 2351/3 FORD/ASTM Viscosity Cup 3	3.40mm	49 - 220	\diamond
K0002351M004	Elcometer 2351/4 FORD/ASTM Viscosity Cup 4	4.12mm	70 - 370	\diamond
K0002351M005	Elcometer 2351/5 FORD/ASTM Viscosity Cup 5	5.20mm	200 - 1200	\diamond
K0002351M001C	Elcometer 2351/1 with calibration certificate	1.90mm	10 - 35	• (e)
K0002351M002C	Elcometer 2351/2 with calibration certificate	2.53mm	25 - 120	• (e)
K0002351M003C	Elcometer 2351/3 with calibration certificate	3.40mm	49 - 220	• (e)
K0002351M004C	Elcometer 2351/4 with calibration certificate	4.12mm	70 - 370	• (e)
K0002351M005C	Elcometer 2351/5 with calibration certificate	5.20mm	200 - 1200	• (e)
DIN Viscosity Cup Part Number	Description	Orifice Diameter	Range ¹ (cSt)	Certificate
K0002350M001	Elcometer 2350/1 DIN Viscosity Cup 2	2mm	-	\diamond
K0002350M002	Elcometer 2350/2 DIN Viscosity Cup 4	4mm	96 - 683	\diamond
K0002350M003	Elcometer 2350/3 DIN Viscosity Cup 6	6mm	-	\diamond
K0002350M004	Elcometer 2350/4 DIN Viscosity Cup 8	8mm	-	\diamond
K0002350M001C	Elcometer 2350/1 with calibration certificate	2mm	-	• (d)
K0002350M002C	Elcometer 2350/2 with calibration certificate	4mm	96 - 683	• (e)
K0002350M003C	Elcometer 2350/3 with calibration certificate	6mm	-	• (d)
K0002350M004C	Elcometer 2350/4 with calibration certificate	8mm	-	• (d)
AFNOR Viscosity Part Number	Cups Description	Orifice Diameter	Range¹ (cSt)	Certificate
K0002352M001	Elcometer 2352/1 AFNOR Viscosity Cup 2.5	2.46mm	5 - 140	\diamond
K0002352M002	Elcometer 2352/2 AFNOR Viscosity Cup 4	4mm	50 - 1100	\diamond
K0002352M003	Elcometer 2352/3 AFNOR Viscosity Cup 6	6mm	510 - 5100	\diamond
K0002352M001C	Elcometer 2352/1 with calibration certificate	2.46mm	5 - 140	• (d)
K0002352M002C	Elcometer 2352/2 with calibration certificate	4mm	50 - 1100	• (d)
K0002352M003C	Elcometer 2352/3 with calibration certificate	6mm	510 - 5100	• (d)



(1) For Information Only

(d) Dimensional Certificate

(e) Efflux Time Certificate

• Calibration Certificate supplied as standard. 🔗 Batch Calibration Certificate supplied as standard.

Elcometer 2350/1/2/3/4 Viscosity Flow Cups

Accessories

	Viscosity Cup Precision Stand with Bubble Level and Glass Draw Plate To ensure the viscosity cup is positioned correctly to carry out the test.
KT002400N201	Viscosity Cup Stand with Bubble Level and Glass Draw Plate To ensure the viscosity cup is positioned correctly to carry out the test.
KT002400P001	Bubble Level for Viscosity Cup To ensure the viscosity cup is parallel to the surface.
KT002400P999	Viscosity Glass Draw Plate To retain test sample until operator is ready to commence test and provides surface for bubble level.
KT002400N002	Double-walled Stand with Thermojacket For heating test samples for viscosity measurement at specific elevated temperatures.
	Elcometer 7300 High Precision Stopwatch Measuring intervals: 1/100 second for 30 minutes and 1 second for 24 hours.
K0007300M201	Time/Calendar display, 12/24 hour mode

Thermometers



To accurately measure flow for viscosity the temperature needs to be $23^{\circ}C \pm 2^{\circ}C$ (73.4°F). Here are a range of thermometers from Elcometer. For more information see pages 158 - 159.

T1164441-	Spirit Thermometer in °C
T1164442-	Spirit Thermometer in °F
G2121A	Elcometer 212 Digital Pocket Thermometer (°C/°F) with Liquid Probe
	For more information see page 158
G2132	Elcometer 213/2 Digital Thermometer (°C/°F)
T9996390-	Elcometer 213/2 Liquid Probe
	For more information see page 159

Viscosity Dip Cups - Frikmar

Thanks to its handle, this cup is very easy to use to perform checks on site or during the manufacturing process. It is ideal for measuring the consistency of paints, varnishes and similar products.

Simply dip the cup into the product to be measured, lift it out and measure how long it takes for the contents to empty through the orifice.

The measured kinematic viscosity is generally expressed in seconds (s) flow time, which can be converted to Centistokes (cSt) if the Standard stipulates a conversion method.

Several ranges are available, according to the Standards being used; from 7 to 1100cSt.

Elcometer 2437 & 2435





С

STANDARDS: DIN: DIN 53211 (cup 4 only) FORD/ASTM: ASTM D 1200 ISO: ASTM D 5125, ISO 2431 **AFNOR:** NF T30-014



compatible with ee page 274

Technical Specification

ISO Viscosity Dip	Cups	Orifice	Range ¹	
Part Number	Description	Diameter	(cSt)	Certificate
K0002437M002	Elcometer 2437/2 ISO Dip Cup 3	3mm	7 - 42	\diamond
K0002437M003	Elcometer 2437/3 ISO Dip Cup 4	4mm	34 - 135	\diamond
K0002437M006	Elcometer 2437/6 ISO Dip Cup 5	5mm	91 - 326	\diamond
K0002437M004	Elcometer 2434/4 ISO Dip Cup 6	6mm	188 - 684	\diamond
K0002437M005	Elcometer 2437/5 ISO Dip Cup 8	8mm	-	\diamond
K0002437M002C	Elcometer 2437/2 with calibration certificate	3mm	7 - 42	• (e)
K0002437M003C	Elcometer 2437/3 with calibration certificate	4mm	34 - 135	• (e)
K0002437M006C	Elcometer 2437/6 with calibration certificate	5mm	91 - 326	• (e)
K0002437M004C	Elcometer 2437/4 with calibration certificate	6mm	188 - 684	• (e)
K0002437M005C	Elcometer 2437/5 with calibration certificate	8mm	-	• (d)
FORD/ASTM Visco	osity Dip Cups	Orifice	Range	
Part Number	Description	Diameter	(cSt) ¹	Certificate
K0002435M001	Elcometer 2435/1 FORD/ASTM Dip Cup 4	4.12mm	70 - 370	\diamond



70 - 370

4.12mm

(1) For Information Only

K0002435M001C

(d) Dimensional Certificate

Elcometer 2435/1 with calibration certificate

(e) Efflux Time Certificate

Calibration Certificate supplied as standard.
 Batch Calibration Certificate supplied as standard.

For a full range of Calibration Oils see page 15.

- www.elcometer.com -

• (e)

Elcometer 2434 & 2436 Viscosity Dip Cups - Frikmar

Technical Specifi	cation			С
DIN Viscosity Dip Part Number	Cups Description	Orifice Diameter	Range ¹ (cSt)	Certificate
K0002434M001	Elcometer 2434/1 DIN Dip Cup 2	2mm	-	\diamond
K0002434M002	Elcometer 2434/2 DIN Dip Cup 4	4mm	96 - 683	\diamond
K0002434M003	Elcometer 2434/3 DIN Dip Cup 6	6mm	-	\diamond
K0002434M004	Elcometer 2434/4 DIN Dip Cup 8	8mm	-	\diamond
K0002434M001C	Elcometer 2434/1 with calibration certificate	2mm	-	• (d)
K0002434M002C	Elcometer 2434/2 with calibration certificate	4mm	96 - 683	• (e)
K0002434M003C	Elcometer 2434/3 with calibration certificate	6mm	-	• (d)
K0002434M004C	Elcometer 2434/4 with calibration certificate	8mm	-	• (e)
AFNOR Viscosity	Dip Cups Description	Orifice Diameter	Range ¹ (cSt)	Certificate
K0002436M001	Elcometer 2436/1 AFNOR Dip Cup 4	3.99mm	50 - 1100	♦
K0002436M001C	Elcometer 2436/1 with calibration certificate	3.99mm	50 - 1100	😑 (d)

Elcometer 2215



Lory Viscosity Cup

The Elcometer 2215 Lory Viscosity Cup is a conventional cylindrical cup with a needle fixed into the bottom for quick measurements on-site or during production.

The cup is first dipped into the product to be measured, which then empties through the escape hole. Unlike other Viscosity cups, the flow time is measured as soon as the point of the needle appears.

Technical Specification						
Part Number	Description	Cup Number	Range (cSt) ¹			
K0002215M001	Elcometer 2215 Lory Viscosity Cup	1	50 - 1100			

(1) For Information Only

(d) Dimensional Certificate

(e) Efflux Time Certificate

Calibration Certificate supplied as standard.
 Batch Calibration Certificate supplied as standard.

Zahn Viscosity Dip Cups

The Elcometer 2210 Zahn Dip Cup is a small U-shaped cup suspended from a looped wire. This method is ideal for measuring the consistency of paints, varnishes and similar products.

Simply dip the cup into the product to be measured, lift it out and measure how long it takes for the contents to empty through the orifice.

There are five cups with five different orifice sizes available, ranging from 5 to 1840cSt.

Elcometer 2210





С

STANDARDS: ASTM D 1084-D, ASTM D 4212



compatible with age 274

Technical Specification

		Orifice	Range ¹	
Part Number	Description	Diameter	(cSt)	Certificate
K0002210M001	Elcometer 2210/1 Zahn Dip Cup 1	1.8mm	5 - 56	\diamond
K0002210M002	Elcometer 2210/2 Zahn Dip Cup 2	2.7mm	21 - 231	\diamond
K0002210M003	Elcometer 2210/3 Zahn Dip Cup 3	3.8mm	146 - 848	\diamond
K0002210M004	Elcometer 2210/4 Zahn Dip Cup 4	4.3mm	222 - 1110	\diamond
K0002210M005	Elcometer 2210/5 Zahn Dip Cup 5	5.3mm	460 - 1840	\diamond
K0002210M001C	Elcometer 2210/1 with calibration certificate	1.8mm	5 - 56	• (e)
K0002210M002C	Elcometer 2210/2 with calibration certificate	2.7mm	21 - 231	• (e)
K0002210M003C	Elcometer 2210/3 with calibration certificate	3.8mm	146 - 848	• (e)
K0002210M004C	Elcometer 2210/4 with calibration certificate	4.3mm	222 - 1110	• (e)
K0002210M005C	Elcometer 2210/5 with calibration certificate	5.3mm	460 - 1840	• (e)

For a full range of Calibration Oils see page 15.



(1) For Information Only

(e) Efflux Time Certificate

Calibration Certificate supplied as standard.
 Batch Calibration Certificate supplied as standard.

Elcometer 2310





STANDARDS: ASTM D 4212

Technical Specification

Shell Viscosity Dip Cups

The Elcometer 2310 Shell Viscosity Dip Cups are stainless steel cups for quick measurements on-site or during production. These cups are often used in the printing or ink industry.

Simply dip the cup into the product to be measured, lift it out and measure how long it takes for the contents to empty through the orifice.

The measured kinematic viscosity is generally expressed in seconds (s) flow time, which can be converted into Centistokes (cSt).

There are six different orifice sizes available, for measurements between 2 and 1300cSt.

Available on the App Store



	C)

Part Number	Description	Orifice Diameter	Range ¹ (cSt)	Certificate
K0002310M001	Elcometer 2310/1 Shell Dip Cup 1	1.8mm	2 - 20	\diamond
K0002310M002	Elcometer 2310/2 Shell Dip Cup 2	2.4mm	10 - 50	\diamond
K0002310M003	Elcometer 2310/3 Shell Dip Cup 3	3.1mm	30 - 120	\diamond
K0002310M004	Elcometer 2310/4 Shell Dip Cup 4	3.8mm	70 - 270	\diamond
K0002310M005	Elcometer 2310/5 Shell Dip Cup 5	4.6mm	125 - 520	\diamond
K0002310M006	Elcometer 2310/6 Shell Dip Cup 6	5.8mm	320 - 1300	\diamond
K0002310M001C	Elcometer 2310/1 with calibration certificate	1.8mm	2 - 20	e (e)
K0002310M002C	Elcometer 2310/2 with calibration certificate	2.4mm	10 - 50	e (e)
K0002310M003C	Elcometer 2310/3 with calibration certificate	3.1mm	30 - 120	e (e)
K0002310M004C	Elcometer 2310/4 with calibration certificate	3.8mm	70 - 270	e (e)
K0002310M005C	Elcometer 2310/5 with calibration certificate	4.6mm	125 - 520	e (e)
K0002310M006C	Elcometer 2310/6 with calibration certificate	5.8mm	320 - 1300	• (e)



For a full range of accessories see page 10

(1) For Information Only

(d) Dimensional Certificate

(e) Efflux Time Certificate

Calibration Certificate supplied as standard.
 Batch Calibration Certificate supplied as standard.

Elcometer Viscosity Cup Standard Calibration Oils

In order to check the viscosity cup's calibration or to certify it for ISO purposes, it is imperative that viscosity cup standard calibration oils are used.

Standard oils have a specific drain time, dependent upon the viscosity cup type (Ford, Shell, Zahn etc.) and the orifice or cup number used.

To check the viscosity cup, use the standard viscosity oils in place of the liquid and measure the drain time.

Specific calibration oils can only be used with specific flow and dip cups. Please use the table below to determine which calibration oil is required with each cup, or contact Elcometer. Viscosity oils are supplied in ½ litre (1 pint) bottles.

Elcometer 2410



С

Technical Specification

Part Number	Сир Туре	Cup No.	Suitable For	Kinematic Viscosity at 25°C (77°F) †	Orifice Diameter	Certificate
K0002410M021	Zahn Dip Cup	1	Elcometer 2210/1	34cSt	2mm	•
K0002410M022	Zahn Dip Cup	2	Elcometer 2210/2	120cSt	2.7mm	•
K0002410M023	Zahn Dip Cup	3	Elcometer 2210/3	230cSt	3.8mm	•
K0002410M024	Zahn Dip Cup	3	Elcometer 2210/3	460cSt	3.8mm	•
K0002410M025	Zahn Dip Cup	4	Elcometer 2210/4	850cSt	4.3mm	•
K0002410M026	Zahn Dip Cup	5	Elcometer 2210/5	1600cSt	5.3mm	•
K0002410M021	Shell Dip Cup	2	Elcometer 2310/2	34cSt	2.4mm	•
K0002410M022	Shell Dip Cup	4	Elcometer 2310/4	120cSt	3.8mm	•
K0002410M023	Shell Dip Cup	5	Elcometer 2310/5	230cSt	4.6mm	•
K0002410M024	Shell Dip Cup	6	Elcometer 2310/6	460cSt	5.8mm	•
K0002410M022	DIN Flow Cup	4	Elcometer 2350/2	120cSt	4mm	•
K0002410M023	DIN Flow Cup	4	Elcometer 2350/2	230cSt	4mm	•
K0002410M024	DIN Flow Cup	4	Elcometer 2350/2	460cSt	4mm	•
K0002410M021	ASTM/FORD Flow Cup	2	Elcometer 2531/2	34cSt	2.53mm	•
K0002410M022	ASTM/FORD Flow Cup	3	Elcometer 2531/3	120cSt	3.40mm	•
K0002410M023	ASTM/FORD Flow Cup	4	Elcometer 2351/4	230cSt	4.12mm	•
K0002410M021	ISO Flow Cup	3	Elcometer 2353/1	34cSt	3mm	•
K0002410M022	ISO Flow Cup	4	Elcometer 2353/2	120cSt	3.95mm	•
K0002410M023	ISO Flow Cup	6	Elcometer 2353/4	230cSt	6mm	•
K0002410M024	ISO Flow Cup	6	Elcometer 2353/4	460cSt	6mm	•
K0002410M022	DIN Frikmar Dip Cup	4	Elcometer 2434/2	120cSt	4mm	•
K0002410M023	DIN Frikmar Dip Cup	4	Elcometer 2434/2	230cSt	4mm	•
K0002410M024	DIN Frikmar Dip Cup	4	Elcometer 2434/2	460cSt	4mm	•
K0002410M021	ISO Frikmar Dip Cup	3	Elcometer 2437/2	34cSt	3mm	•
K0002410M022	ISO Frikmar Dip Cup	4	Elcometer 2437/3	120cSt	4mm	•
K0002410M023	ISO Frikmar Dip Cup	6	Elcometer 2437/4	230cSt	6mm	•
K0002410M024	ISO Frikmar Dip Cup	6	Elcometer 2437/4	460cSt	6mm	•

† Nominal Value

• Calibration certificate supplied as standard.

Viscosity Cup Conversion

The table below lists the major flow cup types together with a conversion chart of Efflux Time (in seconds) to Viscosity in Centistokes (cSt). It has been constructed from the various International Standard Calculators.

Each cup design is unique, care must be taken when comparing viscosity values between different cup types. These values are the absolute values and do not include the allowed tolerances, as these differ considerably between each of the Standards.

Viscosity	Cup	Туре
-----------	-----	------

Time	DIN		BS					ISO FORD / ASTM						ZAHN					SHELL						
(seconds)	4	2	3	4	5	6	3	4	5	6	1	2	3	4	1	2	3	4	5	1	2	3	4	5	6
15	38	6.4		19	40	234			35	66	1		19	40		4	88	148	322			20	48	91	235
16	45	6.8	3	24	48	262			39	75			22	44		7	99	163	345			21	52	98	251
17	51	7.3	5	28	56	290			43	84			24	48		11	111	178	368			23	55	104	267
18	57	7.7	7	32	64	317			47	93			26	52		14	123	192	391	1.1	7.5	24	59	111	284
19	63	8.1	9	35	72	343			51	101		1	29	56		18	135	207	414	1.4	8.1	26	62	117	300
20	69	8.6	11	39	79	369			55	110		3	31	60		21	146	222	437	1.6	8.6	27	66	124	316
21	74	9.0	13	43	86	395			58	118		4	33	64		25	158	237	460	1.8	9.2	29	69	130	332
22	80	9.4	15	47	93	420			62	126		6	36	67		28	170	252	483	2.0	9.8	30	72	137	348
23	85	9.8	17	50	100	445	1		66	134		7	38	71		32	181	266	506	2.3	10.4	32	76	143	365
24	91	10.3	18	54	107	470	2		70	142		9	40	75		35	193	281	529	2.5	10.9	33	79	150	381
25	96	10.7	20	57	114	494	3		73	150		10	43	79		39	205	296	552	2.7	11.5	35	83	156	397
26	101	11.1	22	60	120	519	4		77	157		12	45	83		42	216	311	575	2.9	12.1	36	86	163	413
27	107	11.5	23	64	127	543	4.5		80	165		13	47	87		46	228	326	598	3.2	12.7	38	90	169	429
28	112	12.0	25	67	133	567	5		84	173		14	49	91		49	240	340	621	3.4	13.2	39	93	176	446
29	117	12.4	26	70	140	591	6	24.5	88	180		16	52	94	4	53	252	355	644	3.6	13.8	41	97	182	462
30	122	12.8	28	73	146	614	6.6	34.5	91	188		17 19	54	98	1	56	263	370	667	3.8	14.4	42	100	189	478
31 32	127 132	13.3	30	77 80	153	638 662	7.3	36.0	95 98	196 203		20	56 59	102 106	2	60	275	385	690 713	4.1	15.0	44	104	195 202	494
33	132	13.7 14.1	31 33	83	159	685	7.9	37.5 38.0	102	203		20		110	4	63	287 298	400	736	4.3 4.5	15.6 16.1	45 47	107 110	202	527
34	142	14.1	34	86	165 171	709	8.6 9.2	41.0	102	210		23	61 63	114	6	67 70	310	414 429	759	4.7	16.7	48	114	200	543
34	142	14.5	35	89	177	732	9.8	42.0	105	225		23	66	117	7	74	322	429	782	5.0	17.3	50	117	213	559
36	152	15.4	37	92	184	755	10.4	44.0	112	233		26	68	121	8	77	333	459	805	5.2	17.9	51	121	228	575
37	157	15.8	38	96	190	778	11.0	45.2	115	240		27	70	125	9	81	345	474	828	5.4	18.4	53	124	234	591
38	162	16.3	40	99	196	801	11.6	47.0	119	247	1	29	73	129	10	84	357	488	851	5.6	19.0	54	128	241	608
39	167	16.7	41	102	202	825	12.1	48.0	122	254	2	30	75	133	11	88	369	503	874	5.9	19.6	56	131	247	624
40	172	17.1	43	105	208	848	12.7	50.0	126	262	2	32	77	137	12	91	380	518	897	6.1	20.2	57	135	254	640
41	176	17.5	44	108	214	871	13.3	51.2	129	269	3	33	80	141	13	95	392	533	920	6.3	20.7	59	138	260	656
42	181	18.0	45	111	220	893	13.8	53.0	133	276	4	35	82	144	14	98	404	548	943	6.6	21.3	60	141	267	672
43	186	18.4	47	114	226	916	14.4	54.0	136	283	4	36	84	148	15	102	415	562	966	6.8	21.9	62	145	273	689
44	191	18.8	48	117	232	939	14.9	56.0	139	291	5	37	86	152	17	105	427	577	989	7.0	22.5	63	148	280	705
45	196	19.2	50	120	238	962	15.5	57.0	143	298	5	39	89	156	18	109	439	592	1012	7.2	23.0	65	152	286	721
46	200	19.7	51	123	244	985	16.0	59.0	146	305	6	40	91	160	19	112	450	607	1035	7.5	23.6	66	155	293	737
47	205	20.1	52	126	250	1008	16.6	60.0	149	312	6	42	93	164	20	116	462	622	1058	7.7	24.2	68	159	299	753
48	210	20.5	54	129	255	1030	17.1	62.0	153	319	7	43	96	168	21	119	474	636	1081	7.9	24.8	69	162	306	770
49	215	21.0	55	132	261	1053	17.6	63.5	156	326	7	45	98	171	22	123	486	651	1104	8.1	25.3	71	166	312	786
50	219	21.4	56	135	267	1076	18.2	64.5	160	334	8	46	100	175	23	126	497	666	1127	8.4	25.9	72	169	319	802
51	224	21.8	58	138	273	1099	18.7	66.0	163	341	8	48	103	179	24	130	509	681	1150	8.6	26.5	74	173	325	818
52	229	22.2	59	141	279	1121	19.2	67.5	166	348	8	49	105	183	25	133	521	696	1173	8.8	27.1	76	176	332	834
53	234	22.7	60	144	285	1144	19.7	69.0	170	355	9	50	107	187	26	137	532	710	1196	9.0	27.6	77	179	338	851
54	238	23.1	62	147	291	1166	20.2	70.0	173	362	9	52	110	191	28	140	544	725	1219		28.2	79	183	345	867
55	243	23.5	63	150	297	1189	20.7	71.5	176	369	10	53	112	194	29	144	556	740	1242		28.8	80	186	351	883
56	248	24.0	64	153	302	1212	21.2	73.0	180	376	10	55	114	198	30	147	567	755	1265		29.4	82	190	358	899
57	253	24.4	66	156	308	1234	21.7	75.0	183	383	11	56	116	202	31	151	579	770	1288	9.9	30.0	83	193	364	915
58	257	24.8	67	159	314	1257	22.2	76.0	186	390	11	58	119	206	32	154	591	784	1311			85	197	371	932
59	262	25.2	68	162	320	1279	22.7	77.0	190	397	12	59	121	210	33	158	603	799	1334	10.4		86	200	377	948
60	267	25.7	70	165	326	1302	23.2	79.0	193	405	12	60	123	214	34	161	614	814	1357	10.6		88	204	384	964
65	290	27.8	76	179	354	1414	26	86.0	210	440	15	68	135	233	40	179	673	888	1472			95	221	416	104
70 75	313 337	29.9	83	194	383	1526	28	93.0	226	475	17	75	147	252	45	196	731	962	1587	12.9		103	238	449	112
		32.1	89	208	412	1638	31	100	243	510	20	82	158	271	51	214	790 848	1036	1702	14.0		110	255	481	120
80 85	360 383	34.2 36.4	96	223 237	441 469	1750 1861	33 35	108 115	260 276	545 580	22 25	89 96	170 181	291 310	56 61.6	231 249	848 907	1110 1184	1817		43.2	118 125	273	514 546	128 136
90	406	38.5	102 108	252	409	1973	38	122	293	615	25	104	193	329	67	249	965	1258		1	40.1	125	290 307	579	145
100	406	42.8	108	252	498 554	2195	42	122	326	615	32	104	216	329	78	301	1082	1258	2047		49.0 54.7	133	307	644	145
110	492	47.0	121	309	611	2418	42	133	359	754	37	132	239	406	89	336	1199	1554	2507		60.5	163	376	709	177
120	499 545	51.3	146	338	668	2640	51		392	823	42	147	262	406	100	371	1316	1702	2737		66.2	178	411	709	193
120	545 591	55.6	159	366	724	2862	56		425	893	42	161	285	445	111	406	1433	1850	2967	-	72.0	193	411	839	209
140	637	59.9	171	395	781	3084	61		458	962	51	176	308	522	122	400	14550	1998	3197		77.8	208	440	904	209
140	682	64.2	184	424	837	3305	65		490	1031	56	190	331	560	133	441	1667	2146			83.5	208	514	969	242

All measurements are in Centistokes (cSt). Centipoise (cP) = cSt x product density



see page 274

Rotational Viscosity

Rotational viscometers are used to determine the viscosity of non-Newtonian fluids which do not depend solely on temperature and pressure.

IP

ENTER

Rotational Viscometers

Rotational viscometers consist of two parts - the head unit with a motor and a spindle that is driven by the motor. The viscosity is determined by measuring the resistance of the spindle as it rotates in the sample.

START

Rotational viscometers gather data on a material's viscosity behaviour under different conditions and are used to measure the viscosity of non-Newtonian fluids which change viscosity when a force is applied.

Rotational viscometers are therefore ideal for determining the viscosity of liquids which do not depend solely on temperature and pressure.

The viscosity of non-Newtonian fluids is dependent upon temperature, shear rate and time. There are several different categories of non-Newtonian fluids and depending on how viscosity changes with time, the flow behaviour is characterised as: *Thixotropic* - time thinning, i.e. viscosity decreases with time. *Thixotropics* - are gel-like substances at rest but liquid when agitated, eg: non-drip paints, ketchup and varieties of honey.

Rheopectic - time thickening, i.e. where viscosity increases with duration of stress, eg: some lubricants. Rheopectic liquids are very rare. Some liquids show time thinning behaviour due to breakdown of the structure. This phenomenon is sometimes known as Rheomaiaxis.

Depending on how viscosity changes with shear rate, the flow behaviour is characterised as:

Pseudoplastics or shear thinning - where viscosity decreases with increased shear rate, eg: blood, gelatin and clay.

Dilatant or shear thickening - the viscosity increases with increased shear rate, eg: corn starch or concentrated sugar solution.

Plastic - exhibits a so-called yield value, i.e. a certain shear stress must be applied before a flow occurs.

Newtonian fluids, (such as water, paints, etc.), which continue to flow at a given temperature regardless of the forces acting on it are typically measured using viscosity flow and dip cups, see pages 8 to 14.

Elcometer 2250 Krebs Viscometer

Featuring a unique automatic test mode, the Elcometer 2250 Krebs Viscometer measures the viscosity of paints, varnishes, adhesives, pastes and liquid inks at the touch of a button.

Designed for use in accordance with National and International Standards - the Elcometer 2250 is ideal for both process control and quality assurance.

> Fully automated Krebs test - simply set up and press 'Start'

Choice of measurement: Krebs Units (KU), Grams (g), or Centipoise (cP)

Designed for use with either a 600ml beaker, 1 pint or $\frac{1}{2}$ pint cans

Standard Krebs spindle with fixed spindle speed of 200rpm

Can be used with non-standard containers and sample volumes

User adjustable "Sample Waiting Time" and "Measuring Time"

Date and time stamp for each reading

Optional thermal printer for a permanent record of results



Krebs Viscometer

0

0

R9

KV

Elcometer 2250

The Elcometer 2250 offers users both an automatic or manual Krebs viscosity test. The unit has a fixed spindle speed of 200rpm and displays the viscosity value on screen in Krebs Units (KU), Grams (g) or Centipoise (cP).

The Elcometer 2250 has two operating modes; 'Automatic' and 'Manual'.

Automatic Mode:

Automatic test - ensuring reliability and consistency of results - ideal for repeatable and reproducible testing.

Once the sample beaker is positioned on the support, and the 'Start' button is pressed, the drive head automatically moves down until the spindle reaches the correct position within the sample.

After a pause to let the sample settle, the Elcometer 2250 begins the test and displays the viscosity value. Once the test has been completed, the head automatically returns to the start position allowing the sample to be removed.

Manual Mode:

The Elcometer 2250 can also be used manually - ideal for measuring non-standard sample sizes.

STANDARDS: AS/NZS 1580.214.1, ASTM D 562, ASTM D 856, ASTM D 1084-C, ASTM D 1131

С

Elcometer 2250 Kre

Krebs Viscometer

Technical Specification			С
Part Number	Description		Certificate
K2250M001	Elcometer 2250 Krebs Viso	cometer	•
Measurement Units	Krebs Units (KU)	Grams (g)	Centipoise (cP)
Range	40 KU to 141 KU	32g to 1099g	27 cP to 5274 cP
Resolution	0.1 KU	1g	5 cP
Measurement Accuracy	±1% of full scale		
Repeatability	±0.5%		
Speed (Accuracy)	200rpm (±1rpm)		
Operating Temperature	10°C to 40°C (50°F to 104	°F)	
Maximum Altitude	2000m (6500ft) above sea	level	
Dimensions	500 x 325 x 190mm (19.7 x	x 12.8 x 7.5")	
Weight	8.5kg (18.7lb)		
Packing List	600ml glass beaker or 1 (USA) can, sample contai	cometer, krebs spindle, large pint (USA) can, small sample iner support locating plug, gla nains lead (UK, EUR and US	e container support for ½ pint ass beaker 600ml (20.3fl.oz.),

Accessories Description Part Number KT00225021791 Special Krebs Spindle Special Paste Spindle KT00225022906 Sample Container Support for 600ml (20.3 fl.oz.) Glass Beaker or 1 pint (USA) Can KT00225021794 KT00225021795 Sample Container Support for 1/2 pint (USA) Can Sample Container Support Locating Plug KT00225021793 KT00225021796 Glass Beaker: 600ml (20.3 fl.oz.) KTUK999920179 Thermal Printer, UK 240V KT00999920178 Thermal Printer, EUR 220V KTUS999920180 Thermal Printer, US 110V

Krebs Viscosity Standard Calibration Oils

Part Number	Description	Krebs Units (KU)	Centipoise (cP)	Certificate
KT002250N001	Krebs Calibration Oil: S200	64	400	•
KT002250N002	Krebs Calibration Oil: N350	79	750	•
KT002250N003	Krebs Calibration Oil: N400	84	940	•
KT002250N004	Krebs Calibration Oil: S600	95	1400	٠
KT002250N005	Krebs Calibration Oil: N1000	115	2600	•
Packing List	Supplied in 500ml (1 pint) bottles of the stated viscosity values	complete with calibration ce	ertificate and accurate	to ±1% of

• Calibration Certificate supplied as standard.

Rotational Viscosity

Digital Rotational Viscometers

Available in four versions with a choice of low to medium or medium to high viscosity ranges, either manually or PC controlled, the Elcometer 2300 range of rotational viscometers can be used to measure the viscosity of liquids in accordance with ISO 2555 and a number of ASTM standards.

Elcometer 2300

STANDARDS: AS/NZS 1580.214.5, ASTM D 1084-B, ASTM D 2196, BS 3900-A7-2, ISO 2555, ISO 2884-2



Elcometer 2300 Digital Rotational Viscometers

Technical Specification				С	
Model Elcometer 2300	RV1-L	RV2-L	RV1-R	RV2-R	
Part Number	K2300M101	K2300M201	K2300M102	K2300M202	
Measuring Range (mPas)	3 - 2,000,000	3 - 2,000,000	20 - 13,000,000	20 - 13,000,000	
Spindles Supplied	L1 to L4	L1 to L4	R2 to R7	R2 to R7	
Backlit LCD					
Readings in cP and mPas					
Low to Medium Viscosity					
Medium to High Viscosity					
Sample Temperature Measurement					
Manually Controlled					
PC Controlled					
Certificate	•	•	•	•	
Measurement Accuracy	±1% of full scale				
Repeatability	±0.2%				
Maximum Altitude above Sea Level	2000m (6562ft)				
Speeds (rpm)	0.3, 0.5, 0.6, 1, 1	.5, 2, 2.5, 3, 4, 5,	6, 10, 12, 20, 30, 5	50, 60, 100, 200	
Accuracy (Speed)	<0.5% of the abs	solute value			
Sample Temperature Measurement Range [†]	-15°C to +180°C	-15°C to +180°C (5°F to 356°F)			
Sample Temperature Measurement Resolution [†]	0.1°C (0.18°F)	0.1°C (0.18°F)			
Sample Temperature Measurement Accuracy [†]	±0.1°C (±0.18°F)				
Ingress Protection	Level 2				
Dimensions (of carry case)	495 x 420 x 200mm (19.5 x 16.5 x 8")				
Weight (including carry case)	9kg (20lb)				
Packing List	Elcometer 2300 Digital Rotational Viscometer, spindle set, 3 x mains lead (UK, EUR and US), hexagonal wrench, RS232 connection cable, ViscosityMaster™ Software [‡] , calibration certificate and operating instructions				

† Temperature measurement using PT100 Thermometer

‡ RV1 Models: For data transfer from Viscometer to PC only; RV2 Models: For bi-lateral data transfer between Viscometer and PC

Digital Rotational Viscometers

Accessories

Spindles

Each Elcometer 2300 is supplied with a set of stainless steel spindles as standard, suitable for both Newtonian & non-Newtonian fluids.

Elcometer 2300 RV-L is supplied with spindles L1-L4 for low to medium viscosity testing.

Elcometer 2300 RV-R is supplied with spindles R2-R7 for medium to high viscosity testing.

A large R1 spindle (highlighted) can be supplied upon request.

Elcometer 2300



Part Number	Description
KT00230019698	Spindle Set: Type L1 to L4 for Low to Medium Viscosity Testing
KT00230019699	Spindle Set: Type R2 to R7 for Medium to High Viscosity Testing
KT00230019700	R1 Spindle

Small Sample Adaptor

The small sample adaptor consists of a cylindrical sample chamber which can be used in conjunction with spindles TL & TR to accurately obtain viscosity measurements, shear rate and shear stress of sample volumes between 8 - 13ml (0.27 - 0.44fl.oz).

The TL spindles are for low to medium viscosity samples and TR spindles are for use with medium to high viscosity samples.



Part Number	Description
KT00230019702	Adaptor Kit for Small Volume Samples [‡]
KT00230019784	Adaptor Kit for Small Volume Samples & Integrated Temperature Sensor [‡]
KT00230019703	Small Volume Spindle Set: Type TL5 to TL7 for Low to Medium Viscosity Testing
KT00230019704	Small Volume Spindle Set: Type TR8 to TR11 for Medium to High Viscosity Testing

‡ Small volume spindle set required

Low Viscosity Adaptor

The low viscosity adaptor consists of a cylindrical sample chamber and is supplied complete with spindle. Used to accurately obtain viscosity measurements, shear rate and shear stress of low viscosity materials from 1cP (mPa), the stainless steel chamber can hold a sample volume from 16 - 18ml (0.54 - 0.61fl.oz) and keep it at a constant specified temperature of between 0°C and 100°C (32°F and 212°F).



Part Number	Description
KT00230019710	Low Viscosity Adaptor Kit with Spindle

Elcometer 2300

Digital Rotational Viscometers

Accessories



High Temperature Adaptor

Ideal for use with materials such as hot resins, bitumens and oils, the high temperature adaptor allows precise measurement of viscosity at high temperatures. It can accurately obtain viscosity measurements, shear rate and shear stress from 1cP (mPa) up to temperatures of 200°C (392°F).

The stainless steel chamber can hold a sample volume from 16 - 18ml (0.54 - 0.61fl. oz). Each adaptor is supplied complete with a spindle.

Part Number	Description
KT00230019711	High Temperature Adaptor Kit with Spindle



Helical Movement Adaptor

Some materials, such as creams, pastes and gels, do not flow easily, so standard spindles and testing methods cannot be used as they create a 'hole' in the material, generating invalid results. The helical movement adaptor moves smoothly up and down, automatically staying within pre-programmed limits, allowing the needle style spindle to cut into the material without making a 'hole' and making the measurement of viscosity possible.

The kit is supplied with the motor and 6 T-shaped spindles: PA, PB, PC, PD, PE, PF.

Part Number	Description
KT00230019705	Helical Movement Adaptor Kit with Spindle Set, UK 240V
KT00230019706	Helical Movement Adaptor Kit with Spindle Set, EUR 220V
KT00230019707	Helical Movement Adaptor Kit with Spindle Set, US 110V



Standard Calibration Oils

Silicone standard oils are used to check viscosity measurements. The values are given for 6 different temperatures between 20°C and 27°C (68°F and 80°F).

These oils are specifically manufactured for use with Elcometer 2300 Rotational Viscometers and values quoted are nominal at $25^{\circ}C$ (77°F).

Part Number

60ml (2fl.oz)	500ml (1 pint)	Description	Centipoise (cP)	Certificate
KT009999N001	KT009999N101	RV Standard Calibration Oil	300	•
KT009999N002	KT009999N102	RV Standard Calibration Oil	700	٠
KT009999N003	KT009999N103	RV Standard Calibration Oil	1000	٠
KT009999N004	KT009999N104	RV Standard Calibration Oil	25000	٠
KT009999N005	KT009999N105	RV Standard Calibration Oil	40000	٠

Rotational Viscosity

Elcometer ViscosityMaster[™] Software

ViscosityMaster[™] is the powerful, yet easy to use software supplied with all Elcometer 2300 Rotational Viscometers. Specifically designed to maximise the versatility and usability of the viscometer, data can be stored along with associated photographs, test notes and all related test information.

ViscosityMaster[™] makes it easy to collate and use the data recorded. Whether the data is required for analysis or to create professional reports for distribution to customers or colleagues, ViscosityMaster[™] can deliver. With inbuilt report templates and easy access to all data, images and other associated files, ViscosityMaster[™] makes managing data quick and easy.

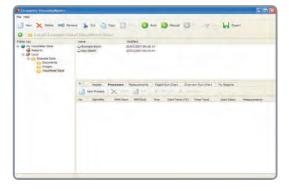
ViscosityMaster[™] software has been designed to be familiar and intuitive to any PC user. It is simple to batch all associated files and folders, create new batches or reports, programme and control the Elcometer 2300 using the wizards.

An example batch is pre-loaded into the software helping the user to discover all the features available.

The Process Wizard will ask the user to define process variables such as Identifier, Start RPM, End RPM, Time etc. On input of the information required, select 'Finish' and the new process will appear in the 'Processes' tab window.

Custom reports are produced using the Report Wizard. Aside from the measurements and charts, the user can include photographs, images, Word documents etc. When complete, this can be saved and exported as a PDF or a JPEG image and e-mailed as an attachment to where ever it is required.

ViscosityMaster[™]





 Econeter Tricostylesory 		
Fia HeD		
1 ray 🗙 pears and to	mane 💃 Cut 📩 Co	n () - () - () - () - () the H test
O Const (Longate 1)		
	Aane	Monited
Peter Lot Ministorian Das Stapors District for Con- Staper District for Con- Naget District for Con-	Chern Sach Chern (31, 503	2013201163344 2013201765361
		ones Meanment Faget für Chart Overview Run Chart (M. Noors) 2 Demi Page Men. S Shirt & 10 Chart (M. Noors) 2 Demi Page Men.
	· · ·	Annual Annual Annual
	.	
		Latter Communities

Elcometer 2280



Matthis Fluidometer

The Elcometer 2280 is a simple and easy-to-use instrument to measure the fluidity of a coating.

The coating to be measured is poured into the semi-spherical cavity of the instrument, which is in the horizontal position. The instrument is then lifted vertically allowing the liquid in the groove to flow under gravity, this is graduated in mm.

The distance flowed after approximately 10 seconds \pm 0.5 seconds, measured with the sand timer provided, indicates the fluidity of the coating.

Technical Specification			
Part Number	Description		
K0002280M001	Elcometer 2280 Matthis Fluidometer		

Elcometer 2290



Daniel Flow Gauge

This simple instrument is used to assess the ability of thick or paste-like materials such as paints or printing inks to flow.

The product is poured into the semi-cylindrical reservoir. When the instrument is lifted vertically, the product runs on a graduated plate, which is fixed perpendicular to the reservoir.

The distance covered in a pre-determined time is the measure of the fluidity.

Technical Specification			
Part Number	Description		
K0002290M001	Elcometer 2290 Daniel Flow Gauge		

Flash Point

When developing any solvent based liquid including paint, coating or ink it is imperative that the flash point is determined and declared in order to meet the stringent transport regulations laid down by governments around the world.

Flash Point is defined as "the lowest temperature of a liquid at which its vapours will form a combustible mixture with air". It is a convenient and reliable classification of the "flammability" of many substances.

Measuring Flash Point

Most industries need to test the Flash Point of raw materials, products or waste to ensure:

Product quality - as a measure of consistency and performance comparison

Compliance testing - to test safety classification for handling, storage, transport and waste

In-service analysis - tests on in-use oils and other substances for contamination/adulteration

General safety - to evaluate hazard potential

Specifications - to check conformance

Elcometer offer a range of Flash Point testing equipment, including:

Open Cup tests - simulate an un-contained condition, for example a spillage.

Closed Cup - *tests* simulate an enclosed environment, for example storage in a tank or sealed container.

Testing flammable & combustible substances for Flash Point - The "flammability" of a material determines its safety classification and the regulations under which it must be handled, stored and transported. As not all mixtures containing solvents are highly flammable, an accurate and rapid Flash Point check is vital in reporting a material's "flammability" classification and may assist to save costs and reduce giveaway.

Flash point tests using the "rapid equilibrium" method -Traditional Equilibrium Flash Point tests such as ISO1516 and ISO1523 use any cup in a water bath to ensure that the liquid and vapour of the sample are in temperature equilibrium by adopting a complex procedure and a very slow heating rate.

Elcometer Setaflash utilises a 2ml (0.067 fl oz) or 4ml (0.135 fl oz) sample which achieves rapid equilibrium and gives a reliable Flash Point result in just one or two minutes.

Elcometer 6910/1





STANDARDS:

ASTM D 1655, ASTM D 3278, ASTM D 3828, ASTM D 3934, ASTM E 502, BS 3900-A13, BS 3900-A11, BS 3900-A14, BS 6664-3, BS 6664-4, EN 456, ISO 3679, ISO 3680

Setaflash 'Series 3' Closed Cup Tester

A wide range of features ensures ease of operation and requires minimum operator skill. Test parameters are set via the keypad and a digital display provides temperature, sample size, test time and flash detection status. Default 'Auto' values are available for standard test conditions.

The Elcometer 6910 Closed Cup Tester can test from ambient to 300°C (572°F). Temperature is factory calibrated but facilities for user verification and calibration are incorporated.

Flash Point is automatically detected using a thermally activated detector, reducing the risk of operator error and minimising the potential danger of inhaling fumes during a test. A rechargeable gas tank with On/Off switch and fine adjustment are integral to the unit. Supplied with a 2ml (0.067fl oz) syringe and ignitor.

To test below the ambient temperature, an optional cooling module, suitable for temperatures as low as 0° C (32°F), should be ordered.

	ation			С	
Part Number			Description	Certificate	
JK 240V E	EUR 220V	US 110V			
KOUK6910M010	K0006910M010	K0US6910M010	Elcometer 6910/1 Setaflash 'Series 3' Closed Cup Tester	0	
Sample Size and 2	2ml (0.067fl oz) for	Flash Points, from am	bient up to 100°C (212°F)		
Temperature Range	4ml (0.135fl oz) for Flash Points between 100°C to 300°C (212°F to 572°F)				
Test Times E	Between 1 and 30 minutes (user definable)				
Default Values	1 minute for Flash Points, from ambient up to 100°C (212°F)				
	2 minutes for Flash Points between 100°C to 300°C (212°F to 572°F)				
Cup Material	Aluminium				
Dimensions 2	256 x 280 x 256mm (10.1 x 11.0 x 10.1")				
Veight 4	4kg (8.8lb)				
i	Elcometer 6910 Setaflash 'Series 3' closed cup tester, 2ml (0.067fl oz) syringe, gas canister and ignitor, silicone rubber tubing for gas canister to gas jet connection, silicone sample well 'O' ring seal for cup/lid (red coloured), viton sample well 'O' ring seal for cup/lid (black coloured), mains power cable, automatic flash detector probe, 'Series 3' manuals (on CD) and operating instructions				

KT006910N001

Cooling Module Option for 0°C (32°F) Ambient Temperature

• Calibration Certificate available. To order as a separate item, add prefix QC to the Part Number (e.g. QCK0006910M010 is the certificate for model K0006910M010).

Setaflash 'Series 3' Open Cup Tester

The Elcometer 6910/2 Setaflash 'Series 3' Open Cup Tester offers the fastest and most accurate Flash Point instrument at a cost effective price.

Certain substances, classified as "flammable" by Closed Cup Flash Point Testing, may be reclassified as "non-flamable" by combustibility testing. This has significant potential cost reduction implications for the packaging, storage and shipping of many materials.

The Elcometer 6910 Setaflash features an open cup for flash/no-flash finite determinations or sustained combustion tests, audible and on-screen prompts and easy calibration. Flash Point tests can be conducted in less than two minutes with a temperature range from ambient to $300^{\circ}C$ (572°F)

A manually operated flame sweeping arm is fitted to the cup and gas is supplied from the integral tank via the control valve. The flash or sustained combustion characteristics of the sample are observed visually by passing the test flame over the sample.

Elcometer 6910/2





STANDARDS: ASTM D 4206, BS 3900-A11, ISO 9038

Technical Specifi	cation			С		
Part Number			Description	Certificate		
UK 240V	EUR 220V	US 110V				
K0UK6910M011	K0006910M011	K0US6910M011	Elcometer 6910/2 Setaflash 'Series 3' Open Cup Tester	0		
Sample Size and	````	r Flash Points, from a	mbient up to 100°C (212°F)			
Temperature Range	4ml (0.135fl oz) fo	r Flash Points betwee	en 100°C to 300°C (212°F to 572°F)			
Test Times	1 to 99 minutes					
Default Values	1 minute for Flash	1 minute for Flash Points up to 100°C (212°F)				
	2 minutes for Flas	2 minutes for Flash Points between 100°C to 300°C (212°F to 572°F)				
Cup Material	Aluminium	Aluminium				
Dimensions	256 x 280 x 256m	256 x 280 x 256mm (10.1 x 11 x 10.1")				
Weight	4kg (8.8lb)					
Packing List	Elcometer 6910 Setaflash 'Series 3' open cup tester, 2ml (0.067fl oz) syringe, gas canister and ignitor, silicone rubber tubing for gas canister to gas jet connection, silicone sample well 'O' ring seal for cup/lid (red coloured), viton sample well 'O' ring seal for cup/lid (black coloured), mains power cable, automatic flash detector probe, 'Series 3' manuals (on CD) and operating instructions					
Accessories						
KT006910N001	Cooling Module Opti	on for 0°C (32°F) Amb	pient Temperature			

• Calibration Certificate available. To order as a separate item, add prefix QC to the Part Number (e.g. QCK0006910M011 is the certificate for model K0006910M011).

Elcometer 6910/3





STANDARDS:

ASTM D 1655, ASTM D 3278, ASTM D 3828, ASTM D 3934, ASTM E 502, BS 3900-A11, BS3900-A13, BS 3900-A14, BS 6664-3, BS 6664-4, EN 456, ISO 3679, ISO 3680

Setaflash 'Series 3' Active-Cool Closed Cup Tester

The Setaflash 'Series 3' Active-Cool Tester offers the same features as the Elcometer 6910/1 Setaflash but is fitted with a cup suitable for testing corrosive samples.

It has been designed to carry out Flash/No Flash tests rapidly and efficiently to determine the Flash Point of liquids and semi-solids in the 10°C to 130°C (50°F to 266°F) temperature range.

Flash Point is automatically detected using a thermally activated detector, reducing the risk of operator error and minimising the potential danger of inhaling fumes during a test. A rechargeable gas tank with On/Off switch and fine adjustment are integral to the unit. Supplied with a 2ml (0.067fl oz) syringe and ignitor.

Features:

•

- Flash Point test in less than 2 minutes
- Small sample size 2ml (0.067 fl oz) or 4ml (0.135 fl oz)
- Electronic Peltier cooling effect
- °C or °F display

Technical Specific	cation			С
Part Number			Description	Certificate
UK 240V	EUR 220V	US 110V		
K0UK6910M013	K0006910M013	K0US6910M013	Elcometer 6910/3 Setaflash 'Series 3' Active-Cool	0
Sample Size and Temperature Range	2ml (0.067fl oz) for Flash Points up to 100°C (212°F)			
	4ml (0.135fl oz) for Flash Points between 100°C to 300°C (212°F to 572°F)			
Test Times	1 to 99 minutes			
Default Values	1 minute for flash points up to 100°C (212°F)			
	2 minutes for flash points between 100°C to 300°C (212°F to 572°F)			
Cup Material	Corrosion resistant steel			
Dimensions	256 x 280 x 256mm (10.1 x 11.0 x 10.1")			
Weight	5kg (11.3lb)			
Packing List	Elcometer 6910 Setaflash 'Series 3' active-cool closed cup tester, 2ml (0.067fl oz) syringe, gas canister and ignitor, silicone rubber tubing for gas canister to gas jet connection, silicone sample well 'O' ring seal for cup/lid (red coloured), viton sample well 'O' ring seal for cup/lid (black coloured), mains power cable, automatic flash detector probe, 'Series 3' manuals (on CD) and operating instructions			

• Calibration Certificate available. To order as a separate item, add prefix QC to the Part Number (e.g. QCK0006910M013 is the certificate for model K0006910M013).



Film Application & Test Charts

For numerous products, such as paint, ink, varnishes, glue and cosmetics, the reliability of many laboratory tests is directly related to the quality and consistency of the samples.

To ensure repeatability and reproducibility, any measurements made on such coatings, whether for the purpose of describing their physical properties (drying time, elasticity, abrasion etc.) or their appearance, (gloss, colour, shade, etc.) are made on the basis of uniform and comparable samples with precisely controlled thickness.

In order to meet such specific demands, Elcometer has a wide range of high precision film applicators and spiral bar coaters for greater repeatability and reproducibility when undertaking a large number of sample tests.

For the greatest repeatability and reproducibility, manual application is not sufficient as speed and smoothness of flow are also critical factors.

Elcometer's range of Motorised Film Applicators has been designed specifically to ensure:

- constant speed
- smoothness of operation ensuring no jerks which create ridges and variation in thickness
- repeatability and reproducibility every time

Available with a highly engineered table, available with or without a vacuum and heating element, each Elcometer Motorised Film Applicator is accurately measured using a Co-ordinate Measuring Machine to meet an incredibly high level of flatness. The average variation on Elcometer Application Tables is $2.3\mu m$ (0.092mil), while the average variation on glass used on some low cost tables is $12.0\mu m$ (0.48mil).

If a 100 μ m (4mils) coating is tested, readings taken using an Elcometer table would produce readings between 97.7 (3.9mils) and 102.3 μ m (4.1mils). On glass, the readings produced would be between 88 (3.5mils) and 112 μ m (4.48mils) - a 47% variation.

Elcometer also offers a wide range of Leneta Test Charts to meet all specific requirements, which feature a combination of black and white markings. These are the two extremes of colour thereby indicating the thickness of coating required to cover the whole colour spectrum.

This range of Leneta Test Chart covers a variety of testing needs including the hiding power of coatings, ink qualities, penetration, spreading rates and opacity.

Film Application & Test Charts

elcometer

Elcometer 4340

Motorised/Automatic Film Applicator

The Elcometer 4340 Motorised Film Applicator is the essential machine for preparing a wide variety of product samples including paint, varnish, cosmetics, glue.

11 pre-set transverse speeds from 0.5 - 10cm per second

Ideal for testing paint, varnish, cosmetics, glue etc.

Smooth aluminium table - much smoother than glass - for better repeatability



11 pre-set speeds and adjustable stroke length



Each table is engineered to the highest flatness rating



4340 Automatic Film Applicator

Use up to 3 film applicators simultaneously

8

Film Application & Test Charts

Sample temperature control option

Wide range of standard and high precision perforated and channelled vacuum tables

High quality samples produced for highly reliable laboratory testing

Adjustable travel carriage with 'stop' at end of travel

Can be used with Elcometer Film Applicators

The Elcometer 4340 Motorised Film Applicators are versatile, rugged and precise. The rigid construction ensures a smooth, consistent application without the ridges often associated with film application.

Elcometer 4340 Motorised/Automatic Film Applicator

The Elcometer 4340 provides total consistency and reproducibility on various substrates including contrast charts, sheet steel, plastic foils and glass. All Elcometer 4340 models have 11 pre-set speeds and adjustable stroke length with quick release system.

STANDARDS: ASTM D 823-C



Interchangeable head attachments

Easily switch between film applicators

- Spiral Bar Head Attachment
- Standard Applicator Head Attachment
- Combined Spiral/Standard Head Attachment



Durable & Rugged

- Sturdy rigid design to ensure minimal movement during film application
- Up to 15 years of standard use





Choice of Bed

- Standard flat table
- Single channel vacuum table
- Double channel vacuum table
- Perforated

Smooth & multiple concurrent tests

- Use up to 3 film applicators simultaneously
- Test up to 2 Leneta test charts simultaneously
- Able to test up to 2 test areas on perforated tables

Motorised/Automatic Film Applicator

A range of applicator head attachments is available separately, allowing the user to select the most appropriate for their specific use and Standard (if applicable).

The Elcometer 4340 range of motorised Film Applicators comes as one universal base with user selectable head attachments - allowing the flexibility to test using standard film applicators (filmographs), spiral bar coaters or using the combined attachment of both the film applicator and spiral bar attachment. For a complete range of film applicators and spiral bar coaters etc. see pages 37 - 41.

Each table is engineered to the highest flatness rating (up to five times flatter than glass - see page 36), and can be supplied in a number of variations to meet your specific test requirements, simply select the model from the Technical Specification below.

Elcometer 4340





Attachment

Film Applicator



Spiral Bar Attachment



29kg (64lb)

Combined Film Applicator and Spiral Bar Attachment

Technical Specification								C
Part Number	Test Chart Clip	Standard Table	Perforated Vacuum Table ⁺	Single Channel Vacuum Table ⁺	Double Channel Vacuum Table ⁺	Temperature Bath* +15 to 100°C (59 to 212°F)	Electrically Heated Ambient to 200°C (Ambient to 392°F)	Certificate
K4340M10-								0
K4340M11-								0
K4340M12- [‡]								0
K4340M100								0
K4340M101								0
K4340M102								0
K4340M110								0
K4340M111								0
K4340M112								0
K4340M120 [‡]								0
K4340M121 [‡]	-							0

.

Weight

Dimensions	780 x 490 x 320mm (30.7 x 19.3 x 12.6")
Voltage	110-240V
Packing List	Elcometer 4340 Film Applicator, power ca

K4340M122 [‡]

licator, power cable(s) and operating instructions

Motorised Film Applicator Attachments

.

Models		
M10-, M100, M101, M102	M11-, M12-, M110, M111, M112, M120, M121, M122	
KT004340N001	KT004340N101	Film Applicator Attachment
KT004340N002	KT004340N102	Spiral Bar Coater Attachment#
KT004340N003	KT004340N103	Combined Film Applicator & Spiral Bar Coater Attachment#
	of part number, e.g. K4340M120D chment is supplied with a rubber mat	 + Vacuum Pump supplied separately (Elcometer 4930, see page 36) * Supplied ready to be fitted with a temperature bath. Temperature bath is not supplied

• Calibration Certificate available. To order as a separate item, add prefix QC to the Part Number (e.g. QCK4340M10-) is the certificate for model K4340M10-).

Elcometer 4800 & 4900





Free Standing Vacuum Tables

Elcometer offers a comprehensive range of vacuum tables to provide an ideal surface for manual application of films on test charts or samples and is available in two formats:

- The Elcometer 4800 this aluminium table with a channel around the edge holds flexible test pieces, e.g test charts, plastic film and paper, absolutely flat (2.3µm variation over a 100mm length).
- The Elcometer 4900 made of perforated aluminium, keeps a wider range of test pieces absolutely flat (2.3µm variation over a 100mm length), including glass, plastic sheets, contrast charts etc.

The perforated version is suitable for thicker, more substantial test pieces.

The channel version is suitable for thinner materials such as plastics and films which may distort under the perforated version method.

All beds are engineered to be flat and precise with little variation for "perfect" flatness. Both Elcometer standard tables, channelled and perforated vacuum tables are 5 times flatter than glass.

Perforated tables have two sample size settings, 210×297 mm (8.3" x 11.7") and 297 x 420mm (11.7" x 16.6"), selected by means of a switch on the table.

Technical Spe Part Number	Description	Paper Size	Table Dimensions		
		·	mm	inches	
K0004800M002	Channelled Vacuum Table	A4	220 x 300	8.5 x 12	
K0004900M001	Perforated Vacuum Table	A4	220 x 300	8.5 x 12	
K0004900M002	Perforated Vacuum Table	A3	300 x 450	12 x 18	

Accessories

KTUK4930M001	Vacuum Pump (UK 240V) -	used to provide vacuum to the Vacuum Tables
KT004930M001	Vacuum Pump (EUR 220V) -	used to provide vacuum to the Vacuum Tables
KTUS4930M001	Vacuum Pump (US 110V) -	used to provide vacuum to the Vacuum Tables

Elcometer 4350

Non-Slip Rubber Mat



A non-slip rubber mat designed to minimise surface defects. Suitable for use with the Elcometer Spiral Bar Coaters and the Elcometer 4340 Motorised Film Applicators; see pages 37 - 38 and 32 - 35.

Technical Specification							
Part Number	Description	Depth Dimensio		isions			
		mm	inches	mm	inches		
KT004350P051	Elcometer 4350/51 Non-Slip Rubber Mat	5	0.2"	510 x 140	20 x 5.5		
KT004350P052	Elcometer 4350/52 Non-Slip Rubber Mat	5	0.2"	510 x 250	20 x 9.8		

Spiral Bar Coaters

Made of stainless steel and consisting of a cylindrical bar wound with stainless steel wire, these spiral bar coaters are used to apply a predetermined thickness for coatings with high levelling characteristics.

- A wide range of different wire diameters to measure coating thicknesses from 4 to 500µm (0.157 to 19.685mils).
- 2 standard bar widths are available,140mm (5.5") or 250mm (9.8"), allowing the user to apply the correct film width dependent on the substrate or test chart width. Other widths are available on request.

Ideal for use with the Elcometer 4340 Motorised Film Applicators; see pages 32-35. A range of standard and heated vacuum tables are available; see page 36 for more information.

Elcometer 4361





STANDARDS: ASTM D 4147

Technical Specification

Bar Width 140mm (5.5")		Coating	Thickness			Coating	Thickness
Part Number	Model	μm	mils	Part Number	Model	μm	mils
K0004361P001	Elcometer 4361/1	4	0.157	K0004361P017	Elcometer 4361/17	66	2.598
K0004361P002	Elcometer 4361/2	6	0.236	K0004361P018	Elcometer 4361/18	70	2.755
K0004361P003	Elcometer 4361/3	8	0.315	K0004361P019	Elcometer 4361/19	76	2.992
K0004361P004	Elcometer 4361/4	10	0.393	K0004361P020	Elcometer 4361/20	80	3.149
K0004361P005	Elcometer 4361/5	12	0.472	K0004361P021	Elcometer 4361/21	90	3.543
K0004361P006	Elcometer 4361/6	16	0.630	K0004361P022	Elcometer 4361/22	100	3.937
K0004361P007	Elcometer 4361/7	20	0.787	K0004361P023	Elcometer 4361/23	110	4.330
K0004361P008	Elcometer 4361/8	26	1.024	K0004361P024	Elcometer 4361/24	120	4.724
K0004361P009	Elcometer 4361/9	30	1.181	K0004361P025	Elcometer 4361/25	130	5.118
K0004361P010	Elcometer 4361/10	34	1.338	K0004361P026	Elcometer 4361/26	140	5.511
K0004361P011	Elcometer 4361/11	38	1.496	K0004361P027	Elcometer 4361/27	150	5.905
K0004361P012	Elcometer 4361/12	40	1.574	K0004361P029	Elcometer 4361/29	175	6.890
K0004361P013	Elcometer 4361/13	46	1.811	K0004361P030	Elcometer 4361/30	200	7.874
K0004361P014	Elcometer 4361/14	50	1.968	K0004361P031	Elcometer 4361/31	300	11.811
K0004361P015	Elcometer 4361/15	56	2.205	K0004361P032	Elcometer 4361/32	400	15.748
K0004361P016	Elcometer 4361/16	60	2.362	K0004361P033	Elcometer 4361/33	500	19.685

Elcometer 4360





STANDARDS: ASTM D 4147

Technical Specification

Made of stainless steel and consisting of a cylindrical bar wound with stainless steel wire, these spiral bar coaters are used to apply a predetermined thickness for coatings with high levelling characteristics.

- A wide range of different wire diameters to measure coating thicknesses from 4 to 500µm (0.157 to 19.685mils).
- 2 standard bar widths are available,140mm (5.5") or 250mm (9.8"), allowing the user to apply the correct film width dependent on the substrate or test chart width. Other widths are available on request.

Ideal for use with the Elcometer 4340 Motorised Film Applicators; see pages 32 - 35. A range of standard and heated vacuum tables are available; see page 36 for more information.

Bar Width 250mm (9.8")		Coating	Thickness			Coating	Thickness
Part Number	Model	μm	mils	Part Number	Model	μm	mils
K0004360P001	Elcometer 4360/1	4	0.157	K0004360P017	Elcometer 4360/17	66	2.598
K0004360P002	Elcometer 4360/2	6	0.236	K0004360P018	Elcometer 4360/18	70	2.755
K0004360P003	Elcometer 4360/3	8	0.315	K0004360P019	Elcometer 4360/19	76	2.992
K0004360P004	Elcometer 4360/4	10	0.393	K0004360P020	Elcometer 4360/20	80	3.149
K0004360P005	Elcometer 4360/5	12	0.472	K0004360P021	Elcometer 4360/21	90	3.543
K0004360P006	Elcometer 4360/6	16	0.630	K0004360P022	Elcometer 4360/22	100	3.937
K0004360P007	Elcometer 4360/7	20	0.787	K0004360P023	Elcometer 4360/23	110	4.330
K0004360P008	Elcometer 4360/8	26	1.024	K0004360P024	Elcometer 4360/24	120	4.724
K0004360P009	Elcometer 4360/9	30	1.181	K0004360P025	Elcometer 4360/25	130	5.118
K0004360P010	Elcometer 4360/10	34	1.338	K0004360P026	Elcometer 4360/26	140	5.511
K0004360P011	Elcometer 4360/11	38	1.496	K0004360P027	Elcometer 4360/27	150	5.905
K0004360P012	Elcometer 4360/12	40	1.574	K0004360P029	Elcometer 4360/29	175	6.890
K0004360P013	Elcometer 4360/13	46	1.811	K0004360P030	Elcometer 4360/30	200	7.874
K0004360P014	Elcometer 4360/14	50	1.968	K0004360P031	Elcometer 4360/31	300	11.811
K0004360P015	Elcometer 4360/15	56	2.205	K0004360P032	Elcometer 4360/32	400	15.748
K0004360P016	Elcometer 4360/16	60	2.362	K0004360P033	Elcometer 4360/33	500	19.685



Baker Film Applicator

The Elcometer 3520 Baker Film Applicator is made of hardened stainless steel with a cylindrical applicator body. These gauges apply a coating of specified thickness and film width on flat, relatively firm substrates.

It can also be used with the Elcometer 4340 Motorised Film Applicators, see pages 32 - 35.

Each Elcometer 3520 Baker Film Applicator has four high precision specified coating thickness sizes for accuracy and is available in a range of film widths.

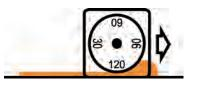
Elcometer 3520





С

STANDARDS: ASTM D 823-E



Elcometer 3520

Technical Specification

· ·							
Part Number	rt Number Model		Film Thickne	Film Width ⁺		Certificate	
Metric	Imperial		μm	mils	mm	inches	
K0003520M001	K0US3520M001	Elcometer 3520/1	30, 60, 90, 120	1, 2, 3, 4	25	1	0
K0003520M002	K0US3520M002	Elcometer 3520/2	30, 60, 90, 120	1, 2, 3, 4	50	2	0
K0003520M003	K0US3520M003	Elcometer 3520/3	30, 60, 90, 120	1, 2, 3, 4	60	2.5	0
K0003520M101	K0US3520M101	Elcometer 3520/101	50, 100, 150, 200	2, 4, 6, 8	60	2.5	0
K0003520M004	K0US3520M004	Elcometer 3520/4	30, 60, 90, 120	1, 2, 3, 4	75	3	0
K0003520M005	K0US3520M005	Elcometer 3520/5	30, 60, 90, 120	1, 2, 3, 4	100	4	0
K0003520M006	K0US3520M006	Elcometer 3520/6	30, 60, 90, 120	1, 2, 3, 4	125	5	0
K0003520M007	K0US3520M007	Elcometer 3520/7	30, 60, 90, 120	1, 2, 3, 4	150	6	0
K0003520M011	K0US3520M011	Elcometer 3520/11	30, 60, 90, 120	1, 2, 3, 4	175	7	0
K0003520M008	K0US3520M008	Elcometer 3520/8	30, 60, 90, 120	1, 2, 3, 4	200	8	0
K0003520M009	K0US3520M009	Elcometer 3520/9	30, 60, 90, 120	1, 2, 3, 4	250	10	0

+ Add 30mm (1.2") to the Film Width to calculate the total width of the applicator

Can be used with the Elcometer 4340 Motorised Film Applicator, seepages 32 - 35



• Calibration Certificate available. To order as a separate item, add prefix QC to the Part Number (e.g. QCK0003520M001 is the certificate for model K0003520M001).

Elcometer 3525 & 3530



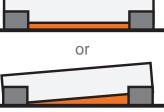


Adjustable Baker Film Applicators

The Elcometer 3525 & 3530 are manufactured using the very latest machining techniques to ensure outstanding accuracy. These Baker Film Applicators allow the user to select the specific gap size required. The coating thickness gap size can be set to produce either a uniform film or a film wedge. Each film applicator has thickness markings down each side for fast set up.

Available in two gap size ranges and a number of film widths, these stainless steel applicators can be used manually or with the Elcometer 4340 Motorised Film Applicator, see pages 32 - 35.





STANDARDS: ASTM D 823-E

Technical Specification

Part Number		Model	Film Thickness		Film Width ⁺		Certificate
Metric	Imperial		μm	mils	mm	inches	
K0003525M001	K0US3525M001	Elcometer 3525/1	0 - 100	0 - 4	50	2	0
K0003525M002	K0US3525M002	Elcometer 3525/2	0 - 100	0 - 4	75	3	0
K0003525M003	K0US3525M003	Elcometer 3525/3	0 - 100	0 - 4	100	4	0
K0003525M004	K0US3525M004	Elcometer 3525/4	0 - 100	0 - 4	150	6	0
K0003525M005	K0US3525M005	Elcometer 3525/5	0 - 100	0 - 4	200	8	0
K0003525M006	K0US3525M006	Elcometer 3525/6	0 - 100	0 - 4	250	10	0
K0003530M001	K0US3530M001	Elcometer 3530/1	0 - 250	0 - 10	50	2	0
K0003530M002	K0US3530M002	Elcometer 3530/2	0 - 250	0 - 10	75	3	0
K0003530M003	K0US3530M003	Elcometer 3530/3	0 - 250	0 - 10	100	4	0
K0003530M004	K0US3530M004	Elcometer 3530/4	0 - 250	0 - 10	150	6	0
K0003530M005	K0US3530M005	Elcometer 3530/5	0 - 250	0 - 10	200	8	0
K0003530M006	K0US3530M006	Elcometer 3530/6	0 - 250	0 - 10	250	10	0

Elcometer 3525

+ Add 30mm (1.2") to the Film Width to calculate the total width of the applicator



Can be used with the Elcometer 4340 Motorised Film Applicator, see pages 32 - 35

• Calibration Certificate available. To order as a separate item, add prefix QC to the Part Number (e.g. QCK0003525M001 is the certificate for model K0003525M001).

Bird Film Applicator

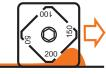
The Elcometer 3550 & 3540 Bird Film Applicators are easy to clean gauges manufactured to the highest accuracy.

These precision ground stainless steel Bird Film Applicators have a flat edged prismatic body making them suitable for coatings applied to a flat and relatively strong substrate.

The Elcometer 3550 Bird Film Applicator has 1 film thickness, whereas the Elcometer 3540 has 4 thicknesses per applicator.

Both versions are available in a range of film widths and can be used with the Elcometer 4340 Motorised Film Applicators, see pages 32 - 35.





Elcometer 3540

Model

Elcometer 3550/1

Elcometer 3550/2

Elcometer 3550/3

Elcometer 3550/1

Elcometer 3550/2

Elcometer 3550/3

Elcometer 3540/1

Elcometer 3540/2

Elcometer 3540/3

Elcometer 3540/4

Elcometer 3540/5

Elcometer 3540/6

Technical Specification

Imperial

K0US3550M001

K0US3550M002

K0US3550M003

K0US3525M201

K0US3525M202

K0US3525M203

K0US3540M001

K0US3540M002

K0US3540M003

K0US3540M004

K0US3540M005

K0US3540M006

Elcometer 3550

Part Number

K0003550M001

K0003550M002

K0003550M003

K0003550M201

K0003550M202

K0003550M203

K0003540M001

K0003540M002

K0003540M003

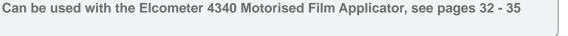
K0003540M004

K0003540M005

K0003540M006

Metric

	001		
50	0	150	
	200		





• Calibration Certificate available. To order as a separate item, add prefix QC to the Part Number (e.g. QCK0003550M001 is the certificate for model K0003550M001).

Elcometer 3550 & 3540





inches

2

3

6

2

3

6

2

3

4

6

8

10

STANDARDS: ASTM D 823-E

mm

50

75

150

50

75

150

50

75

100

150

200

250

+ Add 30mm (1.2") to the Film Width to calculate the total width of the applicator

Film Thickness

mils

2

2

2

3

3

3

2, 4, 6, 8

2, 4, 6, 8

2, 4, 6, 8

2, 4, 6, 8

2, 4, 6, 8

2, 4, 6, 8

um

50

50

50

75

75

75

50, 100, 150, 200

50, 100, 150, 200

50, 100, 150, 200

50, 100, 150, 200

50, 100, 150, 200

50, 100, 150, 200

Film Width⁺

С

Certificate

Elcometer 3570





The gap can be adjusted, in 1micron intervals, from 0 to 1mm by the inclination of the device, using a micrometric screw.



STANDARDS: ASTM D 823-E Elcometer 3570

Technical Specification								
Part Number	Description	Film Thickness	Film Width ⁺		Certificate			
		μm	mm	inches				
K0003570M201	Elcometer 3570/1 Micrometric Film Applicator	0 - 1000	75	3	0			
K0003570M002	Elcometer 3570/2 Micrometric Film Applicator	0 - 1000	100	4	0			
K0003570M003	Elcometer 3570/3 Micrometric Film Applicator	0 - 1000	150	6	0			
K0003570M004	Elcometer 3570/4 Micrometric Film Applicator	0 - 1000	200	8	0			

Micrometric Film Applicators

+ Add 36mm (1.4") to the Film Width to calculate the total width of the applicator

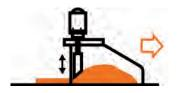
• Calibration Certificate available. To order as a separate item, add prefix QC to the Part Number (e.g. QCK0003570M001 is the certificate for model K0003570M001).

Casting Knife Film Applicator

The Elcometer 3580 is available in a wide range of film widths and has extended sides to confine the coating during the application and is an ideal gauge for the laboratory.

The film thickness can be adjusted in 10 micron steps from 0 to 6mm by means of two integrated micrometric screws.

Manufactured in anodised aluminium, with a bevelled blade applicator body, the Elcometer 3580 is recommended for manually applying thick, high viscosity fluids, on solid and flat substrates.



Elcometer 3580

Technical Specification

Elcometer 3580





С

STANDARDS: ASTM D 823-E

Part Number	Model	Film Thickness	Film Width ⁺		Certificate
		μm	mm	inches	
K0003580M201	Elcometer 3580/1 Casting Knife Film Applicator	0 - 6000	50	2	0
K0003580M202	Elcometer 3580/2 Casting Knife Film Applicator	0 - 6000	75	3	0
K0003580M203	Elcometer 3580/3 Casting Knife Film Applicator	0 - 6000	100	4	0
K0003580M204	Elcometer 3580/4 Casting Knife Film Applicator	0 - 6000	125	5	0
K0003580M005	Elcometer 3580/5 Casting Knife Film Applicator	0 - 6000	150	6	0
K0003580M006	Elcometer 3580/6 Casting Knife Film Applicator	0 - 6000	175	7	0
K0003580M007	Elcometer 3580/7 Casting Knife Film Applicator	0 - 6000	200	8	0

* Add 15mm (0.6") to the Film Width to calculate the total width of the applicator Also available in Stainless Steel - Contact Elcometer for further information

• Calibration Certificate available. To order as a separate item, add prefix QC to the Part Number (e.g. QCK0003580M201 is the certificate for model K0003580M201).

Elcometer 3505



STANDARDS: ASTM D 823-E Cube Film Applicators

These two cube film applicators, manufactured from hardened stainless steel, accurately apply either a single or up to five film stripes, each 12mm (0.5" wide).

Ideal for preparing samples for use with the Elcometer 5300 Linear Drying Time Recorder (see page 52) or for simultaneously comparing formulations. Each cube film applicator is supplied with a set of nineteen thickness gauges from $30 - 1000 \mu m$ (1 - 40mils) to adjust the film thickness.

Part Number		Model	Film Thio	ckness	Film	Width ⁺	Number	Certificate
Metric	Imperial		μm	mils	mm	inches	of Stripes	
K0003505M001	K0US3505M001	Elcometer 3505/1	30 - 1000	1 - 40	12	0.50	1	0
K0003505M202	K0US3505M202	Elcometer 3505/2	30 - 1000	1 - 40	12	0.50	5	0

Accessories	
KT003600P001	19 Metric Thickness Gauges for Calibration
	(30-40-50-60-70-80-90-100-150-200-250-300-400-500-600-700-800-900-1000µm)

Elcometer 3508 & 3560 4 Gap Applicator with Reservoir

stripe.



These film applicators are precision engineered from hardened stainless steel to provide four film thicknesses in one gauge. Simply rotate the applicator to the required thickness, fill the reservoir with the test coating and draw down a uniform

The Elcometer 3508 is supplied with two reservoirs, ideal for preparing samples for the Elcometer 1720 Abrasion and Washability Testers (see pages 56 - 61) or for comparing two coatings simultaneously.

STANDARDS: ASTM D 823-E (Elcometer 3560)

Technical Specification								
Part Number		Model	Film Thickness		Film Width ⁺		Certificate	
Metric	Imperial		μm	mils	mm	inches		
K0003560M201	K0US3560M201	Elcometer 3560/1	30, 60, 90, 120	1, 2, 3, 4	60	2	0	
K0003560M202	K0US3560M202	Elcometer 3560/2	50, 100, 150, 200	2, 4, 6, 8	60	2	0	
K0003508M001	K0US3508M001	Elcometer 3508/1	100, 150, 200, 250	4, 6, 8, 10	2 x 50	2 x 2	0	

+ Elcometer 3560 total width: 90mm (3.5"); Elcometer 3508 total width: 165mm (6.5")

• Calibration Certificate available. To order as a separate item, add prefix QC to the Part Number (e.g. QCK0003505M001 is the certificate for model K0003505M001).

Sag Tester

Made from stainless steel, the straight scraper has 10 notches of increasing clearance. The Elcometer 4270 Sag Tester is used to establish a coating's resistance to sag due to gravity.

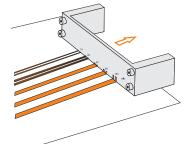
A contrast chart is immediately placed in a vertical position with the thinnest film at the top.

Elcometer 4270





STANDARDS: ASTM D 4400, FMTS 141 4494. 1



Elcometer 4270

Technical Spe	cification			С
Part Number		Description ⁺	Range	Certificate
Metric	Imperial		µm mil	S
K0004270M001	K0US4270M001	Elcometer 4270/1 Sag Tester	75 - 300 3 - 1	2 0
K0004270M002	K0US4270M002	Elcometer 4270/2 Sag Tester	25 - 150 1 -	6 o
K0004270M203	K0US4270M203	Elcometer 4270/3 Sag Tester	350 - 1500 14 -	60 o
K0004270M204	K0US4270M204	Elcometer 4270/4 Sag Tester	100 - 600 4 - 1	24 0

+ Elcometer 4270 total width: 127mm (5")

• Calibration Certificate available. To order as a separate item, add prefix QC to the Part Number (e.g. QCK0004270M001 is the certificate for model K0004270M001).

Elcometer 4695



STANDARDS: AS/NZS 1580.213.1, ASTM D 344, ASTM D 2805, ASTM D 2486, ASTM D 5150, ASTM D 6441, BS 3900-D4, DIN 53162-2, FTMS 141 4121, ISO 2814

Elcometer 4695

Leneta Test Charts

Elcometer supplies a wide range of Leneta Test Charts, from plain white to those having different patterns of black and white. Made from naturally bright, non-flourescent white paper, these charts contain no optical brighteners that can affect instrumental colour measurements.

Leneta Test Charts are the market standard in today's coatings industry.

Foil Card substrates of steel, aluminium, glass and plastic are also available.


Leneta Test Charts are available in boxes & cases.

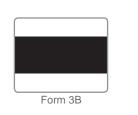
Opacity Charts

The term "Opacity Chart" refers to charts on which the test pattern is a simple combination of black and white areas, large enough for wider aperture reflectance instruments, as well as for visual opacity and colour observations.

Used to test the hiding power of the coating, using large black and white areas.











Technical Specification

Part Number Box	Case	Description	Chart Di mm	mensions inches	Box Weight	Quantity per Box	Boxes per Case
K0004695M003	K0004695M203	Leneta Chart 2A	140 x 254	51/2 x 10	2.72kg (6lb)	250	6
K0004695M004	K0004695M204	Leneta Chart 2C	194 x 260	7 5/8 x 10 1/4	4.08kg (9lb)	250	4
K0004695M006	K0004695M206	Leneta Chart 3B	194 x 289	75/8 x 113/8	4.08kg (9lb)	250	4
K0004695M015	K0004695M215	Leneta Chart 5C	194 x 260	75/8 x 101/4	4.08kg (9lb)	250	4
K0004695M036	K0004695M236	Leneta Chart 14H	286 x 438	111/4 x 171/4	5kg (11lb)	125	4

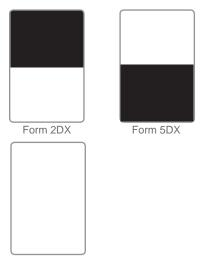


Brushout Cards

Designed for informal brushout applications, thicker paper is used for the testing of coatings applied with a brush or roller.

The paper stock is almost twice the thickness of regular chart paper to give greater rigidity for more convenient handling - nominal thickness 0.5mm (20 mils).

Brushout Cards are also used widely for drawdowns and colorimetric measurements.



Elcometer 4695

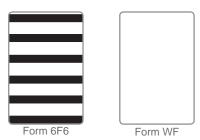
Form WDX

Technical Specification										
Part Number Box	Case	Description	Chart Dim mm	nensions inches	Box Weight	Quantity per Box	Boxes per Case			
K0004695M005	K0004695M205	Leneta Chart 2DX	98 x 152	37/8 x 6	3.18kg (7lb)	500	4			
K0004695M016	K0004695M216	Leneta Chart 5DX	98 x 152	37/8 x 6	3.18kg (7lb)	500	4			
K0004695M102	K0004695M302	Leneta Chart WDX	98 x 152	37/8 x 6	3.18kg (7lb)	500	4			

Duplex Applicator Charts

Originally made to be used with the Duplex Film Applicator, an instrument designed for rapid production of side-by-side drawdowns, they now serve mostly as generic paint test charts.

Elcometer 4695




Technical Spe	cification						
Part Number		Description	Chart Din	nensions	Box Weight	Quantity	Boxes
Box	Case		mm	inches		per Box	per Case
K0004695M019	K0004695M219	Leneta Chart 6F6	76 x 184	3 x 71/4	2.27kg (5lb)	500	6
K0004695M103	K0004695M303	Leneta Chart WF	76 x 184	3 x 71/4	2.27kg (5lb)	500	6



Film Application & Test Charts

elcometer

Elcometer 4695




Display Charts/Spreading Rate

These charts employ time-tested, diagonally striped patterns, having a strong visual impact that emphasises variations in film opacity. They are frequently used for hiding power display purposes, by means of drawdowns or brushouts.

Spreading Rate Charts (Form 8H) are accurately 0.1 square meters (approximately one square foot) in area, and are used in brushout hiding tests at specified spreading rates as described in ASTM Method D 344.

Technical Specification									
Part Number Box	Case	Description	Chart Dir mm	mensions inches	Box Weight	Quantity per Box	Boxes per Case		
K0004695M022	K0004695M222	Leneta Chart 8B	194 x 289	75/8 x 113/8	4.08kg (9lb)	250	4		
K0004695M023	K0004695M223	Leneta Chart 8H	286 x 438	11 1/4 x17 1/4	5kg (11lb)	125	4		

Elcometer 4695



Checkerboard Charts/Spreading Rate Charts

One of the earliest hiding power test surfaces was linoleum with a black and white checkerboard pattern, this was soon replaced by sealed paperboard charts.

Checkerboard Rate Charts (Forms 10A and 10B) are typically used in drawdown hiding tests.

Technical Specification

Part Number		Description Chart Dimensions Box V		Chart Dimensions B		Quantity	Boxes
Box	Case		mm	inches		per Box	per Case
K0004695M029	K0004695M229	Leneta Chart 10A	140 x 254	5½ x 10	2.27kg (6lb)	250	6
K0004695M030	K0004695M230	Leneta Chart 10B	194 x 289	75/8 x 113/8	4.08kg (9lb)	250	4



Metopac[™] Metal Test Panels

Painted steel panels, used for measuring the hiding power of powder coatings and industrial enamels. Available in half black/half white and all black. The black surface: Solvent Resistant, Non bleeding, Reflective

- 1% maximum - measured using ASTM Method E1347 White Surface:

Solvent Resistant, Colour Retentive, Reflective, Reflectance

- 80% minimum - measured using ASTM Method E1347

Elcometer 4695




Technical Specification									
Part Number Box	Case	Description	Chart Dir mm	mensions inches	Box Weight	Quantity per Box	Boxes per Case		
K0004695M094	K0004695M294	Leneta Panel T12G	76 x 132	3 x 5 3/16	3.63kg (8lb)	125	4		
K0004695M095	K0004695M295	Leneta Panel T12M	132 x 279	53/16 x 11	1.81kg (4lb)	50	4		

Plain White Charts

Elcometer 4695

Available in varying thicknesses and size. The Leneta WDX card comes with convenience hole at the top.



Technical Specification							
Part Number Box	Case	Description	Chart Din mm	nensions inches	Box Weight	Quantity per Box	Boxes per Case
Card thickness 0.5mm							
K0004695M102	K0004695M302	Leneta Chart WDX	98 x 152	37/8 x 6	3.18kg (7lb)	500	4
Card thickness 0							
K0004695M103	K0004695M303	Leneta Chart WF	76 x 184	3 x 71/4	2.27kg (5lb)	500	6



Elcometer 4695



Form N2A

Unvarnished Test Charts are ideal for testing applications of clear coatings and stains.

The unvarnished (semi-porous) surface simulates wood or unsealed wallboard.

Technical Spe	cification						
Part Number Box	Case	Description	Chart Din mm	nensions inches	Box Weight	Quantity per Box	Boxes per Case
K0004695M064	K0004695M264	Leneta Chart N2A	140 x 254	51/2 x 10	2.72kg (6lb)	250	6

Unvarnished Test Charts

Elcometer 4695



Spray Monitors - Self Adhesive Hiding Power

These are pressure sensitive labels with a hiding power test pattern and a sealed, solvent-resistant surface. They are used primarily with metal panels on which the panel alone provides no visual clue as to the thickness of the applied paint film.

When placed on such a surface the Monitor presents a contrasting feature by which to observe how well the coating hides the surface, thereby facilitating film thickness control. It adheres firmly whether air-dried or baked, to present a permanent visual record of film opacity.

Technical Spe	cification						
Part Number Box	Case	Description	Chart Din mm	nensions inches	Box Weight	Quantity per Box	Boxes per Case
K0004695M056	K0004695M256	Leneta Spray Monitor M12	25 x 25	1 x 1	0.91kg (2lb)	2000	4





When developing a coating process, it is important to know the exact time it takes for the coating to dry or cure. For multicoat paint systems, having knowledge of the drying time enables the operator to know when any subsequent layers can be applied.

There are many stages involved in the coating drying time. Once a coating has been applied, it levels off under gravity, and, as the coating begins to cure, a thin dry film appears on the surface. The coating then continues to dry until, finally, it is totally cured. **Permeability:** Describes how much and how fast moisture transfers through a film as vapour. The film is gripped between a ring fitted with a seal and the cup, which contains a quantity of water or desiccant.

Permeability Cups: When applying a multicoat system, it is often acceptable to apply a subsequent coat before the previous coat has fully cured. Payne Permeability Cups can be used to determine the degree to which the volatile liquid can permeate any subsequent layer.

Elcometer 5300





Linear Drying Time Recorder

The Elcometer 5300 is designed to determine paint drying time by linear recording, with up to 10 positions (5 each side of the centre column) tested simultaneously.

Ten rods with hemispherical tips, fitted to a carriage, are brought into contact with the fresh films at one end of the test piece and moved lengthwise.

The drying time is calculated from the distance travelled, measured using a graduated rule along the edge, corresponding to the various stages observed on the trace.

The coatings are applied beforehand on glass strips 25mm (0.98") wide and 700mm (27.5") long. Using the Elcometer 3505 Cube Film Applicators (see page 44), it is possible to apply up to five coatings simultaneously on a glass plate.

- The drying time recorder automatically stops at the end of travel
- The load on each ball is 11g (0.37oz), although additional weights can bring this load up to 21g (0.71oz)

Technical Specification				
Part Number		Description		
UK 240V/ EUR 220V	US 110V		Certificate	
K0005300M002	K0US5300M002	Elcometer 5300 Linear Drying Time Recorder	0	
Tool Diameter	4.76mm (0.19")			
Speed	6 speeds, betweer	n 12mm (0.5") and 600mm (24") per hour		
Dimensions	860 x 420 x 170m	m (34 x 16.5 x 6.7")		
Weight	18kg (40lb)			
Packing List	Elcometer 5300, 1	2 glass strips, 10 x 10g (0.35oz) weights and operating instructions		



For a full range of accessories, see page 53

• Calibration Certificate available. To order as a separate item, add prefix QC to the Part Number (e.g. QCK0005300M002 is the certificate for model K0005300M002).

Linear Drying Time Recorder

Elcometer 5300

Drying Time

Accessories

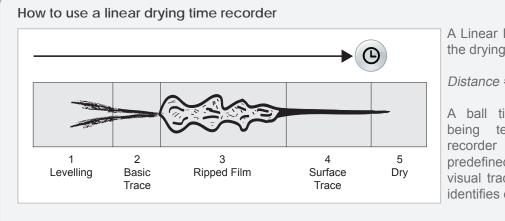
Part Number	Description	
K0003505M001	Elcometer 3505/1 Metric Cube Film Applicator - 1 Stripe*	
K0US3505M001	Elcometer 3505/1 Imperial Cube Film Applicator - 1 Stripe*	1
K0003505M202	Elcometer 3505/2 Metric Cube Film Applicator - 5 Stripes*	1
K0US3505M202	Elcometer 3505/2 Imperial Cube Film Applicator - 5 Stripes*	

Part Number	Description
KT005300P002	Ball Tool - set of 5
KT005300P003	Additional 10g (0.35oz) Weights, set of 5



Y	
J.	

Part Number	Description
KT005300P001	Glass Strip 700 x 25mm (28 x 1"), set of 10
KT005300P004	Glass Plate 700 x 145mm (28 x 5.7"), set of 6



A Linear Drying Time Recorder calculates the drying time using the principle that

Distance = Speed x Time

A ball tip is placed into the coating being tested and the drying time recorder begins to move the ball at a predefined speed. As the coating dries, the visual trace left in the coating by the ball identifies each stage of the cure.

Drying Time

elcometer

Elcometer 5100



The Elcometer 5100 Payne Permeability Cups are made of anodised aluminium and are used to determine the permeability of films of paints, varnish, plastic, cellophane, etc.

The water evaporates or is absorbed and, after a certain time, the weight change relative to the film thickness is calculated, indicating the degree of permeability or permeance.

STANDARD:
ASTM D1653, ASTM E96, ISO 7783-1, ISO 7783-2

Part Number	Description	A	vrea	Volume	
		cm ²	inches ²	cm ³	inches ³
K0005100M201	Elcometer 5100/1 Payne Permeability Cup	10	1.55	15	0.91
K0005100M202	Elcometer 5100/2 Payne Permeability Cup	30	4.65	50	3.05
K0005100M203	Elcometer 5100/3 Payne Permeability Cup	30	4.65	75	4.58
Packing List	Elcometer 5100 Payne Permeability Cup, stor	age case and	operating instruc	tions	
Accessories					
Part Number	Description	Chart Dimensions mm ² inches ²		Quanti	ty per Box
K0004695M112	Leneta Chart RP-1K	219 x 286	8.62 x 11.26		250

Payne Permeability Cups

How to use Payne Permeability Cups



Prepare the film to be tested using a film applicator and suitable test chart.



Disassemble the permeability cup.



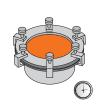
Fill with required liquid Place the film on (typically water) or dry to the cup and desiccant (absorbent).




reassemble making sure the gasket is fitted first.



Weigh the prepared permeability cup and record the result (in grams).



Leave for appropriate time, re-weigh, calculate the change in mass (Δm) & water vapour transmission rate.



Improved mechanical resistance to wear is a key requirement of a wide range of products. From coatings to clothing, leather to upholstery, keypads to plastic toys, a product's ability to resist wear is an important characteristic.

There are testing methods relating to the 'abrasion by friction' concept. Others are based on the projection of abrasive particles on to the test specimen. These techniques provide valuable information about materials and processes.

The three tests available are:

- Friction: one part moves relative to the other
- Scrubbing: wet or dry brush or sponge is moved over the test piece
- Blast: abrasive particles are projected on to the test specimen

Although it is difficult to correlate test performance with real life wear conditions, mechanical tests can make an accurate comparison between samples.

Definitions:

Abrasion: The ability of a coating to resist damage caused by a defined material rubbing its surface. Abrasive wear is the erosion of material from a solid surface by the action of another solid.

Washability: The ability of a coating to withstand being washed using either wet or dry scrubbing action. The effect can be determined in terms of coating weight loss, loss of gloss or loss of thickness after the scrubbing process.

elcometer

Elcometer 1720

STANDARDS:

AS/NZS 1580.459.1, ASTM D 2486, ASTM D 3450, ASTM D 4213, ASTM D 4488, ASTM D 4828, ASTM F 1319, DIN 53778-2:1983, ECCA T11, EN 12956, EN 13523-11, EN 233/C3.2-A, EN 233/C3.2-B, EN 233/C3.2-C, EN 60730-1-A, GME 60269, ISO 105-X12, ISO 11998, JIS K 5600-5-11, PSA D45 1010, ASTM D1792 - 06 ASTM D2198 -02, ASTM D3206 - 08, ASTM D6279 - 03(2007), MIL-C-3004, MIL-C-46057, MIL-E-11237, MIL-STD-1334B, MIL-P-15422C, FTMS 141, Method 6141, FTMS 141, Method 6142, FTMS Method 536/6701 Federal Specification P-D-220D,

P-R-1760, P-W-155C, TT-P-26C(1), TT-P-29K, TT-P-30E(1), TT-P-47G, TT-E-505B, TT-E-506K(1), TT-E-509C, TT-C-535B(2), TT-C-555B(1)

Washability & Abrasion Testers

These robust, reliable and extremely versatile machines have been designed for testing the washability, brushability and resistance of a wide range of materials including paint, lacquers, inks, coatings, leather, wood, plastics, printed material, fabrics etc.

Made from anodised aluminium making it durable and robust

elcomete

The durable and robust design is steady under test allowing repeatable results, even at the fastest stroke speeds


Rapid tool change

NAMES OF STREET, STREE



Washability & Abrasion Testers

Elcometer 1720



elcometer

Elcometer 1720



Washability & Abrasion Testers

Meeting Standards

- With the wide range of tools available many Standards can be tested in one unit
- All units can be used in accordance with ASTM, DIN, EN and ISO Standards
- Easily adjustable to customers unique applications using the special tools



Interchangeable Tools

All tools are interchangeable with the rapid tool change system, making the unit ideal for use in accordance with a wide range of Standards.

For the complete range of tools, see pages 60 - 61

User Adjustable

- Stroke length can be quickly and easily changed by the user to meet their specific requirements between 10 300mm (0.4 11.8")
- Speed of carriage can be adjusted between 10 and 65 cycles per minute
- Cycle counter can be pre-set for a defined number of cycles from 1 32,760



1 2 3 4 5 6 7 8 9 0

Wet and Dry

- All stations can be tested wet or dry
- Versions are available with or without an internal liquid pump
- Samples can be tested under wet and/or dry conditions simultaneously as each station is separated by a watertight gasket.



Economic

- With the ability to test up to 4 different characteristics simultaneously, significant time can be saved
- With it's rapid tool change system setting up tests is fast and easy.

Washability & Abrasion

Washability & Abrasion Testers



Available in 2 versions: 2 station - undertakes two tests at a time.

4 station - tests up to four samples with 4 different tests.

Each station is separated by a water-tight gasket frame allowing dry & wet testing simultaneously.



Elcometer 1720

Stroke speed can be varied between 10 and 65 cycles/min or set to 37 cycles/min to meet ISO Standards.



Stroke length can be adjusted by the user to meet specific requirements, from 10 to 300mm (0.4 to 11.8").



Available with or without liquid dosers, allowing test liquids to be regulated automatically or independently.



Digital display allows easy, accurate speed variation and simple reporting.



The rapid tool change system allows the user to test the samples in accordance with a wide range of National and International Standards on both flat and curved samples simultaneously.

Technical Spe	С	
Part Number	Description	Certificate
K1720M202	Elcometer 1720 Abrasion Tester, 2 Station (110 - 240V)	0
K1720M204	Elcometer 1720 Abrasion Tester, 4 Station (110 - 240V)	0
K1720M302	Elcometer 1720 Abrasion & Washability Tester, 2 Station (110 - 240V)	0
K1720M304	Elcometer 1720 Abrasion & Washability Tester, 4 Station (110 - 240V)	0
Dimensions	550 x 460 x 320mm (21.7 x 18.1 x 12.6")	
Weight	2 Station: 31.5kg (70lb), 4 Station: 33kg (73lb)	
Packing List	Elcometer 1720, 250µm (10mil) metal strip for ASTM D2486 Standard, sample drip (2 station), 2 x glass sheet (4 station), 1 x specimen holding frame (2 station), 2 frame (4 station), set of 3 tools for instrument set up, 3 x mains leads (UK, EUR at	2 x specimen holding

frame (4 station), 2 x glass sheet (4 station), 1 x specifien holding frame (2 station), 2 x specifien holding frame (4 station), set of 3 tools for instrument set up, 3 x mains leads (UK, EUR and US) and operating instructions. Elcometer 1720 part numbers K1720M302 and K1720M304 also include a liquid dosing bottle, liquid delivery pipe and 2 liquid drain pipes. Tools are supplied separately, please order from the list on pages 60 - 61.

Scrub Test Panels are also available - see page 62 for more information



• Calibration Certificate available. To order as a separate item, add prefix QC to the Part Number (e.g. QCK1720M202 is the certificate for model K1720M202).

Elcometer 1720 Washability & Abrasion Testers

The Elcometer 1720 can undertake tests according to a wide range of different Standards and Test Methods by simply changing the abrasive tools. For more information on Standards, please see inside the Front Cover. Please select the required tools from the list on the following two pages. Samples can be tested in a combination of both wet and dry methods.



Tool 1: Wild Boar Brush

Wild boar hair brush and stainless steel brush holder. Total weight: 250g (8.82oz)

Part Number: KT001720P003





Tool 3: Sponge

Sponge and stainless steel brush holder, 337g (11.9oz). Total weight: 508g (17.92oz) Part Number: KT001720P005

STANDARDS





Tool 5: Sponge / Abrasive

Sponge & stainless steel holder abrasive pads - top and bottom & 76g (2.7oz) mass. Total Weight: 232g (8.12oz)

Part Number: KT001720P029

STANDARDS: ASTM D4213



Tool 7: Universal Material Clamp

Stainless steel holder allowing users to fix their own test sample or abrasive material. Ideal for abrasion and wear of labels, textiles, ink etc.

Part Number: KT001720P207



Tool 2: Nylon Brush

Nylon bristle brush, stainless steel brush holder and 177g (6.2oz) mass. Total weight: 454g (16.01oz)

Part Number: KT001720P030

STANDARDS: ASTM D2486

Tool 4: Sponge

Sponge and stainless steel brush holder, 337g (11.9oz) and 250g (8.8oz) mass to bring gross weight to 750g. Total weight: 750g (26.45oz)

Part Number: KT001720P073

STANDARDS: ASTM D3450



Tool 6: Abrasive

Aluminium holder, abrasive pads (x5). Total weight: 135g (4.76oz)

Part Number:

KT001720P036

STANDARDS:



Tool 8: Linear Abrader "Crockmeter"

This tool is ideal for testing abrasion on both curved and flat surfaces and for testing colour fastness of fabrics. Supplied with a removable stainless steel rod, test felt, textile fixing ring and a set of additional masses - 2x100g (3.5oz), 1x200g (7oz), 1x500g (17.6oz). Total weight (excluding masses): 200g (7oz)

Part Number: KT001720P074

STANDARDS:

ASTM F1319, ISO 105-X12, PSA D45 1010

Washability & Abrasion

Washability & Abrasion Testers



Tool 9: Linear Abrader

For testing the resistance to abrasion of automotive components, includes a felt disc of 10mm (0.4") diameter and 10mm (0.4") thick working under a mass of 400g (14.1oz). Total weight: 400g (14.11oz)

Part Number: KT001720P075

STANDARDS: GME 60269



Tool 9A: Linear Abrader

As Tool 9 but with 16mm (0.63") diameter felt wool disc. Total weight: 820g (28.9oz)

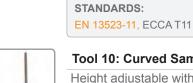
Part Number: KT001720P075-1



Elcometer 1720

Tool 9B: Linear Abrader

Felt holder for 16mm (0.63") diameter felt wool disc working under a mass of 900g (31.7oz) Total weight: 900g (31.74oz) KT001720P075-2 Part Number:



Tool 10: Curved Sample Tool

Height adjustable with an elbow joint for curved samples, this tool is ideal for testing abrasion resistance of both coatings and inks. Supplied with felt disc, rod for masses, 1x50g (1.75oz), 1x100g (3.5oz), 2x200g (7oz) and 2x500g (17.5oz) mass

Part Number: KT001720N003

STANDARDS: EN 60730-1-A

Accessories	
Part Number	Description
KT001720P004	Wild Boar Brush for Tool 1
KT001720P009	Nylon Brush for Tool 2
KT001720P006	Sponge (5) for Tools 3 & 4
KT001720P141	Sponge/Abrasive (5) for Tool 5
KT001720P037	Abrasive Pads (10) for Tool 6
KT001720P064	Abrasive Pads (100) for Tool 6
KT001720P051	Abrasive G 120 Sheets (4), for Tools 1 & 2
KT001720P008	25m Abrasive Roll for Tool 7
KT001720P062	Felt Disks (2) for Tool 10
KT001720N009	Non-Abrasive Scrub Medium - SC1
KT001720N002	Abrasive Scrub Medium - SC2
KT001720P016	50g Mass (To fit tools 1 - 8, 10)
KT001720P017	100g Mass (To fit tools 1 - 8, 10)
KT001720P018	200g Mass (To fit tools 1 - 8, 10)
KT001720P031	227g Mass (To fit tools 1 - 8, 10)
KT001720P019	500g Mass (To fit tools 1 - 8, 10)
KT001720P214	Glass Plate, 478 x 165mm
KT001720P012	ASTM Test Foil 250µm (10mils)
KT001720P013	10m Replacement Channel Gasket
K0004695M068	Scrub Test Panels - see page 62

Elcometer 4695



Fig 2. Typical failure without

- 6

Fig 1. Typical failure using shim per ASTM

D2486 Method A

Scrub Test Panels

In a typical scrub test, the coating is applied to the Leneta Scrub Test Panel at a specified film thickness, allowed to dry and then subjected to scrubbing with a straight-line scrub tester.

When used in accordance with ASTM D2486, Method A, a 10 mil shim is inserted under the panel to accelerate failure and thereby reduce testing time. The scrub resistance is the number of scrub cycles required to remove the coating to a specified end point.

Alternatively, the loss in weight is determined after a specified number of scrub resistance cycles, with calculation of equivalent loss in film thickness.

These Scrub Test Panels are ideal for use with the Elcometer 1720 Washability & Abrasion Testers, see pages 56 - 61.

Technical Specification						
Part Number Box	Case	Description	Chart Dir mm	mensions inches	Quantity per Box	Boxes per Case
K0004695M068	K0004695M268	Leneta Scrub Test Panel P121-10N	165 x 432	61/2 x 17	100	5
K0004695M069	K0004695M269	Leneta Scrub Test Panel P122-10N	165 x 432	61/2 x 17	100	5

Accessories KT001720P012 ASTM Test Foil 250µm (10mils)

Taber® Linear Abrasers

Whatever your product, be it curved, round, big or small, the Linear Abraser from Taber[®] can test it all. Using a free floating head to follow the contours of the sample, the Taber[®] 5750 is the ideal abrasion tester for flat or curved surfaces. It may also be used as a scratch tool, using the scratch kit accessory.

Abrasion media, length of stroke, load and speed of stroke can all be user defined to meet specific requirements.

The Linear Abraser uses a range of WearasersTM. The size and shape of a pencil eraser, the WearaserTM uses the same high quality Taber[®] abrasive media as used on the Taber[®] Rotary Abrasers, simulating real-life wear conditions.

Features:

- Stroke lengths of 12.7, 25, 76 and 102mm (0.5, 1.0, 3.0 and 4.0")
- Variable stroke speed from 2 75 cycles per minute
- Preset stroke speed buttons for 2, 15, 25, 30, 40 and 60 cycles per minute
- Variable load from 350 2100g (12.4 74.1oz) with optional weights
- Stainless steel Wearaser™ holder (Collet) for use with vitrified or resilient Wearasers™
- Laser alignment guide

Elcometer 5750





STANDARDS:

AATCC Method 8, ASTM D 2197, ASTM D 5178, ASTM D 6279, ASTM F1319, ISO 105-X12, JIS L 0849

Technical Specification

Part Number	Description
ST985750	Elcometer Taber [®] 5750 Linear Abraser (230V/115V, 50/60Hz)
Dimensions	208 x 228 x 279mm (20 x 9 x 11")
Weight	10kg (22lb)
Packing List	Elcometer Taber [®] 5750 Linear Abraser, Wearaser™ Collet and Spine Shaft, 3 x 250g (8.82oz) discs, 10 x CS-10 Wearasers™, 5 x H-18 Wearasers™, power cords (230V and 115V), allen key, Wearaser™ depth tool gauge, 50 x S-14 refacing strips, hand brush and operating instructions

Accessories

Part Number	Description	Abrasive Action	Composition
ST130684	CS-10F Resilient Wearaser™ (pack of 10)	Very Mild	Rubber and Abrasive Grain
ST130685	CS-10 Resilient Wearaser™ (pack of 10)	Mild	Rubber and Abrasive Grain
ST130686	CS-17 Resilient Wearaser™ (pack of 10)	Harsh	Rubber and Abrasive Grain
ST130681	H-18 Non-resilient Wearaser™ (pack of 5)	Medium, Coarse	Vitrified Clay
ST130682	H-22 Non-resilient Wearaser™ (pack of 5)	Very Coarse	Vitrified Clay
ST131852	Wearaser™ Holder (collet) Kit - Aluminium		
ST131852-1	Wearaser™ Holder (collet) Kit - Plastic		
ST130570	Crockmeter Kit (includes finger, clamp ring a	nd cloths)	

Elcometer 5135 & 5155





Taber[®] Rotary Abrasers

Used primarily in the testing of ceramics, plastics, textiles, metals, leather, rubber and painted, lacquered and electroplated surfaces, accelerated wear test procedures have also been written into many test specifications including ASTM, ISO, TAPPI and DIN - as well as automotive manufacturing procedures around the world.

The Taber[®] Rotary Abraser is an industry standard used in the wear and durability testing and is available with either a single test head or dual testing heads, which allows the user to test two different or identical materials simultaneously.

Choose from a wide variety of abrading wheels and abraser accessories to simulate real-life wear conditions,

Features :

- Platform speeds 60 and 72rpm
- · Balanced, calibrated arms and wheel mounts
- · Vacuum system with precision height adjustment
- Sealed aluminium housing with membrane control panel and digital display

STANDARDS:

ANSI INCITS 322, AS/NZS 1580.403.2, AS/NZS 4266.2, ASTM C1353, ASTM C217, ASTM C241, ASTM C501, ASTM D1044, ASTM D388, ASTM D3884, ASTM D4060, ASTM D6037, ASTM D-7255, ASTM F1478, ASTM F1978, ASTM F362, ASTM F 510, BS 5599, DIN 52347, DIN 53109, DIN 53754, DIN 53799, DIN 68861-2, ECCA T16, EN 13329, EN 13523-16, EN 14323, EN 14327, EN 14354, EN 14431, EN 14688, EN 14864, EN 1504-2, EN 438-2, EN 660-2, EN 13696, FORD BN108-02, GM9515P, ISO 10074, ISO 14656, ISO 24338, ISO 3537, ISO 4586-2, ISO 5470-1, ISO 7784-1, ISO 7784-2, ISO 9352, JIS A 1453, JIS H 8503, JIS K 5600-5-8, JIS K 5600-5-9, JIS K 6404-22, JIS K 6902, JIS K 7205, NEMA LD 3, NF Q03-055, SAE J 1530, SAE J 1847, SAE J 365, SAE J 948, SIS 923509, SS 923509, TAPPI T 476, UNE 135203-1, UNE 48250, UNE 56842, UNE 56863, UNE 57095

Technical Specification

Part Number		Description		
UK/EUR 230V	US 115V			
ST985135-2	ST985135-1	Elcometer Taber [®] 5135 Single Head Abraser		
ST985155-2	ST985155-1	Elcometer Taber [®] 5155 Dual Head Abraser		
Dimensions & Weights		Elcometer Taber® 5135:	279 x 406 x 279mm (11 x 16 x 11"), 19.50kg (43lb)	
		Elcometer Taber® 5155:	482 x 355 x 279mm (19 x 14 x 11"), 31.75kg (70lb)	
		Vacuum unit:	279 x 279 x 610mm (11 x 11 x 24"),10.00kg (22lb)	
Packing List		Elcometer Taber [®] Abraser, auxiliary weights - 1 x 500g (17.64oz) load and 1 x 1000g (35.27oz) load, specimen holder 109.2mm (4.3") O/D (E-100-125), holding down ring (E-100-101), 100 x refacing discs (S-11), Calibrase [®] Wheel set (CS-10), Calibrade [®] Wheel set (H-18), vacuum unit with suction hose, round brush and operating instructions		



For the complete range of Abrading Accessories, see pages 65 - 67

Abrading Wheels

Taber[®] Abrading Wheels are available in five levels of abrasiveness to suit a wide range of material testing applications.

Wool, felt or plain rubber wheels test delicate materials or abrasiveness of materials such as dental powders.

Wheels featuring abrasive particles in a resilient matrix of rubber or a hard matrix of vitrified clay are suitable for stiffer materials.

- Calibrase® : resilient abrasive wheel rubber and aluminium oxide
- Calibrade[®]: a non-resilient abrasive wheel vitrified clay and silicon carbide
- Plain Rubber: contains no abrasive particles unless used with sandpaper strips
- *Tungsten Carbide*: severe cutting and tearing action with helical teeth for use on resilient materials such as rubber, leather and floor coverings

Technical Specification

Elcometer 5135 and 5155 Taber[®] Rotary Abrasers (2 wheel set)

Part Number	Description	Abrasive Action	Composition
ST125319	CS-5 Resilient Wheel (Pack of 2)	None	Wool Felt
ST125321	CS-10F Resilient Wheel (Pack of 2)	Very Mild	Rubber and Abrasive Grain
ST125320	CS-10 Resilient Wheel (Pack of 2)	Mild	Rubber and Abrasive Grain
ST125322	CS-17 Resilient Wheel (Pack of 2)	Harsh	Rubber and Abrasive Grain
ST125345	S-35 Non-resilient Wheel (Pack of 2)	Severe Cutting	Tungsten Carbide
ST125323	H-10 Non-resilient Wheel (Pack of 2)	Coarse	Vitrified Clay
ST125324	H-18 Non-resilient Wheel (Pack of 2)	Medium, Coarse	Vitrified Clay
ST125325	H-22 Non-resilient Wheel (Pack of 2)	Very Coarse	Vitrified Clay
ST125326	H-38 Non-resilient Wheel (Pack of 2)	Very Fine, Hard	Vitrified Clay
ST125344	CS-0, S-32 Resilient Wheel (Pack of 2)	Very Mild	Non-Abrasive Rubber
ST125564	Sand Paper Strips for use with CS-0,S-42	Medium	Sand Paper Strips (pack of 100)
ST121124	Sand Paper Strips for use with CS-0, S-42	Fine	Sand Paper Strips (pack of 100)

Elcometer 5135 & 5155



Elcometer 5135 & 5155 Taber

Taber® Rotary Abrasers

Accessories



Multi-Media Attachment

This attachment is used to recreate contact surface wear caused by liquids, fluids and powders. Measures the abrasivity of materials including paints, pigments, adhesives, sealants, pastes, additives etc.

If you require either the Elcometer Taber[®] 5135 or Taber[®] 5155 ready assembled with the Multi-Media Attachment, please contact Elcometer.

Part Number: ST985500



Sample Cutter

The Model 5000 Sample Cutter will cut a precise 106mm (4.2") circular sample with a 6.35mm (0.25") centre hole to prepare your specimens for use with the Elcometer Taber[®] Abrasers.

An easy counter-clockwise cutting motion allows you to cut a variety of materials. Optional pads, which allow cutting thicknesses of 0.03mm (0.001") to 6.35mm (0.25"), are also available.

Part Number: ST985000



Grit Feeder Attachment

Provides a unique method to evaluate 3-body abrasion resistance on a variety of materials. Aluminium oxide grit particles are evenly distributed on to the specimen wear path and pass under a pair of leather wheels. This loose grit acts as an abradant aiding the action that contributes to the physical breakdown of materials.

The Abraser Vacuum is attached to the grit feeder and continuously removes both abraded material and used grit.

The Grit distributor and vacuum removal nozzle heights are adjusted using a thumbscrew.

Two versions are available, Model 155 and Model 255. The Model 155 uses an alignment guide screw to set the position of the instrument. An alignment block is incorporated into the base of Model 255, to ensure the correct location of the grit feeder in relation to the Abraser.

Both models are supplied complete with:

- S-39 Leather wheel set
- S-38 Standardisation Plates
- S-41 #240 Aluminium oxide
- Alignment guide and mounting hardware

Part Number: ST980503-1	Model 155
Part Number: ST980503-2	Model 255

Taber® Rotary Abrasers

Quiet Cabinet

Comprising an upper and lower unit, this solid wood cabinet is suitable for use in a laboratory environment and achieves an approximate 20% reduction in operating sound level.

The top cabinet provides a convenient, dust-free work space for the Abraser and features a Plexiglas[®] viewing window to monitor testing and removable front for easy transfer of the Abraser in and out of the cabinet.

The base cabinet holds the Abraser Vacuum Unit and includes an inbuilt exhaust system for effective air circulation.

Both cabinets offer ample room to store test specimens, supplies and accessories. The Quiet Cabinet can be purchased as a complete unit or the top and base separately. The lower cabinet exhaust system is available for 230V/50Hz or 115V/60Hz.

Technical Specification

Part Number	Description
ST129497	Complete 230V - both upper and base cabinets
ST128372	Complete 115V - both upper and base cabinets
ST129498	Base unit only 230V - includes vacuum unit
ST128371	Base unit only 115V - includes vacuum unit
ST128370	Upper unit only - work space and viewing window

Calibration Verification Kit

A cost effective method that enables users to verify that an instrument is in calibration, or requires attention. Each kit is individually calibrated providing a reliable check system.

Kit allows you to verify:

- Longitudinal alignment of abraser arm
- Transverse alignment of abraser arm
- Wheel tracking and wear pattern
- Bearing integrity (tracking pattern compliance)
- Vacuum nozzle orifice size
- Minimum vacuum nozzle suction force
- S-30 Weartrac precision wheels (x1 set)

Technical Specification

Supplied complete with:

- S-45 Wheel tracking cards (x15)
- Vacuum nozzle suction and • orifice gauge
- Vacuum nozzle O-ring
- Dual unit vacuum plug
- Taber[®] Abraser clean-up hose



Elcometer 5135 & 5155







ELCOMETER 1720 ABRASION & WASHABILITY TESTER

Repeatable and reproducible test results, time after time

From viscosity to film application, abrasion and washability to coating thickness; Elcometer's range of high quality instruments ensure accurate, repeatable and reproducible test results, every time.





A wide range of flow, dip & Zahn cups together with our rotational & Krebs viscometers accurately measure the viscosity of coatings, inks, adhesives and pastes.

See page 7

Film Application

elcor



Our range of manual & automatic film applicators ensure smooth, reproducible, accurate and reliable application of a wide range of coatings & product samples.

Wet & Dry Abrasion



From coatings and inks to paper and clothing materials our abrasion testers are ideal for testing abrasion, washability and resistance of a wide range of materials.

Coating Thickness



Up to 40% faster than other coating thickness gauges, the new Elcometer 456 provides you with accurate and repeatable readings. Integral & separate probes available.

See page 31

See page 55



Hardness & Scratch Resistance

Hardness can be defined as a material's resistance to permanent deformation. In the coatings industry, hardness measurement can be used to determine the resistance of the coating to scratching from general wear and tear and also if a coating is fully cured.

Hardness can be defined as a material's resistance to permanent deformation.

The term "Hardness" is used to refer to different properties of material, specifically:

- Resistance to scratch and wear
- Resistance to penetration/indentation

Depending on the requirements, there are various methods for testing hardness. Some are dedicated to characterise coatings and others are more suitable for testing bulk materials such as metals, plastics, rubber or elastomers.

Resistance to Scratch and Wear Method:

To assess a coating's resistance to scratch there are a number of different instruments that can be used:

- Pencil Hardness Tester marking
- Sclerometer scratch
- Clemen Apparatus scratch/indentation
- Scratching and Shearing Instrument scratch

Resistance to Indentation Method:

There are many instruments available to assess the resistance to penetration. For coatings in particular, there are three common methods where the depth of penetration of a weighted tool is used to show the coating's resistance to penetration:

- Buchholz
- Barcol
- Shore

Elcometer 3080





STANDARDS: ASTM D 3363, BS 3900-E19, ECCA T4, EN 13523-4, ISO 15184, JIS K 5600-5-4

Pencil Hardness Tester

This is a simple and effective technique to evaluate the hardness of many coatings.

The pencil lead, prepared beforehand by using the special pencil sharpener and rubbing it on fine abrasive paper (400 grade), is maintained at an angle of 45° and pushed with uniform pressure on to the sample, leaving either a superficial trace or causing destruction down to the substrate.

The Elcometer 3080 Pencil Hardness Tester is supplied complete with stand and a series of 14 pencils, ranging from 6B to 6H hardness values.

Technical Specification

Part Number	Description
K0003080M003	Elcometer 3080 6B to 6H Pencil Hardness Tester with Stand
Dimensions	330 x 280 x 330mm (13 x 11 x 13")
Weight	1kg (2.2lb)
Packing List	Set of 14 pencils - 6B to 6H, x 2 pencil sharpeners, abrasive paper block, storage stand, operating instructions

Accessories			
Part Number	Description	Part Number	Description
T99923042-1	12 Hardness Pencils (6B)	T99923042-8	12 Hardness Pencils (F)
T99923042-2	12 Hardness Pencils (5B)	T99923042-9	12 Hardness Pencils (H)
T99923042-3	12 Hardness Pencils (4B)	T99923042-10	12 Hardness Pencils (2H)
T99923042-4	12 Hardness Pencils (3B)	T99923042-11	12 Hardness Pencils (3H)
T99923042-5	12 Hardness Pencils (2B)	T99923042-12	12 Hardness Pencils (4H)
T99923042-6	12 Hardness Pencils (B)	T99923042-13	12 Hardness Pencils (5H)
T99923042-7	12 Hardness Pencils (HB)	T99923042-14	12 Hardness Pencils (6H)
T99923039	Set of 14 Pencils (6B to 6H)		
T501190451	Pencil Sharpener (6H to 2B)		
T501190452	Pencil Sharpener (3B to 6B)		

Pencil Hardness Tester

The pencil hardness test, also referred to as the Wolff-Wilborn test, uses the varying hardness values of graphite pencils to evaluate a coating's hardness.

The Elcometer 501 has been designed to ensure that the cylindrical pencil lead is maintained at a constant angle of 45° and exerts a force of 7.5N (1.68lbF).

The pencil lead, prepared beforehand using the special sharpener and abrasive paper, is inserted into the Elcometer 501 and pushed over the smooth, flat coated surface. The lowest hardness value of the pencil which marks the coating determines the coating's hardness rating.

Elcometer 501





STANDARDS: ASTM D 3363, BS 3900-E19, ECCA T4, EN 13523-4, ISO 15184, JIS K 5600-5-4

Technical Specification		С
Part Number	Description	Certificate
H5011	Elcometer 501 Pencil Hardness Tester	0
Dimensions (with Pencils)	130 x 130 x 50mm (5 x 5 x 2")	
Weight	2.1kg (4lb)	
Packing List	Elcometer 501 Pencil Hardness Tester, pencil set (14 pencils, grades 6B - 6H), positioning block, 2 x pencil sharpener, abrasive paper block, carry case and op instructions	erating

Accessories			
Part Number	Description	Part Number	Description
T99923042-1	12 Hardness Pencils (6B)	T99923042-8	12 Hardness Pencils (F)
T99923042-2	12 Hardness Pencils (5B)	T99923042-9	12 Hardness Pencils (H)
T99923042-3	12 Hardness Pencils (4B)	T99923042-10	12 Hardness Pencils (2H)
T99923042-4	12 Hardness Pencils (3B)	T99923042-11	12 Hardness Pencils (3H)
T99923042-5	12 Hardness Pencils (2B)	T99923042-12	12 Hardness Pencils (4H)
T99923042-6	12 Hardness Pencils (B)	T99923042-13	12 Hardness Pencils (5H)
T99923042-7	12 Hardness Pencils (HB)	T99923042-14	12 Hardness Pencils (6H)
T99923039	Set of 14 Pencils (6B to 6H)		
T501190451	Pencil Sharpener (6H to 2B)		
T501190452	Pencil Sharpener (3B to 6B)		

• Calibration Certificate available. To order as a separate item, add prefix QC to the Part Number (e.g. QCH501----1 is the certificate for model H501----1).

Elcometer 3086





STANDARDS: ASTM D 3363, BS 3900-E19, ECCA T4, EN 13523-4, ISO 15184, JIS K 5600-5-4

Motorised Pencil Hardness Tester

Traditional pencil hardness testers can be limited in their reproducibility and repeatability by two key factors; the uniformity of the carriage speed and the variation of the applied force by the user as the manual tester is moved across the coating.

The Elcometer 3086 Motorised Pencil Hardness Tester, using the same test methods and principles as the Elcometer 501 pencil hardness tester, removes both of these variables by being fully independent. The internal motor drives the unit at a constant, uniform speed across the coated surface, exerting a fixed, user determined force between 0 - 10N (0 - 2.25lbF).

Using the pencil lead holder, pencil leads of varying hardness values can be quickly interchanged to determine a coating's hardness rating.

Manufactured from anodised aluminium, the Elcometer 3086 can travel forwards (chip method) or backwards (indentation method), as required.

Technical Spec	cification			С
Part Number			Description	Certificate
UK 240V	EUR 220V	US 110V		
K0UK3086M001	K0003086M001	K0US3086M001	Elcometer 3086 Motorised Pencil Hardness Tester	0
Dimensions	280 x 140 x 240m	nm (11 x 5.5 x 9.4")		
Weight	3.8kg (8.4lb)			
Packing list		ead holder, lead set ve paper and operat	(14 packs of leads, grades 6H to 6B), positioning block ting instructions	, abrasive

Accessories			
Part Number	Description	Part Number	Description
KT003084P220	Spare Metal Lead Holder		
KT003084P001	12 Hardness Leads (6B)	KT003084P008	12 Hardness Leads (F)
KT003084P002	12 Hardness Leads (5B)	KT003084P009	12 Hardness Leads (H)
KT003084P003	12 Hardness Leads (4B)	KT003084P010	12 Hardness Leads (2H)
KT003084P004	12 Hardness Leads (3B)	KT003084P011	10 Hardness Leads (3H)
KT003084P005	12 Hardness Leads (2B)	KT003084P012	10 Hardness Leads (4H)
KT003084P006	12 Hardness Leads (B)	KT003084P013	10 Hardness Leads (5H)
KT003084P007	12 Hardness Leads (HB)	KT003084P014	10 Hardness Leads (6H)

• Calibration Certificate available. To order as a separate item, add prefix QC to the Part Number (e.g. QCK0003086M001 is the certificate for model K0003086M001).

Sclerometer Hardness Tester

The Elcometer 3092 tests the hardness of a coating by moving a Tungsten Carbide Tip over the coating with predetermined force.

The body of the instrument contains a cursor fitted with a screw lock and a round tip, compressed by one of the four springs corresponding to the four printed scales:

 Grey spring: 	0-3N (0.671lbF)
----------------------------------	-----------------

- *Red spring:* 0-10N (2.248lbF)
- Blue spring: 0-20N (4.49lbF)
- Green spring: 0-30N (6.74lbF)

The spring force can be set by the "collar"; compressing the spring increases the force with which the tip is pushed on to the surface of the test piece. By making short, straight movements while gradually increasing the load, the user can observe the force at which the tip leaves a mark or destroys the coating.

Each Elcometer 3092 is supplied in a case with a 0.75mm (0.03") diameter tungsten carbide tip and 3 springs (grey, red and blue). An optional green spring of 0 - 30N is also available.

Elcometer 3092






STANDARDS: AS 3894.4, EN 438-2, ISO 4586-2

Technical Specificati	ion
Part Number	Description
K0003092M201	Elcometer 3092 Sclerometer Hardness Testers - 3 ranges
Dimensions	165 x 24 x 16mm (6.5 x 1 x 0.6")
Weight	370g (13oz)
Packing List	Elcometer 3092 Sclerometer, tool with 0.75mm (0.03") diameter tungsten carbide tip, 3 springs (grey, red and blue), carry case and operating instructions

Part Number	Description
KT003092P001	0.5mm (0.02") Tungsten Carbide Tip
KT003092P002	0.75mm (0.03") Tungsten Carbide Tip
KT003092P003	1.0mm (0.04") Tungsten Carbide Tip
KT003092P008	90° Diamond Point Cone, 90µm (3.54mils) Radius - ISO Type
KT003092P004	Grey Spring 0 - 3N (0 - 0.67lbF)
KT003092P005	Red Spring 0 - 10N (0 - 2.248lbF)
KT003092P006	Blue Spring 0 - 20N (0 - 4.49lbF)
KT003092P007	Green Spring 0 - 30N (0 - 6.74lbF)

Elcometer 3000





STANDARDS: AS/NZS 1580.403.1, BS 3900-E2, DIN 53799, ECCA T12, EN 13523-12, ISO 1518-1:2011, JIS K 5600-5-5

Manual Clemen Unit

The Elcometer 3000 Clemen Unit is a robust and simple-to-use instrument for evaluation of the resistance to scratching of a coated surface. The sample can be metal, wood, glass, plastic or other hard materials.

A tool is fitted with an hemispherical end of 1mm (0.04") diameter (standard), lowered gradually on to the surface of the sample which is then pulled linearly 60mm (2.36").

As the sample is pulled the tool lowers automatically on to the sample, moves along it and gently rises up.

Depending on the load applied, varying degrees of penetration of the tool into the coating are observed - from a superficial trace to total destruction.

Motorised Clemen Unit

To ensure consistent, repeatable and reproduceable tests, not affected by human variation in speed etc. the Motorised Clemen Unit automatically brings the tool gently in contact with the sample, moves across the coating and then gently lifts it with the automatic Start/Stop function. The contact of the tool with the metallic substrate is indicated by a lamp and voltmeter.

Elcometer offer a range of cutting tools, please see Accessories below.

Technical Specific	cation	С
Part Number	Description	Certificate
K0003000M001	Elcometer 3000 Manual Clemen Unit	0
K0003000M003	Elcometer 3000 Motorised Clemen Unit (UK 240V / EUR 220V)	0
K0US3000M003	Elcometer 3000 Motorised Clemen Unit (US 110V)	0
Min Sample Width	75mm (2.95") Variable Load 0 - 500g (176.4oz)	
Dimensions	Manual: 410 x 200 x 155mm (16.1 x 7.9 x 6.1"), Motorised: 460 x 280 x 330mm (18 x 11 x 7	3")
Weight	Manual: 6kg (13.2lb), Motorised: 20kg (44lb)	
Packing List	Elcometer 3000 Manual, 1kg (35.27oz) weight,1mm (0.04") ball tool and operating instruction Elcometer 3000 Motorised, 1kg (35.27oz) x 4 weights, 1mm (0.04") ball tool and operating instructions	ons
Accessories		
Part Number	Description	
KT003000P021	1mm (0.04") Ball Tool in Tungsten Carbide	
KT003000N001	2mm (0.08") Cutting Tool in Tungsten Carbide	
KT003000N013	VW Cutting Tool	
KT003000N002	1cm ² (0.15 inch ²) Rubber Tool (to be used as a guide to the dryness of a sample)	
KT003000N015	Adjustment Kit to test from 5 to 20mm (0.02 to 0.8")	
KT007210M001	Illuminated Microscope (x30)	
KT003025P007	Magnifier (x10)	

• Calibration Certificate available. To order as a separate item, add prefix QC to the Part Number (e.g. QCK0003000M003 is the certificate for model K0003000M003).

Scratch/Shear Tester

The Elcometer 3025 is a motorised device to test the resistance of many materials to scratching, shearing, gouging, marring, scraping and engraving. This portable instrument tests materials up to 12.7mm $\binom{1}{2}$ thick by 101mm (4") square or round.

The height of the scale beam is adjusted by the user to match the thickness of the sample. The tool, a conical diamond tip, is then placed on the sample and the instrument is activated by the user with the On/Off switch.

The tip leaves a trace mark and the extent of this, in relation to the load used, indicates the degree of hardness. The turntable rotates at a constant 5rpm to ensure repeatability and reproducibility of tests. By changing the load on the tool, from 0 - 1000g (0 - 2.2lb), the sample's resistance to deformation can be evaluated.

Sample Cutter

The Sample Cutter cuts precise 106mm (4.2") circular samples with a 6.35mm (0.25") centre hole to prepare specimens for use with the Taber® Abrasers.


An easy counter-clockwise cutting motion allows the user to cut a variety of materials. Optional pads allowing cutting thicknesses of 0.03mm (0.001"), 4.74mm (0.187") and 6.35mm (0.25") are available.

Part Number			Description	
UK 240V	EUR 220V	US 110V		
K0UK3025M001	K0003025M001	K0US3025M001	Elcometer 3025 Scratch/Shear Tester	
Dimensions	445 x 190 x 150m	ım (17 x 7.8 x 6")		
Weight	6.8kg (14.9lb)			
Packing List	Elcometer 3025 a	nd operating instruc	tions	

Part Number	Description
ST985000	Sample Cutter
ST131569	Sample Cutter Upper Pad – 4.74mm (0.187")
ST131570	Sample Cutter Upper Pad – 6.36mm (0.250")
KT003025P007	Magnifier (x10)

Elcometer 3025





STANDARDS: EN 438-2, ISO 4586-2

Elcometer 3095



STANDARDS: BS 3900-E9, DIN 53153, ISO 2815, NF T30-052

Buchholz Hardness Tester

Measuring a coating's hardness using the indentation method, the Elcometer 3095 Buchholz Hardness Tester consists of a bevelled disc indenting tool which is fitted into a stainless steel block exerting a constant test load of 500g (17.6oz).

The gauge is placed on to the coating for 30 seconds and then removed after 30 seconds. The length of any subsequent indentation in the coating is measured using the graduated microscope.

The result is expressed as units of Buchholz Indentation Resistance using the scale printed in the operating instructions (see below).

Technical Spec	fication	С
Part Number	Description	Certificate
K0003095M001	Elcometer 3095 Buchholz Hardness Tester	0
Dimensions	360 x 310 x 120mm (14.2 x 12.2 x 4.7")	
Weight	2.9kg (6.4lb)	
Packing List	Elcometer 3095 Buchholz Hardness Tester, indentation tool with bevelled disc and two pin adjusting shim, x20 illuminated microscope, indentation locator template, hexagor plastic carry case and operating instructions	
Accessories		
Part Number	Description	

Part Number	Description
KT003095P001	Spare Pin Supports (x2)
KT003095P002	Bevelled Hardened Steel Disc Indenter

				z Hardness		
Indentation Length		Indentation Resistance		ntation pth	Minimum coating thickness for which a measurement is valid	
μm	mm		μm	mils	μm	mils
20	0.8	125	5	0.2	15	0.59
21	0.85	118	6	0.24	20	0.79
23	0.9	111	7	0.28	20	0.79
24	0.95	105	7	0.28	20	0.79
25	1.0	100	8	0.31	20	0.79
38	1.05	95	9	0.35	20	0.79
28	1.1	91	10	0.39	20	0.79
29	1.15	87	11	0.43	25	1
30	1.2	83	12	0.47	25	1
33	1.3	77	14	0.55	25	1
35	1.4	71	16	0.63	30	1.18
38	1.5	67	18	0.71	30	1.18
41	1.6	63	21	0.83	35	1.38
43	1.7	59	24	0.94	35	1.38

• Calibration Certificate available. To order as a separate item, add prefix QC to the Part Number (e.g. QCK0003095M001 is the certificate for model K0003095M001).

Elcometer 3101

Barcol Impressor Hardness Tester

These easy to use hardness testers are ideal for testing the hardness of soft metals, plastics, fibreglass and leather.

Making sure the indenter point is perpendicular to the surface being tested, the instrument is placed on to the sample and a light pressure is exerted against the instrument driving the spring-loaded indenter point into the material. The hardness reading is instantly indicated on the dial.

There are three models in the range:

- Elcometer 3101/1 Model 934-1: for soft metals such as aluminum and its alloys, brass, copper, and some of the harder plastics and fiberglass. This unit meets ASTM Standard D2583.
 Elcometer 3101/2 Model 935: for softer plastics and very soft metals
 Elcometer 3101/3 Model 936: for extremely soft materials such as lead, linoleum
- and leather

To ensure the Barcol Hardness Tester is in calibration, a number of Standard Test Discs are available. Please select the appropriate Test Disc from the list of Accessories below to supplement the disc supplied.

30 - 20 -

STANDARDS: AS 3894.4, ASTM B 648, ASTM D 2583, NF P38-501

All results are recorded in Barcol Units (BU).

Technical Specification	on
Part Number	Description
K0003101M001ª	Elcometer 3101/1 Barcol Hardness Tester Type 934/1 at 25-150 Brinell Hardness
K0003101M002 ^b	Elcometer 3101/2 Barcol Hardness Tester Type 935 at 50-100 Rockwell
K0003101M003°	Elcometer 3101/3 Barcol Hardness Tester Type 936
Dimensions	152 x 106 x 50mm (6 x 4 x 2")
Weight	900g (2lb)
Packing List	Elcometer 3101, adjusting spanner, 2 x indenting points, appropriate standard test disc and operating instructions

Accessories

Part Number	Description	
KT003101P001	Spare Indenter point for Elcon	neter 3101/1 and Elcometer 3101/2
KT003101P006	Spare Indenter point for Elcon	neter 3101/3
KT003101P202	Standard Test Disc 934-1;	87 - 89 BU (Pack of 1)
KT003101P002	Certified Test Disc 934-1;	87 - 89 BU (Pack of 5)
KT003101P203	Standard Test Disc 934-1;	43 - 48 BU (Pack of 1)
KT003101P003	Certified Test Disc 934-1;	43 - 48 BU (Pack of 5)
KT003101P204	Standard Test Disc 935;	87 - 89 BU (Pack of 1)
KT003101P004	Certified Test Disc 935;	87 - 89 BU (Pack of 5)
KT003101P205	Standard Test Disc 936;	48 - 50 BU (Pack of 1)
KT003101P005	Certified Test Disc 936;	48 - 50 BU (Pack of 5)

^a Supplied with Standard Test Disc 934-1; 43 - 48 BU, Standard Test Disc 934-1; 87 - 89 BU

^b Supplied with Standard Test Disc 935; 87 - 89 BU

[°] Supplied with Standard Test Disc 936; 48 - 50 BU

Elcometer 3120





STANDARDS: ASTM D 2240, BS 7442-3.2, DIN 53505, FIAT 50411, ISO 868, ISO 7267-2, NF T51-123, NF T 51-174

... • •

Shore Durometer

The Elcometer 3120 range of durometers is widely used to test the hardness of soft materials. A round point indents the material under a fixed force spring and the hardness is displayed on the dial in Shore Hardness Units.

The instrument can be either hand-held or fitted to an optional stand for increased repeatability.

Note: The Elcometer 3120 range of Shore Durometers encompasses a number of hardness values. Please refer to the table below.

Technical Specif	ication		C
Part Number Without Certificate	With Certificate	Description	Certificate
K0003120M001	K0003120M015	Elcometer 3120 Shore Durometer A	0
K0003120M008	-	Elcometer 3120 Shore Durometer A with Max indicator	
-	K0003120M025	Elcometer 3120 Shore Durometer A with Max indicator and 12.5N weight	0
K0003120M005	K0003120M018	Elcometer 3120 Shore Durometer D	0
K0003120M009	-	Elcometer 3120 Shore Durometer D with Max indicator	
Dimensions		50 x 50 x 110mm (1.9 x 1.9 x 4.3")	
Weight		300g (10.58oz)	
Packing List	Elcometer Shore Du Durometers A and D	rometer and operating instructions. A Check Piece is supplied with Elcometer	Shore

Accessories

Part Number	Description
KT003120N002	Test Stand BS 61 II with 10N/12.5N Load for Shore A, B & O
KT003120N005	Test Stand BS 61 II with 50N Load & Control Ring for Shore D, C & DO

Material Rela	ative Hardness	Range		
	Soft		Medium	Hard \rightarrow
		Shore	A ASTM D2240, DIN 53505, ISO	868, ISO 7267-2
			Shore D ASTM D	02240, DIN 53505, ISO 868, ISO 7267-2

O Calibration Certificate available under the separate part number listed.

DIN Scratching Tool

The Elcometer 1538 has interchangeable carbide cutters for the preparation of specimens to be used for corrosion testing. Supplied complete with a 0.5mm (0.02") or 1mm (0.04") cutter.

A Renault-version of the tool with a blade adjustment device to ensure accurate settings, is also available.

Elcometer 1538



С

STANDARD: DIN 53167

Technical Specification


Part Number	Description	Certificate
K0001538M201	Elcometer 1538 DIN Scratching Tool with 1mm (0.04") Cutter - CASS Test	0
K0001538M202	Elcometer 1538 DIN Scratching Tool with 0.5mm (0.02") Cutter - Salt Spray Test	0
K0001538M004	Elcometer 1538 DIN Scratching Tool with 0.5mm (0.02") Cutter - Renault Version	0
K0001538M005	Elcometer 1538 DIN Scratching Tool with 1mm (0.04") Cutter - Renault Version	0
Weight	113g (4oz)	
Packing List	Elcometer 1538 DIN Scratching Tool, hexagonal wrench, cutter, storage case, operating	instructions

Accessories	
Part Number	Description
KT001538N002	Spare 0.5mm (0.02") Cutter
KT001538N001	Spare 1mm (0.04") Cutter

• Calibration Certificate available. To order as a separate item, add prefix QC to the Part Number (e.g. QCK0001538M201 is the certificate for model K0001538M201).

Elcometer 1537





STANDARDS: BS 7479, EN 22063, ISO 2063, ISO 7253, ISO 9227, NF A91-124

ISO Scratching Tool

The Elcometer 1537 ISO Scratching Tool is a simple but effective instrument which is used to scratch the surface of samples in preparation for adhesion, salt spray and corrosion tests. The tool is held horizontally and pulled across the sample to produce the scratch.

The Elcometer 1537 has a tungsten carbide blade which is set to give a 90° cutting angle with a 75° cutting edge.

Certificate of Conformity available upon request.

Technical Specificat	ion
Part Number	Description
K0001537M001	Elcometer 1537 ISO Scratching Tool
Dimensions	200 x 45 x 20mm (7.8 x 1.7 x 0.8")
Weight	100g (3.5oz)
Packing List	Elcometer 1537 ISO Scratching Tool, storage case, operating instructions



Elasticity & Deformation

The performance of coatings when influenced by external stresses caused by stretching, bending or impact, determines their suitability for their designed application.

A coating designed for use in the coil coating industry, for example, should have the ability to stretch as the substrate is formed into its desired shape without damage.

Deformation or damage can reduce the protective quality and appearance of the coating including colour change, adhesion, gloss, etc.

A coating designed for industrial use should be able to withstand an acceptable level of impact during the life of the product.

In order to characterise a coating's performance to elongation and deformation, a number of repeatable and reproducible tests have been developed. Cylindrical & Conical Mandrel Bend Test A coated metal sheet is bent over a conical or cylindrical mandrel and any subsequent cracks, colour change, adhesion etc. of the coating are evaluated. Corresponding results, produced by decreasing mandrel sizes, indicate the degree of elasticity of the coating.

A conical mandrel allows the user to undertake fewer tests to achieve a similar result to cylindrical mandrels.

Cupping Test

A coated metal sheet is subjected to a gradual deformation by a polished die being pushed from beneath the coating - i.e. from the reverse side of the sheet.

Variable Impact Tests

There are two methods: either a weight with a punch attached falls on a coated metal sheet or a weight falls on to a punch which is resting on the coated metal sheet. In either test, the damage caused is observed and evaluated. These methods are used to identify how the coating performs under a rapid deformation process.

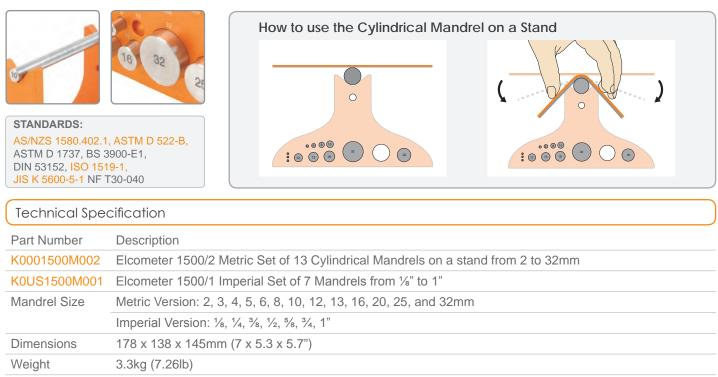
Elcometer 1500

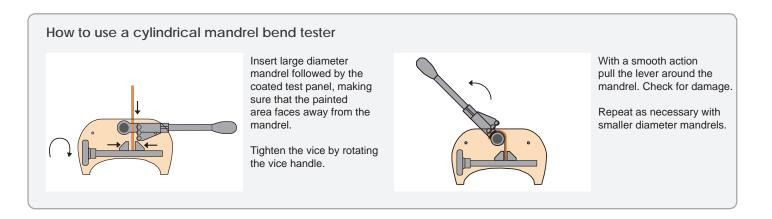


Cylindrical Mandrel on a Stand

The Elcometer 1500 is a simple instrument for determining the elasticity, adhesion and cracking of dry paint on flat specimens, consisting of a mandrel support which also serves as a test stand.

Coated metal sheets, maximum 150mm (5.9") in length x 100mm (3.93") wide, are manually and successively bent around mandrels of decreasing diameter until cracks appear.





Set of 7 mandrels (Elcometer 1500/1), Set of 13 mandrels (Elcometer 1500/2) and operating instructions

Packing List

Cylindrical Mandrel Bend Tester

The Elcometer 1506 is similar in use to the Elcometer 1510, being a very robust mechanical unit for determining the elasticity, adhesion and elongation properties of cured coatings on sheet metal.

The frame has a bending lever with height-adjustable rollers and a sliding vice for clamping the sample which means the test pieces are bent perfectly and regularly on decreasing mandrels until the desired effect can be observed.

The instrument can be adjusted to the diameter of the mandrel used as the mandrels are easily changed.

A wide range of metric and imperial mandrels are available. Mandrel sets or individual Mandrels should be ordered separately - please see accessories below.

Elcometer 1506





STANDARDS: AS/NZS 1580.402.1, ASTM D 522-B, ASTM D 1737, ISO 1519-2, JIS K 5600-5-1

Technical Specifi	cation		
Part Number	Description		
K1506M201	Elcometer 1506 Cylindrical Mano	drel Bend Tester	
Test Piece Width	Maximum: 64mm (2.5")		
Test Piece Length	Maximum: 80 to 100mm (3.15 to	3.93") depending on the size of t	he Mandrel used
Dimensions	320 x 135 x 130mm (12.6 x 5.3 x	(5.1")	
Weight	4.3kg (9.5lb)		
Packing List	Elcometer 1506 Cylindrical Mano	drel Bend Tester and operating ins	structions
Accessories			
KT001506P201	Elcometer 1506 Metric Mandrel	Set, 2 to 32mm (one of each of th	e Metric Mandrels below)
KTUS1506P201	Elcometer 1506 Imperial Mandrel Set, 1/8 to 1" (one of each of the Imperial Mandrels below)		
	Metric		Imperial
KT001506F002	2mm Mandrel	KTUS1506F022	1/8" Mandrel
KT001506F003	3mm Mandrel	KTUS1506F023	1/4" Mandrel
KT001506F004	4mm Mandrel	KTUS1506F024	3/8" Mandrel
KT001506F005	5mm Mandrel	KTUS1506F025	1/2" Mandrel
KT001506F006	6mm Mandrel	KTUS1506F026	5/8" Mandrel
KT001506F007	8mm Mandrel	KTUS1506F027	3/4" Mandrel
KT001506F014	10mm Mandrel	KTUS1506F028	1.0" Mandrel
KT001506F015	12mm Mandrel		
KT001506F016	13mm Mandrel		
KT001506F017	16mm Mandrel		
KT001506F018	19mm Mandrel		
KT001506F019	20mm Mandrel		
KT001506F020	25mm Mandrel		
KT001506F021	32mm Mandrel		

Elcometer 1510





STANDARDS: ASTM D 522-A, BS 3900-E11, ISO 6860

Conical Mandrel Bend Tester

The Elcometer 1510 Bend Tester is a mechanical tester used to determine the effects of bending on the elasticity, adhesion and elongation properties of cured coatings on sheet metal.

The frame has a bending lever with a roller which pivots on a steel conical mandrel with a diameter from 3.2 - 38.1mm (0.12 - 1.5"). A graduation indicates the mandrel diameter in both mm and inches.

The specimen can be bent on part of, or along, the entire length of the mandrel, and the results (cracks) corresponding to different test diameters can be observed in a single operation. This is ideal for use in conjunction with the cylindrical mandrel, as it identifies the stop point for more focused testing.

As the instrument is machined out of a solid block of steel, the particularly robust and rigid construction provides excellent resistance to wear and provides long service life. A large, sturdy anodised base, which can be permanently fixed to a workstation, ensures stability during testing.

Technical Specification		С
Part Number	Description	Certificate
K0001510M001	Elcometer 1510 Conical Mandrel Bend Tester	0
Diameter Range	3.2 - 38.1mm (0.1 x 1.5")	
Sample Size	180 x 100 x 0.8mm (7 x 4 x 0.03")	
Dimensions	325 x 350 x100mm (12.8 x 13.8 x 4")	
Weight	9kg (20lb)	
Packing List	Elcometer 1510 Conical Mandrel Bend Tester and operating instructions	

• Calibration Certificate available. To order as a separate item, add prefix QC to the Part Number (e.g. QCK0001510M001 is the certificate for model K0001510M001).

Cupping Tester

These robust and user-friendly instruments are used for assessing the cupping ability of coatings applied to metal sheets up to 1.2mm (0.05") thick.

The Elcometer 1620 has a 27mm (1.06") diameter hardened steel die in a clamping device and a 20mm (0.79") diameter punch. A hand-rotated crank and reduction drive moves the punch progressively into the sample.

The Elcometer 1620 has a digital gauge with an illuminated magnifier to accurately view the resultant damage and provides accurate readings of the cupping depth on an integrated gauge. Direct viewing of the fissures, cracks and tears in the coating of up to $10\mu m (0.4mil)$ can be viewed through the supplied x10 illuminated magnifying glass.

Elcometer 1620





STANDARDS:

BS 3900 E4, DIN 53156, DIN 53232, ECCA T6, EN 13523-6, ISO 1520, JIS K 5600-5-2, NBN T22-104, NF T30-019

Technical Specification		C)	
Part Number	Description	Gauge Type	Certificate
K0001620M004	Elcometer 1620/4 Manual Cupping Tester	Digital (mm, mils)	0
Dimensions	300 x 240 x 500mm (12 x 10 x 20")		
Weight	24kg (53lb)		
Packing List	Elcometer 1620 Cupping Tester, gauge, gauge glass with magnet and operating instructions	holder, zero setting sheet, illuminate	d 10x magnifying

• Calibration Certificate available. To order as a separate item, add prefix QC to the Part Number e.g. QCK0001620M002 is the certificate for model K0001620M002.

Elcometer 1615 Variable Impact Tester

This simple to use gauge is ideal for evaluating the resistance of a coating to impact (elongation, cracking or peeling), and is suitable for use on both direct and indirect test methods.


Direct: either a weight with a hemispherical punch attached falls on a coated metal sheet.

Indirect: a weight falls on to a hemispherical punch which is resting on the coated metal sheet.

The Elcometer 1615 Impact Tester comes as one universal assembly with the option of six different kits providing the functionality for various testing methods.

The base unit is common to all tests. Simply select the appropriate kit to meet your requirements, from pages 88 - 89.

The test specimen is fixed into position by the quick release clamp. The weight is lifted to the predetermined height and can be set by the adjustable collar device. The weight is then released and the resulting deformation is observed.



Integrated bubble level to ensure the tester is perpendicular for accurate results

Stop collar with 10 settings between 2mm and 15mm (0.08 and 0.60") to change the depth of impact when working in accordance with ISO Standards, supplied with Kits A, D and F

Heavy-duty, passivated base plate and anodised arm for long life

Elasticity & Deformation

Variable Impact Tester

Elcometer 1615

Variable Impact Tester Kits

The Elcometer 1615 Variable Impact Testers are designed to meet a wide range of National and International Standards. Simply select the appropriate kit from pages 88 - 89 and attach the punch, die and accessories to the base unit.

Interchangeable dies - enables the user to match the die to the size of the relevant punch to conform to the required Standard or method.

cometer

elcometer.c

Please see pages 88 - 89 for the list of available kits and page 90 for the full range of accessories.

STANDARDS:

ASTM D 2794, ASTM D 5420, AS/NZS 1580.406.1, BS 6496:1984, BS 3900-E13, ECCA T5, EN 12206-1:2004, EN 13523-5, ISO 6272:1993, ISO 6272-1, ISO 6272-2, JIS K 5600-5-3:1999, NF T30-017:1989

Technical Specification

119 a more 149

Part Number	Description
K0001615M201	Elcometer 1615 Impact Tester Universal Base Unit and Tube
Weight	10.6kg (23.34lb)
Dimensions	1460 x 200 x 165mm (57.5 x 8.0 x 6.5")
Packing List	Elcometer 1615 Impact Tester with passivated base, integrated bubble leveller, graduated tube, collar release mechanism and operating instructions

Elcometer 1615

Elcometer Impact Tester Kits

In order to test a sample in accordance with a specified standard, a number of kits have been created to provide a single Impact Tester which, by using the appropriate kit, allow the user to work in accordance with a wide range of National and International standards.



STANDARDS: ISO 6272:1993, EN 13523, JIS K 5600-5-3, DIN EN ISO 6272-1



STANDARDS: ASTM D 2794, BS EN ISO 6272-2, ISO 6272-2 :2002, Qualicoat



STANDARDS: ASTM D 2794, BS6496:1984, EN 12206-1

Kit	A	
_		

Part Number	Description	Certificate
KT001615KITA	Elcometer Impact Tester Kit A	0
Packing List	 Falling 1kg (2.2lb) weight with a 20mm (0.79") pur Stop collar Values: 2, 3, 4, 5, 6, 7, 8, 9, 10 & 15mm (0.08, 0.1 0.20, 0.24, 0.28, 0.31, 0.35, 0.39 & 0.60") 27mm (1.06") die with fixing screw Sample clamp with two fixing screws 3mm (0.12") and 4mm (0.15") hexagonal wrench 	2, 0.16,

Kit B

Part Number	Description	Certificate
KT001615KITB	Elcometer Impact Tester Kit B	0
Packing List	 Static indenter with 15.9mm (0.6") punch Falling 1kg (2.2lb) weight 12.7mm (0.5") punch 16.3mm (0.64") die with fixing screw 3mm (0.12") hexagonal wrench 	

Kit C

Part Number	Description	Certificate
KT001615KITC	Elcometer Impact Tester Kit C	0
Packing List	 Static indenter with 15.9mm (0.6") punch Falling 2lb (908g) weight 16.3mm (0.64") die with fixing screw 3mm (0.12") hexagonal wrench 	

O Calibration Certificate available. To order as a separate item, add prefix QC to the Part Number (e.g. QCKT001615KITC is the certificate for model KT001615KITC).

Elasticity & Deformation

Kit D

Part Number	Description	Certificate
KT001615KITD	Elcometer Impact Tester Kit D	0
Packing List	 Falling 1kg (2.2lb) weight with 20mm (0.79") punckey 27mm (1.06") die with fixing screw Stop collar Values: 2, 3, 4, 5, 6, 7, 8, 9, 10 & 15mm (0.08, 0.12 0.20, 0.24, 0.28, 0.31, 0.35, 0.39 & 0.60") Sample clamp with fixing screws, 3mm (0.12") and 4mm (0.15") hexagonal wrench 	·

Falling 400g (0.9lb) weight with 23mm (0.90") punch



STANDARDS: ISO 6272-1, BS EN ISO 6272-1, NF EN ISO 6272-1



STANDARDS: NF T30-017:1989

Certificate

Kit F

Kit E

Part Number

Packing List

KT001615KITE

Description

•

•

Elcometer Impact Tester Kit E

22mm (0.87") die with fixing screw

3mm (0.12") hexagonal wrench

Part Number	Description	Certificate
KT001615KITF	Elcometer Impact Tester Kit F	0
Packing List	 Falling 1kg (2.2lb) weight with a 20mm (0.79") pure Stop collar Values: 2, 3, 4, 5, 6, 7, 8, 9, 10 & 15mm (0.08, 0.12 0.20, 0.24, 0.28, 0.31, 0.35, 0.39 & 0.60") 27mm (1.06") die with fixing screw Sample clamp with two fixing screws 3mm (0.12") and 4mm (0.15") hexagonal wrench Static indenter with 15.9mm (0.6") punch Falling 1kg (2.2lb) weight 12.7mm (0.5") punch 16.3mm (0.64") die with fixing screw 	



STANDARDS: ASTM D 2794, BS EN ISO 6272, DIN EN ISO 6272-1, EN 13523-5, ISO 6272, Qualicoat 2006, SN EN ISO 6272-1

For a full range of kits, dies and other accessories to meet a wide range of National and International Standards see pages 88 - 90



O Calibration Certificate available. To order as a separate item, add prefix QC to the Part Number (e.g. QCKT001615KITF is the certificate for model KT001615KITF).

Elcometer 1615

Variable Impact Tester Accessories



The following range of accessories have been designed to help you evaluate the resistance of a coating to impact (elongation, cracking or peeling) when used in conjunction with the Elcometer 1615 Variable Impact tester.

Punches are universal and can be used either fitted to a falling weight or as a punch resting on the sample.

Accessories	
KT001615N201	Additional 1kg (2.2lb) Falling Weight, 24.6mm (0.97) Diameter
KT001615N221	Additional 1kg (2.2lb) Falling Weight, 25.0mm (0.98) Diameter
KT001615N215	12.7mm (0.5") Diameter Punch
KT001615N205	15.9mm (0.6") Diameter Punch
KT001615N206	20mm (0.79") Diameter Punch
KT001615N207	23mm (0.9") Diameter Punch
KT001615N208	Stop Ring Collar
KT001615N209	Sample Clamp Mechanism
KT001615N210	Weight Release Mechanism
KT001615N211	Replacement Graduated Tube
KT001615N212	16.3mm (0.64") Die
KT001615N213	22mm (0.87") Die
KT001615N214	27mm (1.06") Die



Appearance

Visual appearance can determine a person's perception of a product. Colour and Gloss are two key parameters that are used to define a product's overall quality. Perception is subjective, but Elcometer's range of instruments quantify the appearance criteria.

Gloss: The ability of a surface to reflect light without scattering is known as gloss. Gloss is measured by directing a constant intensity light beam at a fixed angle to the test surface and then by monitoring the amount of reflected light at the same angle. Different surfaces require different reflective angles.

Elcometer Glossmeters cover the range necessary to measure almost any surface from high gloss to matt, from large to small surfaces, flat or curved.

Haze: Some materials appear to have a considerable difference in gloss yet give comparable readings when measured with a traditional glossmeter. These materials can be differentiated by measuring at a second angle and comparing the two readings using a haze meter. Reflectance haze is defined by ASTM D4039 as the difference between gloss at 60° and the gloss at 20°.

Shade: The measurement of darkness or lightness of a surface, shading is measured irrespective of colour and is referred to as "whiteness". The test surface is illuminated at an angle of 45° and the intensity of scattered light at 0° is measured on a grey scale, where black is 0% and white is 100%.

Opacity: The degree to which a coating hides the surface to which it has been applied is known as opacity. Measured in a similar way to shade, opacity, (or hiding power), as defined by ISO 2814, involves measuring whiteness of a known film of test material on both a black (less than 5%) and a white (greater than 75%, less than 85%) substrate.

Colour: A material's ability to absorb certain wavelengths of light and reflect others is defined as its colour. For example a black material reflects no light across the complete colour spectrum. A pure white material reflects all of the light, whilst all other colours reflect light at different points of the spectrum. Colour is quantified by the material's Red, Green and Blue (RGB) values.

Rspec: Peak specular reflectance is a measure of the peak gloss value of a surface; this value is obtained very close to the specular angle.

Distinctiveness of Image (DOI): Measures the effect of surface textures such as orange peel on a reflected image. Reflections seen in a totally smooth high gloss surface are completely sharp and distinct. As surface textures increase the image becomes fuzzy and distorted.

Appearance - Gloss

elcometer

Elcometer 408

STANDARDS: AS/NZS 1580.602.2, ASTM C 584, ASTM D 1455, ASTM D 2457, ASTM D 4039, ASTM D 523, ASTM D 5767, DIN 67530, ECCA T2, EN 12373-11, EN 13523-2, ISO 2813, ISO 7668, JIS K 5600-4-7, JIS Z 8741, TAPPI T 653

Gloss & DOI Meters

The Elcometer 408 provides the very latest in gloss measurement technology, providing accurate gloss, haze and DOI analysis in a single reading.

Press button once to measure all parameters including gloss, haze, DOI, Rspec, DOI and Goniophotometric profiles

USB or Bluetooth[®] data output

definable batches

Onboard statistics with trend & measurement graphs

Integrated calibration tile for fully automatic error free calibration

Gloss Statumer BS9 10 rio-Stri E00 931 B9.4 93.5 93.1 Hex 91.5 Hex 922 Hin 963 Hex 91.8 Hex 91.8 50 23 Hex 91.8 Hex 91.8 50 S0 1.1 50 1.8 50

Stores up to 999 readings with full goniophotometric profiles in user

Easy to read large colour screen with adjustable brightness



Fast and simultaneous measurement of all parameters



On screen graph highlights trends in the measured batch

new

Elcometer 408

Gloss & DOI Meters

Accurate

- Fast and simultaneous measurement of gloss, haze, DOI, Rspec, RIQ as well as Goniophotometric profiles
- Each instrument is supplied with a Calibration Certificate traceable to ISO 17025, UKAS & BAM

Simple

- Bright, easy to read LCD screen displays the gloss value, statistics & graphs - display measurements are user definable
- Each set of readings is time & date stamped

Flexible

- Dual (20/60°) or Triple (20/60/85°) angle versions for maximum accuracy and resolution in all gloss applications
- User definable display measurements
- Bluetooth[®] or USB download to ElcoMaster™ 2.0 data management software for instant analysis

Durable

- Robust aluminium construction ensures optical stablility
- 17hrs+ continuous operation or 20,000+ readings
- Pocket sized instrument with integrated tile holder

Efficient

- Easy menu-driven user interface in multiple languages
- Clear, illuminated display showing up to five parameters
- On board trend analysis with gloss and image quality (IQ) values

Powerful

- On board memory for 999 readings with full goniophotometric profiles
- Measures up to 20,000 readings on a single charge - fully rechargeable in 2.5 hours



Reflected Image Quality (RIQ) & Goniophotometric Profile

Elcometer 408

Gloss & DOI Meter

Product	Features
FIOUUCI	reallies

	Elcometer 408
Easy to use menu structure	English, Spanish, French, Italian, German, Chinese
Bright colour screen; with permanent back light	Adjustable brightness, 6 button touch sensitive interface
User definable measurement display	
Scratch & solvent resistant display	
Mains or USB power supply	
Calibration certificate: ISO, UKAS & BAM traceable	
Data output	
USB; to PC	
Bluetooth [®] : to PC or Android [™] mobile device	
On screen statistics	\overline{x} , σ , maximum & minimum value
ElcoMaster™ 2.0 software & USB cable	
Date and time stamp	
Gauge memory; number of readings	up to 999 readings & curves
Repeat measurement mode	user definable: 2, 5 or 10 seconds
Delete last reading	
Standard & fixed batch sizes	
Trend, gloss & image graphs	
Measurement modes	Gloss (GU): 20°, 60°, 85°*; Haze (HU) & Haze Log (HU Log Distinctiveness of Image (DOI); Peak Reflectance (Rspec);

new

Technical Specification

Technical Specification					С
Part Number	Description				Certificate
J40826	Elcometer 408 Du	al Angle Gloss & E	OI Meter (20 8	60 Degree)	•
J408268	Elcometer 408 Tri	ole Angle Gloss &	DOI Meter (20,	60 & 85 Degree	e)
Power Supply	Rechargeable Lith	uim Ion gives 17+	hours / 20,000	readings	
Recharge Time	USB 4.5 hours, Ma	ains Charger 2.5 h	ours		
	Gloss	Haze	DOI	RIQ	Goniophotometric
Measurement Range	20°: 0-2,000GU; 60°: 0-1,000GU; 85°: 0-150GU	0-2,000GU	0-100 DOI	0-100 RIQ	-
Resolution	0.1GU	0.1HU	0.1		0.1GU
Repeatability	0.2GU	0.2HU	0.2		0.2GU
Reproduceability	0.5GU	0.5HU	0.5		0.5GU
Peak Specular Reflectance	-20° ± 0.09375°				
Dimensions (H x W x D)	65 x 140 x 50mm	(2.5 x 5.5 x 1.9")	Weight	790g (1lb 12	oz)
Packing List		le cleaning cloth, r	nains charger (UK, EU & US), 1	ation tile with calibration transit case, USB cable,

Accessories		
T40823532	ISO 17025 High Gloss Calibration Tile with Calibration Certificate	
T40823533	Mirror Gloss Calibration Tile with Calibration Certificate	
T99923535	Gloss Tile Cleaning Cloth	
T99921325	USB Cable	

• Certificate supplied as standard.

* Elcometer 408 Triple Angle Gloss & DOI Meters

Gloss & DOI Meter Definitions

Gloss (GU)

A simple measurement proportional to the amount of light reflected from a surface determining how shiny a surface appears.

Surface texture can reduce appearance quality, without affecting gloss. These two test panels have identical readings when measured with a standard glossmeter.

Haze (HU) & Log Haze (HULog)

High quality gloss surfaces have a clear, deep, brilliant finish. Haze causes a drop in reflected contrast and causes halos to appear around light sources, these unwanted effects dramatically reduce visual quality.

Undetectable by traditional gloss meters the Elcometer 408 measures Haze Units in accordance with ASTM E410 at the same time as simultaneously measuring gloss and DOI.

Peak Reflectance (Rspec)

Rspec is the peak reflectance measured over a very narrow angle in the specular direction and is very sensitive to any surface texture, waviness or rippling. When Rspec is equal to the gloss the surface is smooth. Rspec drops as the surface texture increases.

Distinctness of Image (DOI)

Distinctness of Image measures the sharpness of a reflected image in a coating surface. Similar coatings may have identical gloss values but visually the quality may be very different. A visually poor coating may have a highly textured dimpled appearance known as "orange peel". When a reflected object is viewed in such a coating the image becomes fuzzy and distorted.

A surface that has a perfect undisorted images returns a value of 100. As the value decreases the image becomes more distorted.

Reflected Image Quality (RIQ)

Reflected Image Quality provides greater sensitivity when evaluating highly reflective coatings and the specular / diffuse element of lower gloss materials.

A surface that exhibits a perfect undistorted image returns a value of 100, as the values decrease higher surface texture is present and the image sharpness reduced.


Goniophotometric Profile

The gloss, haze, DOI and Rspec values produced by the Elcometer 408 can be used to assess the visual quality of any surface. The full range of goniophotometric curves can be downloaded to a computer for detailed understanding of specular reflectance. The Elcometer 408 not only measures gloss but can also be used to quantify the orange peel finish or a substandard coating with a low DOI.


Elcometer 408



Gloss (GU)



Haze (HU) & Haze Log (HULog)




Peak Reflectance (Rspec)





Reflected Image Quality (RIQ)



Goniophotometric Profile

C

Elcometer 406L





STANDARDS:

AS/NZS 1580.602.2, ASTM C 584, ASTM D 1455, ASTM D 2457, ASTM D 4039, ASTM D 523, DIN 67530, ECCA T2, EN 12373-11, EN 13523-2, ISO 2813, ISO 7668, JIS K 5600-4-7, JIS Z 8741, TAPPI T 653

Technical Specification

Statistical Glossmeter

The low cost Elcometer 406L Statistical Mini Glossmeter is available in 60° and dual angle 20°/60° to measure any surface from high gloss to matt, providing a quantitative value to gloss measurement.

- Single (60°) and Dual angle (20°/60°) readings
- Gloss readings from matt (non-reflective surfaces) to mirror finish
- Continuous measurements for variable surfaces
- 200 reading memory
- Unique calibration tile condition warning
- Quick, automatic calibration
- Menu driven operation in multiple languages
- LED light source is long lasting and stable
- Full traceability to National Standards, including BAM

Technical specification		<u> </u>
Part Number	Description	Certificate
J406L60S	Elcometer 406L 60° Statistical Mini Glossmeter	•
J406L2060S	Elcometer 406L Dual 20/60° Statistical Mini Glossmeter	•
Accuracy	Reproducibility ±0.5 Gloss Units (GU)	
Measurement Resolution	0.1GU	
Dimensions	125 x 50 x 100mm (4.9 x 2.0 x 3.9")	
Weight	350g (12.3oz)	
Power Supply	5 x LR03 (AAA)	
Measurement Range	0 - 1,000 GU for 60° 0 - 2,000 GU for 20°	
Memory	200 readings per angle	
Packing List	Elcometer 406L Statistical Mini Glossmeter, 5 x LR03 (AAA) alkalir screwdriver, certified calibration tile, cleaning cloth for tile, calibration certif CD-ROM containing Novo-Soft™ software package, USB cable, carry case a instructions	ficate for tile,

Accessories		
T99918533	60° Gloss Standard Calibration Tile with Calibration Certificate	
T99918534	20°/60° Gloss Standard Calibration Tile with Calibration Certificate	
T99920213	USB Cable	

• Certificate supplied as standard.

Novo-Curve[™] Glossmeter for Curved Surfaces

Developed in collaboration with the UK's National Physical Laboratory (NPL), the Elcometer 400 glossmeter's small measurement area and unique sample positioning system ensures that components can be accurately positioned, making this glossmeter the ideal unit for taking measurements on small, curved or complex surfaces.

The Elcometer 400 glossmeter's 2 x 2mm (0.08 x 0.08") measurement area is approximately 3% of the area usually required by standard glossmeters.

Features:

- Continuous reading mode
- Statistical analysis
- Internal Memory up to 199 readings can be stored in the gauge
- USB Data Output to PC
- Auto ranging geometry readings can be taken from matt to mirror finish

Elcometer 400



STANDARDS: ASTMD523

Technical Specification		С
Part Number	Description	Certificate
J4001	Elcometer 400 Novo-Curve™ Glossmeter	•
Geometry	60° with auto-ranging - for measurement over the entire Gloss Range - m	att to mirror
Dimensions & Weight	260 x 220 x 100mm (10 x 8.5 x 4.5"); 2.5kg (5.5lb)	
Memory	199 readings	
Power Supply	110-120V AC or 220-240V AC	
Measurement Area	2 x 2mm (0.08 x 0.08")	
Packing List	Elcometer 400, black gloss (high gloss) and black foam (zero) calibrati calibration certificate for standards, foot operated switch, four removable s Novo-Soft™ software, USB cable, UK, EUR & US power leads and operatin	support posts,

Accessories	
T40019998	Cylinder Measurement Placement Jig

 \sim

Elcometer 6014



STANDARDS: AS 1580.213.2, AS/NZS 1580.213.2, ASTM D 2745, ASTM D 2805, ASTM D 6441, BS 3900-D4, DIN 53146, DIN 55984, ISO 2814, ISO 6504-3, JIS K 5600-4-1

Technical Specification

Shade & Opacity Meter

The Elcometer 6014 Shade & Opacity Meter is a low-cost dual function reflectometer for measuring shade and opacity using 45°/0° geometry.

This 2-in-1 gauge is the perfect choice for any industry that needs to measure the shade and opacity of its products.

Features:

- Accurately calculates opacity using up to six values over black and white for accurate readings
- Statistical analysis for up to 25 batches provides instant indication of batch quality
- Readings can be stored on the gauge and downloaded to a PC to utilise the supplied software
- Continuous read feature, ideal for quickly checking large surfaces
- Use in conjunction with opacity charts for repeatable testing

Technical specification]	
Part Number	Description	Certificate
K0006014M001	Elcometer 6014 Shade & Opacity Meter	•
Magaziramant Llaita	Shade: 0% (black) to 100% (white)	
Measurement Units	Opacity: 0% (transparent) to 100% (opaque) relative to 5% white & 75-85% black	
Resolution	0.1% Repeatability: 0.2% Reproducibility: 0.5%	
Operating Temperature	0°C to 50°C (32°F to 120°F)	
Measurement Area	15 x 10mm (0.59 x 0.39") ellipse	
Weight	470g (16.5oz)	
Battery	Dry batteries: 4 x LR6 (AA); 3000 readings	
Packing List	Elcometer 6014 Shade & Opacity Meter, 4 x LR6 (AA) alkaline batteries, so calibration tile with protective box and cleaning cloth, calibration certificate Novo-Soft™ software on CD, USB cable, carry case and operating instructions	,

Accessories			
Part Number	Description		
KT006014P001	Certified Calibration Standard		
T99920213	USB Cable		
		Box Weight	Quantity per Box
K0004695M003	Box of Leneta Chart 2A - 140 x 254mm (5 1/2 x 10")*	2.72kg (6lb)	250
K0004695M004	Box of Leneta Chart 2C - 194 x 260mm (7 5/8 x 10 1/4")*	4.08kg (9lb)	250
K0004695M006	Box of Leneta Chart 3B - 194 x 289mm (7 5/8 x 11 3/8)*	4.08kg (9lb)	250
K0004695M015	Box of Leneta Chart 5C - 194 x 260mm (7 5/8 x 10 1/4)*	4.08kg (9lb)	250
K0004695M036	Box of Leneta Chart 14H - 286 x 738mm (11 1/4 x 17 1/4)*	5kg (11lb)	125



Chart 2C



	-	
Chart 5C		

Chart 14H

Cases also available, see page 46 for more information.

Certificate supplied as standard.

Elcometer Novo-Soft™ Software

This easy to use software provides users with a means to download readings from all Elcometer gloss, haze and opacity meters for data storage, analysis and reporting.

Supplied free of charge with the Elcometer 400, 406L, 407 and 6014 gauges, Elcometer Novo-Soft™ allows users to:

- Save readings for your internal records
- Add notes against individual readings
- Graphically analyse your measurement data
- · Exclude erroneous readings from your statistical analysis
- Compare individual batches of data, graphically
- · Compare results from different angles of geometry
- Combine separate batches for group statistical analysis
- Export data in different file formats (.xls, .csv, etc)
- Change user preferences including language, calibration options, etc. on the Elcometer 406L and Elcometer 6014 gauges

Choosing the angle for Gloss Measurement

All light sources reflect from a surface, the degree of the amount of light reflected is known as the surface gloss value.

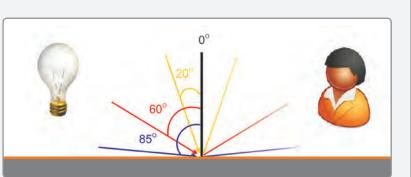
Gloss value is measured in Gloss Units (GU) relative to a Standard of approximately 100 GU. Gloss can be categorised into 3 general ranges, low, semi and high.

Each of these are best measured at their own unique respective angles.

To determine the most appropriate angle at which to measure, starting at 60° gives a good indication. If the result lies within 10 - 70 GU, the coating is termed semi-gloss and is best measurable at this angle. If the result is less than 10GU, the product is low gloss and should be measured at 85° and finally, if the result lies above 70GU, the product is high gloss and is best measured at 20°.

All angles are taken from the perpendicular, as shown above.





Elcometer 6075



STANDARDS: AS/NZS 1580.601.3, ASTM C 609, ASTM D 2244, ASTM E 1164, ASTM E 308, ASTM E 313, BS 8493, DIN 5033-2, DIN 5033-3, DIN 5033-4, DIN 5033-7, DIN 6174, EN 12373-12, EN 13523-15, ISO 7724-2, ISO 7724-3, JIS K 5600-4-5, JIS K 5600-4-6, NF T36-006, NF X08-012-1, NF X08-012-2

Key Features

Measuring Functions and Indices

The Elcometer SP60 provides absolute and difference measurements for the following colourmetric systems. These values can be obtained from any of the nine illuminants with 2° or 10° observer angle: L*a*b*, DL*Da*Db*, L *C*h°, DL*DC*DH*, DE*ab, DECMC, DE CIE94 and XYZ. Whiteness and Yellowness per ASTM E 313-98.

SP60 Portable Sphere Spectrophotometer

ranging from paper and paint to plastics and textiles.

Lightweight, compact, portable instrument

Large, easy-to-read graphical LCD display

Opacity and colour strength measurement

Rechargeable battery for remote use

Diffuse/8° sphere optical geometry

Fixed 8mm aperture

component excluded

Rugged construction

•

The Elcometer 6075/1 SP60 is an affordable sphere spectrophotometer, designed to give fast, precise and accurate colour measurement information on materials

Simultaneous measurement of both specular component included and specular

Pass/Fail Mode

The instrument stores up to 1024 standards with tolerances for easy pass/fail measurement. A red/green LED indicator and the LCD display provide visual confirmation of results. A tone also sounds to indicate a fail result and measurement completion.

Quick Colour Compare

A quick measurement can be taken to compare two colours. This allows the operator to take quality control readings in a time efficient manner without having to create tolerances or store data.

• The Sphere

The Elcometer SP60's diffusing sphere is made of Spectalon®, a durable, highly reflective material designed to perform in a rigorous production environment. The diffusing material prevents degradation due to the flaking and chipping of the sphere wall material.

Opacity, Colour Strength and Shade Sorting

The instrument can measure opacity as well as three colour-strength options: chromatic, apparent and tri-stimulus calculations. The Elcometer SP60 also performs 555 shade sorting. This is an important consideration in the colour quality control of manufactured products involving plastics, painted or textile materials.

• Texture and Gloss influence

To determine the influence of the specular component, the SP60 allows simultaneous measurement of both specular - included (colour) and specular-excluded (appearance)

User friendly Ergonomics

In addition to on-board programmes to assist the operator in the measurement process, the instrument itself is highly user-friendly. It is compact and lightweight with a wrist strap and the tactile side grips make it easy to hold. Read-outs are large and easy to see. A rechargeable battery pack allows extended operation of the instrument.

100

Appearance - Colour

SP60 Portable Sphere Spectrophotometer

Elcometer 6075

Technical Specificat	tion	С
Part Number	Description	Certificate
UK 240V	EUR 220V US 110V	٠
K0UK6075M001	K0006075M00 K0US6075M001 SP60 Portable Sphere Spectrophotometer 8m	m Fixed Aperture
Measuring Geometrics	d/8°, DRS spectral engine, fixed aperture: 8mm viewing/12mm illumination	
Light Source	Gas filled tungsten lamp	
Illuminant Types	C, D50, D65, D75, A, F2, F7, F11, F12	
Standard Observers	2° and 10°	
Spectral Range	400-700nm	
Memory	1,024 standards with tolerances, 2,000 samples	
Measurement Range	0 to 200% reflectance	
Measuring Time	Approximately 2 seconds	
Inter-Instrument Agreement	CIE L*a*b*: Average 0.40 Δ E*ab based on average of 12 BCRA Series II tiles (specular component included) Maximum 0.60 Δ E*ab on any tile (specular component included) CMC Equivalent: Average 0.30 Δ Ecmc based on average of 12 BCRA Series II tiles (specular component included) Maximum 0.50 Δ Ecmc on any tile (specular component included)	
Short-term Repeatability [†]	0.10 ΔE^*ab on white ceramic (standard deviation)	
Lamp Life	Approximately 500,000 measurements	
Power Supply	Removable (Ni-metal hydride) battery pack; 7.2 DC rated @1450mAh	
Measurements per Charge	1,000 measurements within 8 hour period	
Weight	1.1kg (2.4lb)	
Dimensions	109 x 83 x 195mm (4.3 x 3.3 x 7.7")	
Packing List	Elcometer 6075/1, calibration standards, calibration certificate for standards, AC ac & operating instructions	daptor, carry case

Accessories			
UK 240V	EUR 220V	US 110V	Description
KTUK6075P001	KT006075P001	KTUS6075P001	Battery Charger Kit
KT006075P002	KT006075P002	KT006075P002	NiMH Battery Pack

• Certificate supplied as standard.

[†]Based on 20 measurements on a white tile

Elcometer 6300



Colour Assessment Cabinets

Colour assessment cabinets are suitable for any industry where there is a need to maintain colour consistency and quality. These include paint, textiles, automotive, ceramics, cosmetics, dyeing, food, footwear, inks, knitwear, packaging, printing, etc.

The Elcometer 6300 range of colour assessment cabinets, also known as light cabinets or colour matching booths, ensures accurate visual colour assessment and colour comparison. Constructed from steel, Elcometer's lightweight colour assessment cabinets are supplied with different light sources used to simulate different conditions.

Light sources available:

- Artificial Daylight (D65)
- Point of Sale Illuminant (TL84 supplied with UK 240V/EUR 220V models, CWF supplied with US 110V models)
- Home Illuminant (Illuminant A)
- Ultraviolet Illuminant (UV)
- Alternative Point of Sale Illuminant (TL83 emits a reddish, yellow energy)

The Elcometer 6300 Colour Assessment Cabinets also enable easy detection of metamerism. Metamerism is commonly discussed in the terms of illuminants, where two samples appear the same (spectrally matched) under one illuminant, but not another. For example, two car door panels appear the same colour in daylight, but, under a streetlight at night, appear completely different colours.

There is a choice of 3, 4 or 5 light sources with the Elcometer 6300 range. Cabinets are either available with manual light source selection or digital light source selection. The digital cabinets are able to programme the sequence of lights and the duration of each illumination. The lamp timer function, which is standard on all digital cabinets and as an option on manual cabinets, measures the number of hours the D65 daylight bulb has been in operation.

Colour Assessment Cabinet Overview

Model	Light Sources						
	D65	TL84/CWF	Illuminant A	UV	TL83	Weight	Control
Elcometer 6300 MM-1E		•				14kg (30lb)	Manual
Elcometer 6300 MM-2E		•				10kg (22lb)	Manual
Elcometer 6300 MM-4E		•		•		17kg (38lb)	Digital
Elcometer 6300 MM-1E UV/65	•	•				14kg (30lb)	Manual
Elcometer 6300 MM-2E UV/65		•		•		10kg (22lb)	Manual

Appearance - Colour

Elcometer 6300

Colour Assessment Cabinets

The Elcometer 6300 range is available with a choice of 3, 4 or 5 light source cabinets, in a range of sizes and functionality to suit your particular requirements. Lamp Kits are available for each Colour Assessment Cabinet.

STANDARDS: AS/NZS 1580.601.1, ASTM D1729, ASTM D 4086, BS-950-1, ISO 3668, JIS K 5600-4-3, SAE J361, TAPPI T 515

Colour Assessment Cabinet Dimensions						
Part Number UK 240V	EUR 220V	US 110V	Model	Dimensions	Light Source	
KTUK6300P002	K0006300M002	K0US6300M002	Elcometer 6300 MM-1E	483 x 660 x 432mm (19 x 26 x 17")	3	
KTUK6300P001	K0006300M001	K0US6300M001	Elcometer 6300 MM-2E	457 x 520 x 330mm (18 x 20 x 13")	3	
KTUK6300P003	K0006300M003	K0US6300M003	Elcometer 6300 MM-4E	483 x 685 x 483mm (19 x 27 x 19")	5	
KTUK6300P202	K0006300M202	K0US6300M202	Elcometer 6300 MM-1E UV/65	483 x 660 x 432mm (19 x 26 x 17")	4	
KTUK6300P201	K0006300M201	K0US6300M201	Elcometer 6300 MM-2E UV/65	457 x 520 x 330mm (18 x 20 x 13")	4	
Packing List	Elcometer 6300	Light source, view	ing surface, side walls, rear wall,	power cable, assembly instructions,		

Packing List Elcometer 6300 Light source, viewing surface, side walls, rear wall, power cable, assembly instructions, maintenance and operating instructions.

Accessories			
Part Number			
UK 240V	EUR 220V	US 110V	Description
KTUK6300P002	K0006300M002	K0US6300M002	Elcometer 6300 MM-1E Lamp Kit D65, TL84 & Illuminant A
KTUK6300P001	K0006300M001	K0US6300M001	Elcometer 6300 MM-2E Lamp Kit D65, TL84 & Illuminant A
KTUK6300P003	K0006300M003	K0US6300M003	Elcometer 6300 MM-4E Lamp Kit D65, TL84, Illuminant A, UV & TL83
KTUK6300P202	K0006300M202	K0US6300M202	Elcometer 6300 MM-1E UV/65 Lamp Kit D65, TL84, Illuminant A & UV
KTUK6300P201	K0006300M201	K0US6300M201	Elcometer 6300 MM-2E UV/65 Lamp Kit D65, TL84, Illuminant A & UV
Packing List	Elcometer 6300 Light source, viewing surface, side walls, rear wall, power cable, assembly instructions, maintenance and operating instructions.		

Light Source Key		
D65	Artificial Daylight	
TL84	Point of Sale Illuminant (supplied with UK 240V & EUR 220V units)	
CWF	Point of Sale Illuminant (supplied with US 110V units)	
TL83	Alternative Point of Sale Illuminant	
Illuminant A	Home Illuminant	
UV	Ultraviolet Illuminant	

Elcometer 6210



RAL Colour Charts

A system of reference colours, enabling many industrial products to be identified, compared and classified, ideal for use with Elcometer 6300 Colour Assessment Cabinets, (see pages 102 - 103).

Available either in the form of compact colour charts or in separate sheets of different sizes, with or without colourmetric identification, separately or in groups supplied in a file or a box.





Elcometer 6210 RAL Chart K1

High gloss colour chart, 16 colours per page, each with a 1.8 x 2.8 cm colour illustration.

Part Number: K0006210M013

Fan deck with colour has a fu

Elcometer 6210 RALChart K5

Fan deck with RAL Classic colours, complete with U-shaped protective cover. Each colour has a full page 5.0 x 15.0 cm, perfect for colour combination and colour comparison.

Part Number: K0006210M001



Elcometer 6210 RALChart 841-GL

Box set of high gloss finish RAL Classic colour A5 card set featuring A6 colour illustrations.

Part Number: K0006210M015



Elcometer 6210 RAL Chart K7

Fan deck with RAL Classic colours, complete with U-shaped protective cover. Features 5 colours per page, with each colour swatch measuring 2.0 x 5.0 cm.

Part Number: K0006210M015



Elcometer 6210 RAL Chart 840-HR

Box set of matt finish RAL Classic colour A5 card set featuring A6 colour illustrations.

Part Number: K0006210M009



Material Thickness

Ultrasonic thickness gauges are used to accurately determine the thickness of a variety of materials when only one side is accessible ideal for monitoring corrosion and erosion.

Converting the time of flight of a pulse of sound energy, sent into and reflecting back from a defect or opposite surface, ultrasonic thickness gauges are ideal for not only measuring a material's thickness, but also detecting pits and flaws in a material without damage.

A coated surface may disguise defects in the substrate beneath; the wall thickness of a pipeline, for example, may have been eroded by the flow of the material inside.

Likewise the walls of a storage tank may appear acceptable on the outside but be dangerously thin inside due to the corrosive chemicals stored within.

From a steel thickness gauge to a gauge which ignores the thickness of the coating, Elcometer has a range of ultrasonic material thickness gauges to meet your specific requirements.

Definitions:

Scan Mode: Measuring up to 16 readings per second, the gauge captures the minimum recorded thickness

Alarm Mode: Once a minimum acceptable thickness has been set, a red LED illuminates and a buzzer sounds if a measurement falls below the preset value

Differential Mode: Set an acceptable thickness (nominal) value in the gauge and the unit will display the positive or negative (±) difference from the nominal value entered

Pulse Echo (PE): The standard method for measuring material thicknesses from 1.65mm to 25.4mm (0.065 to 1.00")

Interface Echo (IE): More accurate than the PE mode, IE displays the total thickness from the top surface to the material density boundary - i.e. ignores the couplant thickness.

Echo-to-Echo (Thru Paint) Mode (EE): Measuring materials as thin as 0.15mm (0.006") the Echo-to-Echo mode ignores the thickness of any coating applied to the surface under inspection

PLAS Mode: A mode specifically used for measuring very thin plastics. A special graphite delay line accessory is required for this mode

 \sim

Elcometer 204



STANDARDS: ASTM E 797, EN 15317



Technical Specification

Steel Thickness Gauge

Pre-calibrated for ease of use, the Elcometer 204 Steel Ultrasonic Thickness Gauge provides a fast, accurate measurement of the thickness of steel.

Each gauge is supplied with an integrated steel "zero" plate to ensure the greatest accuracy. Supplied with a transducer & ultrasonic couplant, simply switch on the gauge and take readings. The inbuilt backlight allows measurements in low light conditions.

- Supplied with everything required for use
- Low cost and easy to use
- · Measure material thickness when there is access to only one side

Technical specifical	011		C
Part Number	Description		Certificate
C2041	Elcometer 204 Steel Ultrasonic Thic	kness Gauge	•
Range	0.63mm to 199.99mm or 0.025" to 1	9.999" (switchable)	
Resolution	0.01mm (0.001")		
Accuracy	±2% of reading or ±0.5mm (0.02"), c	lepending on materia	al and conditions
Weight	295g (10oz) including batteries	Dimensions	63 x 120 x 31mm (2.5 x 4.5 x 1.24")
Operating Temperature	-30°C to 50°C (-20°F to 120°F) depe	ending on climatic co	onditions
Case	Extruded aluminium body, nickle pla	ted aluminium end c	caps
Battery Life	200 hours continuous use (alkaline o	dry batteries)	
Battery Type	2 x LR6 (AA), alkaline dry batteries		
Packing List	Elcometer 204 Steel Ultrasonic Gau 2 x batteries, carry case and operati		pration certificate, ultrasonic couplant,

Accessories	
T92015646	Transducer: Potted Right Angle 5.0MHz, 6.4mm (1/4") Transducer
T92015701	Ultrasonic Couplant - 120ml (4fl oz) Bottle
T92015874	High Temperature Ultrasonic Couplant - 60ml (2fl oz) Bottle
T92015617	Instrument Carry Case
T9205243-	Test Wedge: 2 - 25mm (0.07 - 0.98") in 6 Steps
T9205270-	Test Wedge: 30 - 100mm (1.18 - 3.93") in 8 Steps

• Calibration Certificate supplied as standard.

Basic Ultrasonic Thickness Gauge

The Elcometer 205 is a robust, hand-held ultrasonic thickness gauge that allows you to make reliable measurements or scan a length of material for defects, for the thinnest point.

The gauge features 3 calibration options: single point, 2 point and speed of sound selection - allowing accurate measurements on a wide range of materials.

Compatible with a wide range of measurement transducers, the Elcometer 205 features a backlight for measuring in darkened environments. Transducers are supplied separately, see pages 111 - 112.



Elcometer 205



STANDARDS: ASTM E 797, EN 15317



С

Technical Specification

Model	Elcometer 205	Certificate								
Part Number	C2051	•								
Scan Mode										
Maximum Measurement Range	0.63 - 500mm (0.025 - 20") dependent on transduc	cer and material								
Velocity Range	1250 - 10000m/s (0.0492 - 0.3930 in/µs)									
Accuracy	±0.1mm (0.004") dependent on material and conditions									
Resolution	0.01mm (0.001")									
Units	Millimetres and Inches									
Operating Temperature	-30°C to 50°C (-20°F to 120°F)									
Keypad Type	Sealed Membrane									
Display	114mm (41/2") Digit Liquid Crystal Display with back	klight								
Transducer	Select from transducer options on pages 111 - 112									
Battery Type (Life)	AA 1.5V Alkaline (200 hours)									
Weight	295g (10oz) including batteries Dimensions 63 x 120 x 31mm (2.5 x 4.75 x 1									
Packing List	Elcometer 205 gauge, bottle of couplant, 2 x batteries, carry case, calibration certificate and operating instructions.									

Accessories	
T92015701	Ultrasonic Couplant 120ml (4fl oz) Bottle
T92015874	High Temperature Ultrasonic Couplant 60ml (2fl oz) Bottle
T9205243-	Test Wedge: 2 - 25mm (0.07 - 0.98") in 6 Steps
T9205270-	Test Wedge: 30 - 100mm (1.18 - 3.93") in 8 Steps

• Calibration Certificate supplied as standard.

Elcometer 206 & 206DL



STANDARDS: ASTM E 797, EN 15317



Ultrasonic Thickness Gauge

The Elcometer 206 & 206DL are hand-held ultrasonic thickness gauges that allow you to make reliable measurements or scan a length of material for defects, or for the thinnest point.

Each gauge comes with 3 calibration options: single point, 2 point and speed of sound selection - allowing accurate measurements on a wide range of materials. Compatible with a wide range of measurement transducers, these ultrasonic thickness gauges are available with or without memory and all come with a backlight for measuring in darkened environments. Transducers are supplied separately, see pages 111 - 112

PE Mode			supplied with ElcoMaster [™] 2.0 data management software see page 264
Technical Specification			С
Model	Elcometer 206		Elcometer 206DL
Part Number	C2061		C206DL1
Scan & Differential Modes			
Alarm Mode			
Data Output (Immediate)			
Data Logging			1000 readings
ElcoMaster™ 2.0 Software			
Certificate	•		•
Maximum Measurement Range	0.63 - 500mm (0.025 - 20") depe	endent on transd	ucer and material
Velocity Range	1250 - 10000m/s (0.0492 - 0.39	30 in/µs)	
Accuracy & Resolution	Accuracy ¹ : ±0.1mm (0.004"); Re	solution: 0.01mr	n (0.001")
Units	Millimetres and Inches		
Operating Temperature	-30°C to 50°C (-20°F to 120°F)		
Keypad Type	Sealed Membrane		
Display	114mm (41/2") Digit Liquid Crysta	al Display with ba	acklight
Transducer	Select from transducer options of	on pages 111 - 1	12
Battery Type (Life)	AA 1.5V Alkaline (200 hours)		
Weight	295g (10oz)	Dimensions	63 x 120 x 31mm (2.5 x 4.75 x 1.25")
Packing List	Elcometer 206 or 206DL gauge, certificate and operating instruct		nt, 2 x batteries, carry case, calibration

Accessories	
T92015701	Ultrasonic Couplant 120ml (4fl oz) Bottle
T92015874	High Temperature Ultrasonic Couplant 60ml (2fl oz) Bottle
T9205243-	Test Wedge: 2 - 25mm (0.07 - 0.98") in 6 Steps
T9205270-	Test Wedge: 30 - 100mm (1.18 - 3.93") in 8 Steps

Elcometer 206DL: CD with ElcoMaster™ 2.0 software and data transfer cable

Calibration Certificate supplied as standard.

¹ Dependent on material and conditions

Ultrasonic ThruPaint[™] Thickness Gauge

Rugged & repeatable hand-held gauges designed to non destructively measure the thickness of metal substrates whilst ignoring the thickness of up to 2mm (80mils) of an applied coating (Echo to Echo mode).

Supplied with or without data logging, each gauge can be used with a wide range of measurement transducers and has a wide range of functions including Scan mode and Alarm mode. Transducers are supplied separately, see pages 111 - 112.

Elcometer 208 & 208DL



STANDARDS:

ASTM E 797, EN 15317

PE

Mode

EE

Mode

С

supplied with ElcoMaster[™]2.0 data management software see page 264

Technical Specification

Part Number	C2081		C208DL1
Model	Elcometer 208		Elcometer 208DL
Scan Mode			
Alarm Mode			
Data Output (immediate)			
Data Logging (memory)			1000 readings
ElcoMaster™ 2.0 Software			
Certificate	•		•
Maximum Measurement Range	0.63 - 500mm (0.025 - 2	20"); 2.54 - 25.4mm	(0.1 to 1.0") in Echo-to-Echo Mode
Velocity Range	1250 - 10000m/s (0.049	2 - 0.3937 in/µs)	
Accuracy & Resolution	Accuracy ¹ : ±0.1mm (0.0	04"); Resolution: 0	.01mm (0.001")
Units	Millimetres and Inches		
Operating Temperature	-20°C to 50°C (-4°F to 1	20°F)	
Keypad Type	Sealed Membrane		
Display	114mm (4 ¹ / ₂ ") Digit Liqui	d Crystal Display w	vith backlight
Battery Type (Life)	2 x LR6 (AA) 1.5V Alkali	ine (200 hours)	
Weight	295g (10oz)	Dimensions	63 x 120 x 31mm (2.5 x 4.75 x 1.25")
Packing List	certificate and operating i	instructions.	plant, 2x batteries, carry case, calibration software and data transfer cable

AccessoriesT920169675MHz High Damped Transducer - Steel ApplicationsT920169687.5MHz High Damped Transducer - Aluminium, Stainless Steel & Titanium ApplicationsT92015701Ultrasonic Couplant, 120ml (4fl oz) BottleT92015874High Temperature Ultrasonic Couplant, 60ml (2fl oz) BottleT9205243-Test Wedge: 2 - 25mm (0.07 - 0.98") in 6 StepsT9205270-Test Wedge: 30 - 100mm (1.18 - 3.93") in 8 Steps

• Calibration Certificate supplied as standard.

¹ Dependent on material and conditions

Material Thickness

elcometer

Elcometer 207



Precision Ultrasonic Thickness Gauge

The Elcometer 207 series of Precision Ultrasonic Thickness Gauges is designed to provide accurate measurements on thin materials. All Elcometer 207 and 207DL gauges have the special PLAS mode. This is specifically designed to provide accurate readings when measuring thin plastics.

Using the latest transducer designs, the Elcometer 207 gauges can accurately measure material thickness from 0.15 - 25.4mm (0.006-1") without the need to change the measurement mode.

STANDARDS: ASTM E 797, EN 15317





С

Technical Specification

Part Number	C2071	C207DL1
Model	Elcometer 207	Elcometer 207DL
PLAS Mode*		
Scan & Differential Modes		
Alarm Mode		
Data Output (immediate)		
Data Logging (memory)		1000 readings
ElcoMaster [™] 2.0 Software		
Certificate	•	•
Maximum Measurement Range	0.15 - 25.4mm (0.006 - 1")	
Velocity Range	1250 - 10000m/s (0.0492 - 0.3937 in/µ	JS)
Accuracy & Resolution	Accuracy1: ±0.02mm (0.0008"); Resolu	ution: 0.002mm (0.0001")
Units	Millimetres and Inches	
Operating Temperature	-30°C to 50°C (-20°F to 120°F)	
Transducer	Each unit is supplied with 15MHz, 6m	m (¼") microdot right angle transducer
Display	114mm (41/2) Digit Liquid Crystal Displa	ay with backlight
Battery Type (Life)	AA 1.5V Alkaline (200 hours)	
Weight	295g (10oz) Dimensions	63 x 120 x 31mm (2.5 x 4.5x1.24")
Packing List	microdot transducer, calibration certific	Itrasonic couplant, 2 x batteries, carry case, cate and operating instructions. Ind data transfer cable (Elcometer 207DL only)

Accessories	
T92016526	Precision Ultrasonic Transducer: Frequency 15.MHz, Crystal Diameter: 6.35mm (0.25"), Wearface Diameter: 7.42mm (0.3125"), Measurement Range in Steel: 0.15 - 25.4mm (0.006 - 1.0")
T92016871	Graphite Delay Line (for PLAS mode)
T92015701	Ultrasonic Couplant, 120ml (4fl oz) Bottle
T92015874	High Temperature Ultrasonic Couplant, 60ml (2fl oz) Bottle

* To use the PLAS mode, a special Graphite delay line is required which must be ordered separately - see Accessories

• Calibration Certificate supplied as standard.

¹ Dependent on material and conditions

Material Thickness

Ultrasonic Transducer Options

Elcometer has a wide range of transducers available for use with the Elcometer 205, 206, 206DL, 207 & 207DL 208 & 208DL Ultrasonic Thickness Gauges. When selecting a transducer, it is important to choose one which will meet the application, taking the following into consideration:

- The type of material to be tested •
- The design of the transducer probe •

- The measurement range
- Whether the shape of the substrate is flat or curved or hard to reach .
- A range of frequencies and sizes are available to meet specific needs .
- Straight and right angle transducers available as potted or microdot

Definitions:

- **Microdot Transducer:** The cable can be unplugged from the transducer and easily replaced on site should it become damaged
- **Potted Transducer:** Unlike the microdot transducers, the cables are hard wired into the transducer head
- **Exxon Specification:** The gauge and transducer combination must hit specified standards without missing the first cycle
- High Temperature Transducers: temperature up to 340°C (650°F)

191	

Elcometer 205, 206, 208





Potted Transducers

Microdot Transducer

Dual Element

Speed of Sound Throu	ugh Materials					
Material	km/sec	in/msec	Material	km/sec	in/msec	
Air	0.33	0.013	Neoprene	1.60	0.063	
Aluminium (2024-T4)	6.38	0.251	Nickel	5.64	0.222	
Beryllium	12.88	0.507	Nylon	2.69	0.106	
Boron Carbide	10.92	0.430	Platinum	3.69	0.156	
Brass	4.39	0.173	Plexiglass	2.69	0.106	
Cadmium	2.77	0.109	Polystyrene	2.34	0.092	
Copper	4.65	0.183	Polyurethane	1.78	0.070	
Glass (Plate)	5.77	0.227	PVC	2.39	0.094	
Glycerine	1.93	0.076	Quartz	5.74	0.226	
Gold	3.25	0.128	Silver	3.61	0.142	
Inconel	5.82	0.229	Steel (4340)	5.84	0.230	
Iron	5.89	0.232	Steel (303 Stainless)	5.66	0.223	
Iron, Cast	4.55	0.179	Teflon	1.52	0.060	
Lead	2.16	0.085	Tin	3.33	0.131	
Magnesium	5.84	0.230	Titanium	6.10	0.240	
Mercury	1.45	0.057	Tungsten	5.18	0.204	
Molybdenum	6.25	0.246	Uranium	3.38	0.133	
Monel	5.36	0.211	Water	1.47	0.058	
Motor Oil (SAE 30)	1.75	0.069	Zinc	4.32	0.170	

www.elcometer.com

Elcometer 205, 206, 208



Elcometer Ultrasonic Thickness Gauges can be calibrated by the user for the appropriate material in two ways:

- Set the calibration to the thickness of the known standard of the same material
 Set the frequency calibration to the appropriate value using the velocity chart
- Set the frequency calibration to the appropriate value using the velocity chart below:

			ľ	Vat	eria	al				F	rob	e T	уре				ment Range steel	Frequency MHz (Colour Code)		rystal ameter		arface ameter
Part Number	Cast Iron	Plastic	Glass Fibre	Thin Glass	Steel	Glass	Thin Plastic	Aluminium	Potted	Straight Probe	Right Angle	Microdot	High Temp	Extra Res	Exxon Spec	mm	inches	· · · ·	mm	inches	mm	inche
Г92015620		•														3.8 - 51	0.15 - 2	1.0 b/y*	12.7	0.50	15.9	0.62
F92015621				-				-								3.8 - 51	0.15 - 2	1.0 b/y*	12.7	0.50	15.9	0.62
92015622				_		_		-								3.8 - 51	0.15 - 2	1.0 b/y*	12.7	0.50	15.9	0.62
92015623				-				-								3.8 - 51	0.15 - 2	1.0 b/y*	12.7	0.50	15.9	0.62
92015626						_		-								1.5 - 102	0.06 - 4	2.25 red	6.4	0.25	9.5	0.37
92015627								-		-						1.5 - 102	0.06 - 4	2.25 red	6.4	0.25	9.5	0.3
92015628						-		-								1.5 - 102	0.06 - 4	2.25 red	6.4	0.25	9.5	0.37
92015629						-		-		-						1.5 - 102	0.06 - 4	2.25 red	6.4	0.25	9.5	0.37
92015631						-		-								1.5 - 102	0.06 - 4	2.25 red	6.4	0.25	9.5	0.37
92015632					-	-		-								1.5 - 102	0.06 - 4	2.25 red	6.4	0.25	9.5	0.37
92015633		_				-		-								1.5 - 127	0.06 - 5	2.25 red	12.7	0.50	15.9	0.62
92015634		-		-		-	-	-		-						1.5 - 127	0.06 - 5	2.25 red	12.7	0.50	15.9	0.62
92015635		_			-	-	-	-	_		_					1.5 - 127	0.06 - 5	2.25 red	12.7	0.50	15.9	0.6
92015636		-		-		-	-	-		-						1.5 - 127	0.06 - 5	2.25 red	12.7	0.50	15.9	0.6
92015637		÷		÷	-	-		-			-	-				1.5 - 127	0.06 - 5	2.25 red	12.7	0.50	15.9	0.6
92015638		-		÷		-		-	-	-						1.5 - 127	0.06 - 5	2.25 red	12.7	0.50	15.9	0.6
92015638	-	-		-				-				-	-			1.5 - 51	0.06 - 2		_	0.30	6.4	0.2
	_			-		-	÷	-		-							0.06 - 2	5.0 green	4.8			
92015642		_	-	-		-	_	-		-						1.5 - 51		5.0 green	4.8	0.19	6.4	0.2
92015644	_			-		-	•	-		-	•					1.5 - 51	0.06 - 2	5.0 green	4.8	0.19	6.4	0.2
92015645	_			-		-	•	-	•	-						1.0 - 152	0.04 - 6	5.0 green	6.4	0.25	9.5	0.3
92015646				-		•		-	-	_	•					1.0 - 152	0.04 - 6	5.0 green	6.4	0.25	9.5	0.3
92015647				_	•		•	_								1.0 - 152	0.04 - 6	5.0 green	6.4	0.25	9.5	0.3
92015648				_	•		•	_			•					1.0 - 152	0.04 - 6	5.0 green	6.4	0.25	9.5	0.3
92015655	_			_	•	•		_					•			1.0 - 152	0.04 - 6	5.0 green	6.4	0.25	9.5	0.3
92015656				_	•			_					•			1.0 - 152	0.04 - 6	5.0 green	6.4	0.25	9.5	0.3
92015657			_		•		•	_								1.3 - 508	0.05 - 20	5.0 green	12.7	0.50	15.9	0.6
92015658								_		_	•					1.3 - 508	0.05 - 20	5.0 green	12.7	0.50	15.9	0.6
92015659					•	•				•		•				1.3 - 508	0.05 - 20	5.0 green	12.7	0.50	15.9	0.6
92015660					•						•	•				1.3 - 508	0.05 - 20	5.0 green	12.7	0.50	15.9	0.6
92015661					•		•						•			1.3 - 508	0.05 - 20	5.0 green	12.7	0.50	15.9	0.6
92015662					•	Ξ.	•						•			1.3 - 508	0.05 - 20	5.0 green	12.7	0.50	15.9	0.6
92015663					•			1							•	1.0 - 152	0.04 - 6	7.5 grey	6.40	0.25	9.5	0.3
92015664					•	•	•	•	-	•	-					1.0 - 152	0.04 - 6	7.5 grey	6.40	0.25	9.5	0.3
92015665						•										1.0 - 152	0.04 - 6	7.5 grey	6.40	0.25	9.5	0.3
92015666					•		•				-					1.0 - 152	0.04 - 6	7.5 grey	6.40	0.25	9.5	0.3
92015667																0.6 - 152	0.025 - 6	7.5 blue	6.40	0.25	9.5	0.3
92015668						•		•								0.6 - 152	0.025 - 6	7.5 blue	6.40	0.25	9.5	0.3
92015669						•										0.6 - 152	0.025 - 6	7.5 blue	6.40	0.25	9.5	0.3
92015670						•		•						•		0.6 - 152	0.025 - 6	7.5 blue	6.40	0.25	9.5	0.3
92015671								1								1.0 - 152	0.04 - 6	10.0 white	6.40	0.25	9.5	0.3
92015672								1								1.0 - 152	0.04 - 6	10.0 white	6.40	0.25	9.5	0.3
92015673						-				•						1.0 - 152	0.04 - 6	10.0 white	6.40	0.25	9.5	0.3
92015674				-		-				-						1.0 - 152	0.04 - 6	10.0 white	6.40	0.25	9.5	0.3
92015676				-		-										1.5 - 254	0.06 - 10	10.0 white	12.7	0.50	15.9	0.6
92015677		-		-		-				-						1.5 - 254	0.06 - 10	10.0 white	12.7	0.50	15.9	0.6
92015678				-		-										1.5 - 254	0.06 - 10	10.0 white	12.7	0.50	15.9	0.6
92015679				-		-				É						1.5 - 254	0.06 - 10	10.0 white	12.7	0.50	15.9	0.6
02010013		_	_		-	_					-	-	_		-	0.15 - 25.4		15.0 green	6.35	0.30	7.42	0.3

112

Surface Preparation Comparators, Surface Profile & Surface Cleanliness

Surface preparation is one of the most important factors in the successful application of a coating or surface treatment and is critical to the effective lifetime of the coating. For any coating to perform successfully it is essential that the substrate is prepared properly.

Ensuring the correct surface preparation optimises the performance of the coating and material usage. Elcometer supply a range of products to meet each of the key industry standard surface preparation inspection methods.

Surface condition: Degree or percentage of rust, level of mill scale, etc can be visibly assessed using Pictorial Surface Standards. Weld beads can be assessed utilising a weld comparator and weld gauges measure a range of quality parameters.

Surface contamination: Soluble salts & ion specific contamination (sulphates, chlorides, nitrates etc.) which are often invisible to the eye, together with amine blush (for amine cured epoxy coatings) can result in premature coating failure, resulting in high re-coating and maintenance costs. Elcometer has a range of test equipment for assessing surface cleanliness prior to applying a coating.

Blasted profiles: A number of important parameters need to be monitored during the blasting process, these include: air pressure (at the nozzle), nozzle diameter and blast media contamination, in order to avoid recontamination of the substrate during blasting.

Surface profile: The degree of profile on the surface affects a coating's overall performance and determines aspects such as adhesion, coverage and overall volume of coatings used. If the profile is too large the amount of coating required increases, otherwise there is a danger that the peaks uncoated - allowing rust spots to occur. If the profile is too small there may be an insufficient key for adequate adhesion.

Bresle Sampler reometer 135

for Surface San

Elcometer offer a range of products to measure surface profile, including:

Surface comparators: Used to provide a quick comparison of the blasted substrate against predefined grit, shot or sand profiles.

Replica tape: A foam back plastic test piece pressed into the blasted surface to provide a numerical value for the profile and a proof of test.

Surface profile gauges: As the wide flat base of the gauge rests on the top of the profile, a spring loaded needle records the value of the peak to the bottom of the valley.

Surface roughness testers: these consist of a stylus attached to an arm which moves over the surface to record and measure the profile, ideal for inspection finer profiles.

Elcometer 128 Pictoria

Pictorial Surface Standards

Elcometer's range of Surface Standards covers most of those required for surface cleanliness. Surface Standards include:

Part Number	Description
E1281	BS EN ISO 8501-1:2007/SIS 055900 - the original visual standard. It shows the degree of cleanliness of different levels of rusted steel cleaned by blasting, hand and power tools and flame, specified by ASTM D2200 Method A
E1283	SSPC (Steel Structures Painting Council) VIS 1 - similar to the Swedish and British standards, but the pictures of the required final appearances match the written descriptions in the USA standards. VIS 1-89 includes photographs of surfaces cleaned using metallic and non-metallic abrasives. Specified by ASTM D2200 Method B
E1285	SSPC - VIS 3 - contains 44 photographs to supplement the written SSPC specifications for hand and power tool cleaning
E1286	SSPC - VIS 2 Standard method of evaluating the degree of rusting on painted stee surfaces
E1287	SSPC - VIS 4 Guide and reference photographs for steel surfaces prepared by waterjetting
E1288	SSPC - VIS 5 Guide and reference photographs for steel surfaces prepared by we abrasive
E1289	BS EN ISO 8501-4:2006 - preparation of steel substrates before application of paints and related products. Visual assessment of surface cleanliness. Initial surface conditions, preparation grades and flash rust grades in connection with high-pressure water jetting

ASTM D 2200, IMO MSC.215(82), IMO MSC.244(83), ISO 8501-1, SS 55900, SSPC VIS 1, SSPC VIS 2, SSPC VIS 3, SSPC VIS 4, SSPC VIS 5, US Navy NSI 009-32, US Navy PPI 63101-000,

Pit Gauge

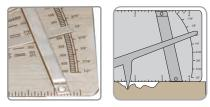
The Elcometer 119 Pipe Pit Gauge is a pocket sized gauge designed to identify the condition of a pipe.

The gauge is placed horizontally on the surface of the pipe and the stylus is positioned into the base of the corrosion pit.

The gauge shows the pit depth compared to the nominal pipe wall thickness. Imperial units only.

Elcometer 119





Technical Sp	Technical Specification		
Part Number	Description		
E119	Elcometer 119 Pipe Pit Gauge		
Range	0 - 500mils (0 - 0.5")		
Graduation	10mils and 1/16"		
Dimensions	68 x 133 x 4mm (21 x 5.25 x 0.18")		
Weight	227g (8oz)		

Weld Gauge

The Elcometer 147 Weld Gauge measures many aspects of welds in both metric and imperial units and includes:

- angle of preparation 0 to 60°
- misalignment (high low)
- fillet weld throat size
- fillet weld length
- 2mm (0.79") edge roundness test
- excess weld metal (capping size)
- depth of undercut
- depth of pitting
- general linear measurements up to 60mm (2")

Elcometer 147



Technical Specification

Part Number	Description
H1471	Elcometer 147 Weld Gauge
Angle of Preparation Scale	0 - 60° in 5° divisions
Misalignment Scale	0 - 25mm in 1mm divisions and 0 - 1" in 1/16" divisions
Fillet Leg & Excess Weld Scale	0 - 25mm in 1mm divisions and 0 - 1" in 1/16" divisions
Fillet Throat Scale	0 - 20mm in 1mm divisions and 0 - 3/4" in 1/16" divisions
Undercut Scale	0 - 4mm in 1mm divisions and 0 - 1/4" in 1/16" divisions
Dimensions	100 x 68mm (3.9 x 2.7")
Weight	154g (5.4oz)
Packing List	Elcometer 147 Weld Gauge and instruction card

Surface Preparation

elcometer



STANDARDS: SP0178-2007, RP0178

Weld Comparator

The Elcometer Surface Weld Comparator provides for the first time, a means of comparing the quality of welds.

Made from durable T Grade ABS plastic, the comparator comprises of 14 different examples of actual welds, allowing a thorough evaluation to be completed.

Each Weld Gauge is supplied complete with a copy of the NACE SP0178-2007 Standard, providing detailed recommendations on design, fabrication and surface finish requirements. It includes generic and graphic descriptions of various degrees of surface finishing of welds that may be specified in preparation for the lining of tanks and vessels.

Technical Spe	eification	
Part Number	Description	
H99921527	Elcometer Surface Weld Comparator	

Elcometer 134A

Chloride Ion Test Kit for Abrasives



Chlorides deposited on a surface by contaminated abrasives during blasting can cause a coating to fail prematurely.

Contamination can build up, particularly if the blast media is recycled several times. Using the Elcometer 134A Chloride Ion Test in the field will accurately identify contamination and prevent costly surface-related failures.

Technical Specification

Part Number	Description
E1342	Elcometer 134A Chloride Ion Test Kit for Abrasives
Measuring Range	1 - 60µg/cm² (1 - 60ppm)
Scale Resolution	1µg/cm² (1ppm)
Sample Time	1.5 minutes (approx)
Tests per Kit	4
Storage Conditions	Not exceeding 25°C (77°F)
Dimensions	185 x 125 x 110mm (7 x 5 x 4.5")
Weight	367g (13oz)
Packing List	4 x test kits, containing: abrasive sample container, mixing container with a pre-measured quantity of solution, titration tube, titration tube snapper, strap and operating instructions



For Chloride Ion Test Kits for surfaces see page 141

Chloride Ion Test Kit for Water

The Elcometer 134W is used to monitor recycled water (after it has been applied) to establish effectiveness of salt removal, this test is ideal when mixing concrete and when washing steel.

If the chloride levels in the wash water are too high, this will promote premature corrosion, shortening the life of both steel and concrete structures.

Technical Specification		
Part Number	Description	
E1343	Elcometer 134W Chloride Ion Test Kit for Liquids	
Measuring Range	10 - 2000µg/cm² (10 - 2000ppm)	
Scale Resolution	10μg/cm² (10ppm)	
Sample Time	1.5 - 4 minutes (approx)	
Tests per Kit	5	
Storage Conditions	Not exceeding 25°C (77°F)	
Dimensions	185 x 125 x 110mm (7 x 5 x 4.5")	
Weight	208g (7oz)	
Packing List	5 x test kits each containing: sample container bottle with dropper in lid, titration tube, titration tube snapper and operating instructions	

For Chloride Ion Test Kits for surfaces see page 141



Elcometer 138/2

pH Test Strips

The Elcometer 138/2 pH Test Strips provide the user with a means for testing acidic or alkaline contaminants.

Day to day air particulate contaminants generated by modern industry generate particulates of hydrocarbons such as sulphur. Agricultural fertilizers generate nitrates. When they combine with moisture in the atmosphere they create sulphuric and nitrate acids, which if present on the substrate, breakdown the surface of any coating. Furthermore, any water used to clean the surface containing levels of pH will have a similar affect.

Technical Spec	ification		
Part Number	Description		
T13820562	100 x pH Test Strips		

Elcometer 134W

Elcometer 148





STANDARDS: ASTM E 70

pH Tester

pH is the measure of acidity of a liquid. The pH scale ranges from 0 to 14pH - where 0pH is acidic and 14pH is alkaline. This simple, easy to use instrument measures both pH and temperature using a single sensor.

In many industries, pH measurement is critical to the correct performance of processes. pH is temperature dependent thus the temperature of the sample under test will affect the pH value recorded.

The Elcometer 148 sensor has automatic temperature compensation, ensuring like-for-like measurements can be taken for meaningful comparison of the results.

The condition of the sensor is automatically monitored after each successive calibration and sensors can be easily replaced by the user as and when required.

- Simultaneously displays pH and temperature.
- Measurement hold / freeze function.
- Record maximum and minimum readings over a series of tests.
- °C / °F user switchable.
- Waterproof to IP57 and floats on water.
- Auto power off.
- Battery level indicator.

Technical Specification

Part Number	Description	
H1481	Elcometer 148 pH Tester	
	pН	Temperature
Range	0 to 14pH	0 to 89°C (32 to 192°F)
Resolution	0.01pH	0.1°C (0.1°F)
Accuracy	±0.03pH	±0.5°C (±1°F)
Battery	4 x 1.5v AAA	
Calibration	3 point at 7pH, 4pH and 9pH	
Dimensions	195 x 40 x 36mm (7.7 x 1.6 x 1.42")	
Weight	150g (5.3oz)	
Packing List	Elcometer 148 pH Tester, pH/Temperature s 7pH calibration sachet and operating instruc	ensor, 4 x AAA batteries, wrist strap, 4pH calibration sachet, tions.

AccessoriesT14821766pH/Temperature SensorT14821768-14pH Buffer Solution for Calibration: Capsules, Pack of 10T14821768-27pH Buffer Solution for Calibration: Capsules, Pack of 10T14821768-39pH Buffer Solution for Calibration: Capsules, Pack of 10T14821767-14.01pH Buffer Solution for Calibration: 100ml BottleT14821767-27pH Buffer Solution for Calibration: 100ml BottleT14821767-310.01pH Buffer Solution for Calibration: 100ml Bottle

Elcometer 102

Needle Pressure Gauge

The Elcometer 102 Needle Pressure Gauge is designed to measure air pressure in blast and air hoses. Pressure drop is responsible for decreased production rates, increased abrasive consumption and reduced anchor profile in abrasive blasting systems.

and a state of the state of the

Technical Specif	ication			
Part Number	Description			
E102A	Elcometer 102 Needle Pressure Gauge			
Measuring Range	0-160 psi			
Dimensions	130 x 55 x 26mm (5.12 x 2.16 x 1.02")	Weight	184g (6.49oz)	
Packing List	Elcometer 102 Needle Pressure Gauge, p pouch and operating instructions.	pressure gauge (guard, spare hypodermic needle	e, protective

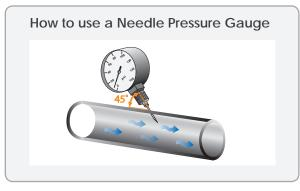
Blast Nozzle Gauge

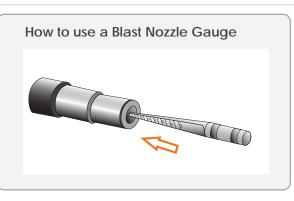
The Elcometer 103 Blast Nozzle Gauge measures the orifice size of an abrasive blasting nozzle. This gauge is used to determine the nozzle orifice wear which leads to low nozzle pressure and decreased efficiency in the performance of the nozzle's venturi. Nozzle orifice wear results in decreased productivity and increased abrasive media consumption.

				4	10
			a stand	2	
1 26 1.3	at 1 at 1 a	1			

Elcometer 103

Technical Specifi	cation			
Part Number	Description			
E103A	Elcometer 103 Blast Nozzle Gauge			
T10323558	Replacement Wax/Grease Pencil (F	Pack of 12)		
Measuring Range	1/4 - 5/5" (81-548 CFM)			
Dimensions	200 x 19mm (7.87 x 0.75")	Weight	150g (0.67oz)	
Packing List	Elcometer 103 Blast Nozzle Gauge, instructions.	, wax/grease pencil (ins	ide gauge), protective pouch ar	nd operating





Surface Preparation

elcometer

Digital Surface Profile Gauge Elcometer 224 STANDARDS: ASTM D 4417-B, SANS 5772, US Navy NSI 009-32, US Navy PPI 63101-000 Stores up to 150,000 readings in alpha numeric batches Accurate, immediate and repeatable results new Tough tungsten carbide user replaceable tip Integral & separate probe variants for flat and convex* surfaces

Auto rotating display with tap awake feature

Dust and water resistant rugged design equivalent to IP64



2.4" colour screen provides enhanced reading visibility at all angles



Ergonomic design for comfort during continuous use



Integral or separate probes measure profiles up to 500µm (20mils) on flat or curved surfaces*

www.elcometer.com

Surface Preparation

ElcoMaster

data management software

2.0

new

supplied with

Fast reading rate at 50+ readings per minute^

Review batch data or last 20 readings in a graph format





elcometen n: 35 x: 36.1 Co: 14 H: 55 10.2 cv1: 28.3 p1 433 Jum Cal Data Stats Menu

Counted average mode stores the average value of a preset number of readings USB and Bluetooth[®] data output to ElcoMaster[™] 2.0 software

The Elcometer 224 provides the very latest in surface profile measuring technology for measuring profile on either flat or curved surfaces. Fast, accurate and very user friendly, the Elcometer 224 is available with or without memory and Bluetooth[®].

Surface Preparation

elcometer

Elcometer 224

Digital Surface Profile Gauge

Designed with you in mind

User Friendly

- Large buttons ideal for gloved hands
- Easy to use menus in multiple languages
- · High contrast colour LCD with auto rotate
- · High and low reading limit indicators
- Factory calibrated for immediate use

Accurate

new

- Measurement capability to ±5%
- Can be used in accordance with National and International Standards
- Temperature stable measurements
- Statistics are calculated and displayed in real time
- Live and batch readings graph format for instant analysis

Reliability

- · Repeatable and reproducible
- 2 year gauge warranty
- Supplied with fully traceable Test Certificates
- Batch & individual reading date and time stamp facility

Tough

- Sealed, heavy duty and impact resistant
- Dust and waterproof equivalent to IP64
- Scratch and solvent resistant display
- Durable gauge and probe construction
- Suitable for use in harsh environments

Efficient

- Fast reading rate of 50+ per minute
- Integral and separate probe versions to suit your application
- Alpha numeric batch identification
- Compatible with ElcoMaster[™] 2.0 and ElcoMaster[™] Mobile App
- Powersave mode with tap awake

Powerful

- Tough tungsten carbide user replaceable tip - can be used for up to 20,000 readings
- USB and Bluetooth® data output
- Stores up to 150,000 readings in 2,500 batches
- Measures profiles up to 500µm (20 mils)



Integral and separate probe version available, see page 124.

www.elcometer.com

Surface Preparation

Digital Surface Profile Gauge

Elcometer 224

	Model B	Model T
Fast, accurate reading rate; 50+ readings per minute^		
Repeatable & reproducible measurements		
Easy to use menu structure; in 30+ languages		
Tough, impact, water & dust resistant; equivalent to IP64		
Bright colour screen; with permanent back light		
Scratch & solvent resistant display; 2.4" (6cm) TFT		
Large positive feedback buttons		
Flat & convex surfaces*		
USB power supply; <i>via PC</i>		
Test certificate		
2 year gauge warranty		
Automatic rotating display; 0°, 90°, 180° & 270°		
Ambient light sensor; with adjustable auto brightness		
Emergency light mode		
Gauge software updates ¹ ; via ElcoMaster™ 2.0 software		
Data output		
USB; to computer		
Bluetooth [®] : to computer, Android [™] mobile phone or tablet		
On screen statistics		
Number of readings, η ; Mean (average), x ; Standard deviation, σ ; Highest reading, <i>hi</i> ; Lowest reading, <i>lo</i> ; Coefficient of variation, <i>COV</i>		
High & low limits; definable audible & visual alarms		
Number above high limit;		
Number below low limit;		
ElcoMaster™ 2.0 software & USB cable		
Alarm; daily (d), interval (i)		d,i
Date and time stamp for each reading		
Replaceable screen protectors		
Protective case		
Plastic transit case		
Measurement range	0-500µm (20 mils)	0-500µm (20 mils)
On-screen calibration instructions; <i>in 30+ languages</i>		
Number of batches		2,500
Gauge memory; number of readings	Last 5	150,000
Delete last reading	 ■#	
Limits; user definable audible & visual pass/fail warnings		-
Gauge (g) or gauge & batch specific (gb) limits		gb
Batch types; normal, counted average		90
Review, clear & delete batches		
Copy batches and calibration settings		
Alpha-numeric batch names; user definable on the gauge		
Fixed batch size mode; with batch linking		
Trend graph; last 20 readings		
Review batch graph		

Standard
Optional
Internet connection required #U

n required "Up to the last 5 readings can be deleted * Patent appli

- www.elcometer.com -

Elcometer 224



STANDARDS: ASTM D 4417-B, SANS 5772, US Navy NSI 009-32, US Navy PPI 63101-000

Model Options

Digital Surface Profile Gauge

The Elcometer 224 is available in two different models: Model B and Model T. Each gauge provides the user with increasing functionality - from the entry level Elcometer 224 Model B, to the top of the range Elcometer 224 Model T, with memory, alpha-numeric batching and Bluetooth[®] communication.

Integral gauges are ideal for single handed operation as the wide footprint of the internal probe provides greater stability during measurement - allowing for consistent, repeatable and accurate results.

Standard and armoured probes are available for the separate models, providing even greater measurement flexibility. See pages 125 - 126 for more details.



Part Number		Description	Certificate
Integral Gauge	Separate Gauge^		
E224C-BI	E224C-BS	Elcometer 224 Model B Digital Surface Profile Gauge	•
E224C-TI	E224C-TS	Elcometer 224 Model T Digital Surface Profile Gauge	•

Display information	2.4" (6cm) QVGA colour T	2.4" (6cm) QVGA colour TFT display, 320 x 240 pixels			
Battery type	2 x AA dry cell batteries, re	echargeable batteries can a	lso be used		
Battery life	Approximately 24 hours of	continuous use at 1 readin	ig per second#		
Minimum Headroom	Integral:	185mm (7.3")			
	Separate:	See page 126			
Gauge dimensions	Integral:	168 x 73 x 37mm (5.61 x 2.87 x 1.46")			
(h x w x d)	Separate:	141 x 73 x 37mm (5.55 x 2.87 x 1.46")			
Gauge weight	Integral:	218g (7.69oz)			
(including batteries)	Separate:	161g (5.68oz)			
Measurement range	0-500µm (0-20mils)				
Probe tip	Tungsten carbide tip 60° a	ngle; Tip Radius: 50µm (2r	mil)		
Operating temperature	-10 to 50°C (14 to 122°F)	Storage temperature	-10 to 60°C (14 to 140°F)		
Accuracy & Resolution	Accuracy*: ±5% or ±5µm (Accuracy*: ±5% or ±5µm (±0.2mil); Resolution: 1µm (0.1mil)			
Packing List [†]	case (T), protective case,	screen protector, probe pro	foils⁺, wrist harness, plastic trans tection cap⁺, 2 x AA batteries, te coMaster™ 2.0 software (T)		

^ Probes are supplied separately, see pages 125 - 126 for details

* Whichever is the greater

Using default settings & lithium batteries supplied, alkaline or rechargeable batteries may differ.

† For separate gauges, the test foils, glass zero tile and probe protection cap are supplied with the separate probe.

• Calibration Test Certificate supplied as standard.

Probe range

Elcometer 224

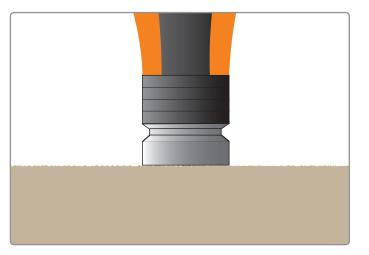
new

The Elcometer 224 Digital Surface Profile Gauge is available with either an integral or separate probe. All Elcometer surface profile probes are fitted with a tough tungsten carbide user replaceable tip as standard, suitable for up to 20,000 readings.


The Elcometer 224 separate gauge with its range of interchangeable probes offer greater flexibility to suit any application.

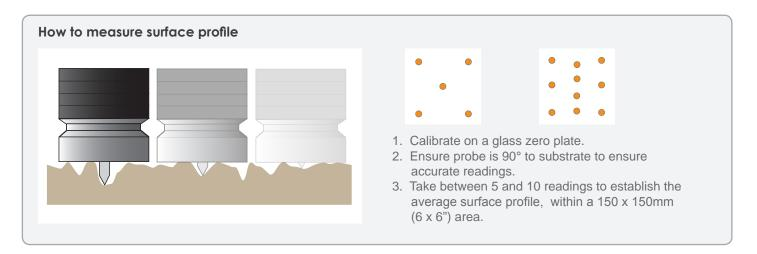
Separate probes are available to measure surface profile on flat or convex surfaces.

Flat Surface Probe



Convex Surface Probe*





* Patent applied for

Surface Preparation

elcometer

Elcometer 224



Digital Surface Profile Probes

Flat Surface Profile Probes

Supplied with either standard cables or armoured metal reinforced heavy duty cables, Elcometer surface profile probes are supplied with a glass zero plate, calibration test foils; nominal values $125\mu m$ (5.0mils) & $508\mu m$ (20mils) and an Elcometer test certificate.

Technical Specification				С
Range: 0-500µm (0-20mils)	Resolution:	1µm (0.1mil)	Accuracy: ±5% or ±5	µm (±0.2mil)
Probe Design	Part Number	Minimum Headroom	Minimum Sample Diameter	Certificate
Flat Surface: Standard	T224C500US	125mm (4.92")	25mm (1.0")	•
Flat Surface: Armoured	T224C500UARM	165mm (6.50")	25mm (1.0")	•



Convex Surface Profile Probes

Supplied with either standard cables or armoured metal reinforced heavy duty cables, Elcometer surface profile probes are supplied with a glass zero plate, calibration test foils (nominal values 125 μ m (5.0mils) & 508 μ m (20mils) and an Elcometer test certificate .

Technical Specification				С
Range: 0-500µm (0-20mils)	Resolution:	1µm (0.1mil)	Accuracy: ±5% or ±5µ	m (±0.2mil)
Probe Design	Part Number	Minimum Headroom	Minimum Pipe Diameter	Certificate
Convex Surface: Standard*	T224C500UX	135mm (5.31")	75mm (3.0")	•
Convex Surface: Armoured*	T224C500UXARM	175mm (6.89")	75mm (3.0")	•

Accessories

Part Number		Description
Integral Gauge	Separate Gauge	
T22419793	T22419793	Probe Tip Protection Cap
T22420072	T22420072	Glass Zero Tile with Wallet
T22421882C	T22421882C	Certified Calibration Test Kit: 125µm & 500µm (5 & 20mils) Calibration Foils, Glass Zero Tile & Calibration Certificate
T99921325	T99921325	USB Cable
T99920130	T99920130	USB Bluetooth Adaptor - for PC's without Bluetooth
T99922341	T99922341	Self Adhesive Screen Protectors (x10)
T22423368	T99923369	Protective Case
T22423370	T22423371	Plastic Transit Case
T22420053	T22420053	Replacement Tip (Pack of 2) with Fixing Tool
T22420095	T22420095	Replacement Tip (Pack of 5)

* Patent applied for

• Test Certificate supplied as standard.

ElcoMaster 2.0 DATA MANAGEMENT SOFTWARE

Combines all your inspection records in one report, instantly!

From surface profile to climate monitoring, dry film thickness to data management; Elcometer combines high quality products with simple data management, producing professional inspection reports at the click of a button.





The Elcometer 224 digital surface profile gauge, available as either integral or separate probe versions, is faster than ever before.

Climate Monitoring



The Elcometer 319 dewpoint meter records all the critical climate parameters for the coating's professional: surface, air & dewpoint temperatures, %RH & Δ T.



Party Applied Disk Applied Disk Applied

Up to 40% faster than other coating thickness gauges, the new Elcometer 456 provides you with accurate and repeatable readings. Integral & separate probes available.



1 d 1 11:14

ElcoMaster[™] 2.0 is the simple yet powerful software solution; combining all your inspection results instantly in one professional report.

See page 120

See page 150

See page 182

See page 264

Surface Preparation

elcometer

Elcometer 223



STANDARDS: ASTM D 4417-B, SANS 5772, US Navy NSI 009-32, US Navy PPI 63101-000

Digital Surface Profile Gauge

The Elcometer 223 Digital Surface Profile Gauge measures the peak-to-valley height of a surface in a similar way to the Elcometer 224.

- RS232 output for direct transfer of readings to a PC, providing a permanent record of your test results
- Metric and Imperial switchable measuring profiles up to 1000µm (0 40mils)

Technical Sp	ecification			С
Part Number	Description			Certificate
E2232	Elcometer 223 Digital Surface Profile Ga	auge		0
Range	0 - 1000µm (0 - 40mils)	Resolution	1µm (0.1mil)	
Power Supply	3V Lithium CR2032 Battery			
Dimensions	105 x 55 x 25mm (4.1 x 2.2 x 1")	Weight	365g (9oz)	
Packing List	Elcometer 223 Digital Surface Profile Ga	uge, glass slide, 2mr	n allen key, carry case and op	perating instructions

Elcometer 123



Surface Profile Gauge

The Elcometer 123 Surface Profile Gauge is an easy to use analogue gauge which measures the peak-to-valley height of a blast cleaned surface in a similar way to the Elcometer 224.

Available in both Metric and Imperial versions

STANDARDS: ASTM D 4417-B, SANS 5772, US Navy NSI 009-32, US Navy PPI 63101-000

Technical Sp	pecification			С
Part Number	Description			Certificate
E123AM-	Elcometer 123 Surface Profile Gauge, Metric	Version		0
E123AE-	Elcometer 123 Surface Profile Gauge, Imperia	al Version		0
Range	0 - 1000µm (0 - 40mils)	Scale	2µm (0.1 mil)	
Dimensions	105 x 55 x 25mm (4.1 x 2.2 x 1")	Weight	335g (8oz)	
Packing List	Elcometer 123 Surface Profile Gauge, glass s	lide, 2mm allen key, car	ry case and operating ir	nstructions

Certificate available as optional extra. Order as a separate line item adding the pre-fix QC to the Part Number e.g. ordering part number QCE123A--M- would purchase a
calibration certificate for the model E123A--M-.

Testex[®] Replica Tape

Elcometer 122 Testex Tape consists of foam with a non-compressible backing. The foam side is rubbed into the surface providing a permanent mould of the peak-to-valley profile, which can then be measured using the Elcometer 124 Thickness Gauge.

Elcometer 122 Testex Tape is available in three profile ranges. It is important that the tape grade chosen is reflective of the profile being measured, as using tape grade below the actual value may provide a "false" reading.

There are 50 tests in each roll. Test Area Dimensions: 19 x 54mm (0.75 x 2.23")

Elcometer 122



STANDARDS: ASTM D 4417-C, BS 7079-C5, ISO 8503-5, NACE RP0287, US Navy NSI 009-32, US Navy PPI 63101-000

Technical Specification						
Description	Profile	Range		Part	Number	
	Metric	Imperial	1 Roll	Pack of 10	Pack of 50	Pack of 100
Elcometer 122 Coarse	20 - 38µm	0.8 - 1.5mils	E122B1	E122B10	E122B50	E122B100
Elcometer 122 X-Coarse	64 - 115µm	2.5 - 4.5mils	E122C1	E122C10	E122C50	E122C100
Elcometer 122 X-Coarse Plus	115 - 127µm	4.5 - 5.0mils	E122F1	E122F10	E122F50	E122F100

Thickness Gauge

The Elcometer 124 Thickness Gauge is used to measure the peak-to-valley height of a surface profile moulded in the Elcometer 122 Testex Replica Tape.

- Available in both Metric and Imperial versions
- Quick and easy to use
- Anvil pressure as required in the Standards

Elcometer 124



STANDARDS:

ASTM D 4417-C, BS 7079-C5, ISO 8503-5, NACE RP0287, US Navy NSI 009-32, US Navy PPI 63101-000

Technical Specification

Part Number	Description	Range	Dimensions	Weiaht	Scale Resolution	Certificate
E1243M	Elcometer 124 Metric	0.5mm	125 x 95 x 25mm	270g	2µm	0
E1243E	Elcometer 124 Imperial	0.2"	4.9 x 3.6 x 1.0"	9.6oz	0.1mil	0

Certificate available as optional extra. Order as a separate line item adding the pre-fix QC to the Part Number e.g. ordering part number QCE124---3M would purchase
a calibration certificate for the model E124---3M.

С

Surface Preparation

elcometer

Elcometer 125



These extremely durable comparators allow the estimation of surface roughness of either grit and shot blasted surfaces. Using the Elcometer 125 surface comparators as a reference the blasted profile can be compared to the four reference profile grades in each comparator. Profiles are recorded in microns.

4 Roughness Values per Comparator

Surface Comparators

STANDARDS: AS 3894.5, ASTM D 4417-A, IMO MSC.215(82), IMO MSC.244(83), ISO 8503-1, ISO 8503-2

Technical Specification

Part Number	Description	Section Profiles
E1251	Elcometer Grit Surface Comparator	25, 60, 100, 150µm
E1252	Elcometer Shot Surface Comparator	25, 40, 70, 100µm

Elcometer 127



STANDARDS: AS 3894.5, ASTM D 4417-A

Keane-Tator Surface Comparators & Magnifier

The Elcometer 127 range of Surface Comparators are available in sand, shot or grit surface profiles. Each comparator is supplied with 5 profile grades ranging from 0.5 - 5.5mils. Designed for use with the Elcometer 127 illuminated magnifier, each comparator has a hole in the centre allowing for clear visual comparisons to be made.

5 Roughness Values per Comparator

Technical Specification				
Part Number	Description	Section Profiles		
E1272	Elcometer 127 Sand Surface Comparator	0.5, 1, 2, 3, 4 mils		
E1273	Elcometer 127 Grit Surface Comparator	1.5, 2, 3, 4, 5 mils		
E1274	Elcometer 127 Shot Surface Comparator	2, 2.5, 3, 4, 5.5 mils		
E1271	Illuminated magnifier (x 5) with integrated surface comparator holder			

Rubert & Rugotest Surface Comparators

The Elcometer 129 Surface Comparators are available in two models:

- Elcometer 129 Rubert available in grit and shot versions
- Elcometer 129 Rugotest shot and grit profiles on the same block

Roughness is displayed in both "classes" and "roughness averages" for easier identification and are available in Metric units.

• 6 Roughness Values per Comparator





STANDARDS: AS 3894.5

Technical Specification						
Part Number	Description	Section Profiles				
E1291	Elcometer 129/1 Rubert Grit Surface Comparator	0.4, 0.8, 1.6, 3.2, 6.3, and 12.5µm				
E1292	Elcometer 129/2 Rubert Shot Surface Comparator	0.4, 0.8, 1.6, 3.2, 6.3, and 12.5µm				
E1293	Elcometer 129/3 Rugotest Shot & Grit Surface Comparator	N6, N7, N8, N9, N10 and N11 equivalent to 0.8, 1.6, 3.2, 6.3, 12.5, and 25µm roughness averages respectively				

Ship's Propeller Comparators

The Elcometer 133 Ship's Propeller Comparators have been developed with the specific profiles relating to the condition of a ship's propeller.

Two versions are available; for above water (dry dock) inspection and for inspection work carried out underwater.

• 6 Roughness Values per Comparator





Technical Specification			
Part Number	Description	Section Pr	rofiles
		Ra*	Rz#
H13315A	Elcometer 133 Surface Comparator	1, 2, 4, 8, 16, 30µm	6, 12, 24, 48, 96, 180µm
H13316A	Elcometer 133 Underwater Comparator	1, 2, 4, 8, 16, 30µm	6, 12, 24, 48, 96, 180µm

*Ra = Roughness Average

[#]Rz = Peak to Valley Mean Height

Surface Preparation

elcometer

Elcometer 7061





STANDARDS: ASTM D4417, ASME B46, DIN 4768, EN 10049, ISO 4287, ISO 4287/1, JIS B 0601

Technical Specification

MarSurf PS1 Surface Roughness Tester

The Elcometer 7061 is a light weight and portable measuring solution for the range of surface roughness measurements required for compliance to International Standards.

The unit is also suitable for assessing surface roughness conditions in a wide range of general industrial applications; particularly where the sample is too large to bring to the laboratory.

Measurements of Surface Roughness are expressed in terms of Ra, Rz or Rt. These values include peak-to-valley profile measurement in combination with an assessment of the frequency of peaks within the sample area.

- Multilingual Display
- Integrated Calibration Standard

Part Number	Description		
K7061M001	Elcometer 7061 MarSurf PS1 Surface Roughness Tester		
Unit of Measurement	Metric, Imperial		
Stylus Pick-Up*	Inductive skidded stylus pick-up, 2µm (80µin) stylus tip, measuring force approx. 0.7 mN		
Parameters	Ra, Rq, Rz equiv. to Ry (JIS), Rz (JIS), Rmax, Rp, Rp (ASME), Rpm (ASME), Rpk, Rk, Rvk, Mr1, Mr2, A1, A2, Vo, Rt, R3z, RPc, Rmr equiv. to Tp (JIS, ASME), RSm, R, Ar, Rx		
Measuring Range	0-350µm (0-13.78mils) Resolution 8nm-32nm (0.315-1.260µin)		
Filter	Phase-correct profile filter (Gaussian filter) according to DIN EN ISO 11562, special filter according to DIN EN ISO 13565-1, Is filter according to DIN EN ISO 3274 (can be disabled)		
Cutoff (Ic)	0.25mm, 0.8mm, 2.5mm; automatic (0.010", 0.030", 0.100")		
Traversing lenght (Lt)	1.75mm, 5.6mm, 17.5mm; automatic (0.069", 0.22", 0.69")		
Traversing lenght (acc. to MOTIF)	1mm, 2mm, 4mm, 8mm, 12mm, 16mm (0.040", 0.080", 0.160", 0.320", 0.480", 0.640")		
Evaluation length (In)	1.25mm, 4.0mm, 12.50mm (0.050", 0.15", 0.50")		
Number (n) of sampling lengths	Selectable: 1 to 5		
Memory capacity	Max. 15 profiles, max. 20,000 results		
Battery	Li-ion rechargeable battery 100V to 264V power supply		
Dimensions	140mm × 50mm × 70mm (5.51" × 1.97" × 2.76") Weight 400g (0.88lbs)		
Packing List	Elcometer 7061 MarSurf PS1 base unit, drive unit, 1 x standard stylus pick-up, built-in battery, roughness standard integrated into casing, height adjustment accessory, stylus pick-up protection, universal charger / mains adapter, USB cable, carry case with shoulder strap and belt loop, calibration certificate and operating instructions		

* Other stylus pick-ups are available

Elcometer 7061

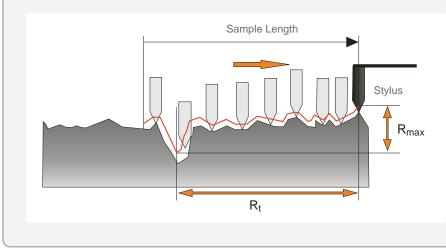
 $\overline{}$

MarSurf PS1 Surface Roughness Tester

Part Number	Description
KT007061P001	Stylus pick-up Extension; 80mm (3.15"), ideal for measuring points located deep within cylinders
KT007061P002	Stylus pick-up PHT 3-350, for measurements in bores from 3mm (0.12") diameter
KT007061P003	Stylus pick-up PHT 11-100, for measurements at recessed measuring points, e.g. in grooves from 2.5mm (0.10") wide and up to 7.5mm (0.30") deep
KT007061P004	Stylus pick-up PHTR 100, for measurements on concave and convex surfaces
KT007061P005	Stylus pick-up PHTF 0.5-100, for measurements on tooth flanks
KT007061P006	Stylus pick-up PT 150, Dual-skid stylus pick-up for measurements on metal sheets and roller surfaces according to DIN EN 10049 (SEP)
KT007061P007	Stylus pick-up PHT 6-350
KT007061P008	Stylus pick-up PHT 6-350, 5µm Probe Tip, for measurements on flat planes, in bores from 6mm (0.24"), 17mm (0.67") deep and in grooves from 3mm (0.12") wide
KT007061P010	Measuring Stand ST-D
KT007061P012	Measuring Stand Mount - Required to fix the Elcometer 7061 to the measuring stand
KT007061P011	End Face Vee-Block - For measuring on flat faces of cylindrical and planar components
KT007061P013	Adapter Set for Transverse Tracing; Comprising of Adapter for Transverse Tracing and Vee-Block Holder with Vee-Block - For hand-held transverse tracing of cylindrical measuring objects
KT007061P016	MarSurf PS1 Explorer Evaluation Software Available as an optional accessory PS1 Explorer Evaluation Software allows the Elcometer 7067 to be connected to a PC or laptop; using the USB cable supplied to document protocol profiles results, statistics and to print out all your measurement results.

How to use a Surface Roughness Tester


Surface Roughness Testers consist of a stylus which is mechanically drawn across the surface recording an "image" of the surface roughness across a pre-defined sample length. The measurement technique provides a number of measurement parameters including:



- **Rmax:** The greatest distance between the highest peak and lowest valley over the sampling length
- Ra: The average roughness over the sampling length
- Rt: The distance between the highest peak and the lowest valley within any given sampling length.
- Rz: The average distance between the highest peak and lowest valley over a number of sampling lengths

Elcometer 130





STANDARDS: SSPC Guide 15

Salt Contamination Meter

Soluble salts on a surface are absorbed into a special filter paper soaked with distilled water. The Elcometer 130 measures the conductivity of the wet paper, calculates the salt level and displays it in μ g/cm².

- Suitable for a wide range of shapes, orientations, surfaces and finishes
- Quick and simple to use
- Portable and battery operated
- Confirms adequate cleaning of surfaces before coating, aiding the prevention of premature coating failure
- Shows salt build-up on vulnerable surfaces, which can be cleaned to increase the lifetime of a coating
- Test papers can be re-moistened and a similar test result can be achieved; ideal for proof and ISO requirements
- Accurate
- Repeatable
- Reproducible

Technical Specification	
Part Number	Description Certifica
E1301	Elcometer 130 Salt Contamination Meter o
Range	0.1 - 20µg/cm ²
Resolution	0.1µg/cm²
Accuracy	±10%
Operating Range	5°C - 40°C (41°F - 104°F) <80% RH
Power Supply	9V Battery 6LR61 (MN1604)
Number of Tests	Approximately 500 measurements before recharge
Sample Time	2 minutes
Sampling Size	110mm (4.3") circle, or part of
Dimensions	290 x 200 x 80mm (11.4 x 7.9 x 3.1")
Weight	1.5kg (3.3lb)
Packing List	Elcometer 130 Salt Contamination Meter,100 x high purity test papers, 250ml (8.5fl oz) pure wate 8 x replacement plate support pads, 20 x PVC storage bags, disposable gloves, tissues, 3 x 2 (0.06fl oz) syringes, plastic tweezers, plastic sample bottle, carry case and operating instructions

Accessories	
T99911344	Pure Water - 250ml (8.5fl oz) Bottle
T1304469-	100 High Purity Test Papers
T1304472-	Medical Wipes (1 Pack)

• Calibration Certificate available. To order as a separate item, add prefix QC to the Part Number (e.g. QCE130----1 is the certificate for model E130----1).

134

SaltSmart[™] Contamination Meter

The Elcometer 146 SaltSmart[™] Contamination Meter is a light, handheld device for accurately measuring soluble salt content that has been flushed from an accurately measured area on the substrate to be tested. The meter uses conductivity to determine the amount of soluble salts present in the sample. The results can be displayed and stored in µS/cm, ug/cm2 or mg/m². No special calibration is required and the meter employs easy-to-use menu-driven processes to guide the user through various tasks.

Using the Elcometer SaltSmart[™] test strips the Elcometer 146 SaltSmart[™] Meter is a fast, easy to use alternative to the Bresle test and has been proven to be equivalent to ISO 8502-9. See below how to measure using the SaltSmart[™] Contamination Meter.

Elcometer 146



STANDARDS: NACE SP0508, IMO PSPC, ISO 8502-9, SSPC, US Navy 009-32 FY12

Technical Specification

Part Number	Description		
E1461	Elcometer 146 SaltSmart™ Soluble Salt	Contamination Meter	
Measuring Range	0-150µS/cm (0-155 mg/m²)	Resolution	1 µS (1.03 mg/m²)
Operating Temperature	0—50 °C (32—122 °F)	Accuracy	±1%
Temperature Coeffient	2.0 % per °C (F)		
Battery Type	2 AA Batteries; suitable for approx 100+ t	ests	
Sample Time	8 minutes for strip development, 15 seco	nds for meter analysis	
Sampling Size	20.6 x 15mm (309 mm ²)		
Dimensions	160 x 80 x 30mm	Weight	1.2 kg (2.5 lb)
Packing List Elcometer 146 SaltSmart [™] Contamination Meter, Rubber Boot for SaltSmart [™] Contamination Meter, USB Cable, SaltSmart [™] Validation Strip , 2 x AA Batteries, Be Getting Started CD			

Accessories	
T14623679	Elcometer 146 SaltSmart™ Contamination Test Strips (Pack of 10)
T14623680	Elcometer 146 SaltSmart™ Validation Strips (Pack of 1)
T14623681	Elcometer 146 Non-Residue Tape (Pack of 2)

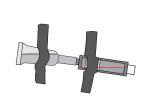
Measuring salt contamination using the SaltSmart[™] Contamination Meter

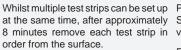


Taking care not to touch the white foam sensor, remove the protective packaging and place the de-ionized water bottle onto the SaltSmart[™] test strip.



Place the test strip & bottle on to the substrate and hold in place with painters tape. On vertical surfaces, make sure that the red line on the test strip is horizontal - creating a 10° incline to allow water flow.







Place the test strip into the SaltSmartTM meter, and read the value on the display.

Environmentally discard the test strip, bottle and tape.

Elcometer 138



STANDARDS: AS 3894.6-A, IMO MSC.215 (82), IMO MSC.244 (83), ISO 8502-6, ISO 8502-9, SSPC Guide 15, US Navy NSI 009-32, US Navy PPI 63101-000

Technical Specification

Bresle Salt Kit

It is essential that the level of contaminants on a surface is measured prior to application of the coating to ensure the quality of the coating and that its optimum lifetime is achieved.

If the coating is applied to a contaminated surface, which is not properly prepared, it could fail prematurely resulting in costly re-coating and high maintenance costs.

The Elcometer 138 Bresle Kit includes the Elcometer 138 Conductivity Meter. This lightweight, portable conductivity meter accurately measures the salinity of the test samples.

The cartridge type sensor can be easily replaced when necessary and displays conductivity (μ S/cm and mS/cm) and salinity (%) on the digital display.

Features of the meter include indication of stability of reading indication.

Part Number	Description		
E1381	Elcometer 138 Bresle Salt Kit		
Tests per Kit	25	Measurement Range	0 µS/cm to 19.9 mS/cm
Accuracy	2% full scale ±1 digit (at a depth of more	e than 10mS/cm, the range	e is 3% full scale ±1 digit)
Dimensions	300 x 220 x 75mm (11 x 8.6 x 3")	Weight	2.1kg (4.62lb)
Packing List	Box of 25 x Elcometer Bresle patches, 250ml pure water in clear plastic bottle, 3 x 5ml (0.1fl oz) syringes, 3 x blunt needles, 30ml (1fl oz) plastic beaker, Elcometer 138 Conductivity Meter 2 x CR2032 lithium batteries, 2 x standard solution (1.41 mS/cm), moistening solution purified water, pipette, conductivity meter storage pouch, carry case and operating instructions		

Accessories			
E135B	Bresle Patches (Box of 25)	T13818519	Plastic Beaker 30ml (1fl oz)
T13818517	3 x 5ml (0.1fl oz) Syringes	T13818516	4 x Calibration Standards Solution
T13818518	3 x Needles	T99911344	Pure Water 250ml (8.5fl oz) Bottle

Measuring salt contamination using the Bresle method in accordance with ISO 8502-6/ISO 8502-9



Remove protective backing and foam centre from the patch.

Apply the patch to surface and press firmly around perimeter to achieve a complete seal - ensuring that a minimum amount of air is trapped within the test compartment.



Insert syringe of 3ml of deionised water into the patch through its foam perimeter, at a 30° angle, so that it passes through the foam into the test compartment.

Inject 1.5ml of water into the test compartment.



Reposition the needle and remove the remaining air within the compartment.

Remove the needle and syringe and hold the syringe with the needle pointing upwards and expel the air.

Insert the syringe needle into the patch and inject the remaining water.



Withdraw and pull the solution back into the syringe and re-inject back into the patch.

Repeat at least four times and then extract as much solution as possible.

Remove the syringe from the patch and measure the conductivity of the solution using a suitable Conductivity Meter such as the Elcometer 138 on page 138.

Bresle Sampler Patches

The Elcometer 135A Bresle Sampler is a self-adhesive rubber film patch with a sealed compartment for sampling of soluble impurities from steel surfaces with a suitable solvent. The Elcometer 135A Bresle Samplers are also part of the Elcometer 138/2 Surface Contamination Kit, see page 142.

Elcometer 135A



STANDARDS: ISO 8502-6

Technical Specification	
Part Number	Description
E135A	Elcometer 135 Bresle Sampler
Tests per Kit	50
Test Area	1250mm ² , 12.5cm ² (1.93sq inches)
Sample Volume	2.6ml ± 0.6ml
Dimensions	52 x 52mm (2.0 x 2.0")

Bresle Patches

Elcometer 135B Bresle Patches are used to determine surface chloride contamination and are self-adhesive rubber film patches with a sealed compartment for sampling soluble impurities from steel surfaces with a suitable solvent.

Elcometer Bresle Patches are also available as part of the Elcometer 138 Bresle Salt Kit, see page 136.

Elcometer 135B



STANDARDS: ISO 8502-6

Technical Specification	
Part Number	Description
E135B	Elcometer 135 Bresle Patches
Tests per Kit	25
Test Area	1250mm², 12.5cm² (1.93sq inches)
Sample Volume	2.6ml ± 0.6ml
Dimensions	52 x 52mm (2.0 x 2.0")

Elcometer 138





Conductivity Meter

Incorporating a flat sensor, the Elcometer 138 Conductivity Meter can measure the conductivity of a solution from a single drop of a sample.

Users can either place a sample on the meter's flat sensor or immerse the meter directly in the solution being tested, giving the meter a broad range of applications, for example, measuring rainwater pollution levels or the electric conductivity (EC) of solutions used in agricultural operations.

The Elcometer 138 Conductivity Meter also includes a convenient salinity conversion indicator. The meter can be directly immersed in solutions to take measurements, enabling convenient testing of such solutions as river water.

Features:

- Highly precise measurements can be obtained from a single-drop sample Waterproof flat sensor
- Automatic range switching gives a wide measurement range of 1µs/cm to 19.9mS/cm
- When the conductivity value is above 20mS/cm or the salinity is above 1.1%, the display will flash
- Battery Alarm when the battery is low
- The "°C" indicator light appears when the sample is below 5°C (41°F) or above 35°C (95°F)
- Displays Conductivity (µS/cm and mS/cm) and/or Salinity (%)

Technical Specification

Part Number	Description
T13818515	Elcometer 138 Conductivity Meter
Measuring Range	1µS/cm - 19.9mS/cm
Repeatability	±1% full scale
Ambient Temperature	5°C - 35°C
Accuracy	±2% full scale ±1 digit (over 10 mS/cm: ±3% full scale ±1 digit)
Dimensions	150 x 27 x 16mm (6 x 1 x 0.6")
Weight	47g (1.7oz)
Packing List	2 x bottles of standard solution (1.41mS/cm), bottle of de-ionised water, 2 x CR-2032 lithium batteries, pipette, storage pouch and operating instructions

CSN Chloride, Sulphate & Nitrate Kit

The Elcometer 134 CSN Salt Kit is designed to accurately measure surface chloride, sulphate and nitrate ions in minutes and offers a single kit solution for testing in the field.

All the components of the Elcometer CSN Test Kits are pre-measured and pre-dosed for trouble free testing.

Results are recorded in parts per million (ppm) requiring no complicated calculations. Eleometer 134 CSN tests are all designed to use a ratio of 1:1 for easy conversion to μ g/cm².

Supplied in an ABS plastic carry case for easy portability around the site, each field kit is supplied with full instructions attached to the inside lid, together with:

- 5 x Chloride tests
- 5 x Sulphate tests, together with 1 x colorimeter, for sulphate testing
- 5 x Nitrate test strips
- 5 x Syringes (without needles)

Refill kits are available for all consumables.

Elcometer 134





STANDARDS: ISO 8502-5, ISO 8502-11, SSPC Guide 15

- · · ·	o :o !:
lechnical	Specification

Part Number	Description
E134-CSN	Elcometer 134 CSN Chloride, Sulphate & Nitrate Test Kit
Measuring Range	0 - 100µg/cm² (0 - 100ppm)
Scale Resolution	1µg/cm² (1ppm)
Sample Time	1 - 5 minutes (approximately)
Storage Temperature	Not exceeding 25°C (77°F)
Dimensions	360 x 320 x 140mm (14.2 x 12.6 x 5.5")
Weight	1.76kg (3.8lb)
Packing List	5 x tests (containing: 5 x chloride tests, 5 x nitrate test strips, 5 x sulphate tests 5 x syringes), 1 x colorimeter, carry case and operating instructions

Accessories

T134C	1 set of 5 Nitrate Tests
T134-KIT	Refill Kit for Elcometer 134 CSN

ELCOMETER 224 SURFACE PROFILE GAUGE

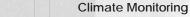
Accurate, repeatable and faster than ever before.

From surface profile to climate monitoring, dry film thickness to data management; Elcometer combines high quality products with simple data management, producing professional inspection reports at the click of a button. Now measures on flat or convex surfaces

Surface Profile



The Elcometer 224 digital surface profile gauge, available as either integral or separate probe versions, is faster than ever before.





The Elcometer 319 dewpoint meter records all the critical climate parameters for the coating's professional: surface, air & dewpoint temperatures, %RH & ΔT .

Coating Thickness



Up to 40% faster than other coating thickness gauges, the new Elcometer 456 provides you with accurate and repeatable readings. Integral & separate probes available.



ElcoMaster[™] 2.0 is the simple yet powerful software solution; combining all your inspection results instantly in one professional report.

See page 120

See page 150

See page 182

Chloride Ion Test Kit for Surfaces

Chloride salts left on the surface before the first coat is applied can result in the coating system being forced off the surface by corrosion or blistering before the full life of the coating has been reached. To ensure that the chloride has been removed it is essential that the surface is tested before the coating is applied.

Elcometer 134S test method: a latex sleeve is filled with a Chlor*Rid extract solution and stuck to the test surface where the solution is worked against the surface to extract the salts. The titration tube is inserted and the results can be recorded.

Elcometer 134S



STANDARDS: ISO 8502-5, SSPC Guide 15

Technical Specification		
Part Number	Description	
E1341	Elcometer 134S Salt Detection Kit for Blast Cleaned Surfaces	
Measuring Range	1 - 60µg/cm² (1 - 60ppm)	
Scale Resolution	1µg/cm² (1ppm)	
Tests per Kit	4	
Dimensions	185 x 125 x 110mm (7 x 5 x 4.5")	
Weight	250g (9oz)	
Packing List	4 x test kits each containing: titration tube snapper, strap, clip, pre-measured bottle of Chlor*Rid extract solution, sleeve, titration tube and operating instructions	

For Chloride Ion Test Kits for water and abrasives see pages 116 - 117



How to use a Chloride Ion Test Kit for Surfaces 1. Remove cap from 2. Firmly apply test sleeve 3. Insert the titration tube 4. Insert sleeve with extract 5. Immediately remove CHLOR*EXTRACT to test surface, allowing into the test sleeve.

solution bottle and pour extract solution to come entire contents into the test into contact with test sleeve.



surface.

solution and titration tube into the hole previously made in the box lid and

wait 11/2 minutes.

and read the number on the titration tube at the interface of the colour change. Pink is normal, white is the chloride level.

Elcometer 138/2





STANDARDS: AS 3894.6-A, AS 3894.6-D, SSPC Guide 15

Technical Specification

Part NumberDescriptionE138----2Elcometer 138/2 Surface Contamination KitMeasuring RangepH: 0pH to 14pH
Iron: 3,10, 25, 50, 100, 250, 500mg/I Fe²
Chloride: 30- 600µg/cm² (30 - 600ppm) ClDimensions300 x 220 x 75mm (11 x 8.6 x 3")Weight2.1kg (4.62lb)Packing List100 x pH test strips, 100 x Iron test strips, 40 x Chloride test strips, 50 x Bresle samplers, 3 x 5ml
(0.2fl oz) syringes, 3 x needles, 30ml (1fl oz) plastic beaker, carry case and operating instructions

Accessories

E135A	Bresle Sampler (Box of 50)
T13818517	3 x 5ml (0.1fl oz) Syringes
T13818518	3 x Needles
T13818519	Plastic Beaker, 30ml (1fl oz)
T99911344	Pure Water, 250ml (8.5fl oz) Bottle
T13820562	100 x pH Test Strips
T13820563	100 x Iron Test Strips
T13820564	40 x Chloride Test Strips

Surface Contamination Kit

Measuring the level of contaminants on a surface prior to application of the coating is essential to ensure the quality of the coating and that its optimum lifetime is achieved.

If the coating is applied to a contaminated surface, which is not properly prepared, it could fail prematurely resulting in costly recoating and high maintenance costs.

The Elcometer 138/2 Surface Contamination Kit provides the user with a means for testing invisible surface contaminants including:

- pН
- chloride ions
- iron
- salts

Chloride Test Strips

Chloride ions on a steel surface increase the probability that corrosion of the steel will take place even if a protective coating is applied. Chloride ions trapped under a coating in the presence of steel and moisture will form a corrosion cell. This corrosion process will result in premature failure of the protective coating and may cause blistering of coatings in immersion service.

The chloride test strips will indicate the concentration of chloride ions in the sample solution and if the area of sample collection and the volume of water is known the concentration can be measured in parts per million or micrograms per millilitre.

Elcometer 138/2



Technical Specification	
Part Number	Description
T13820564	40 x Chloride Test Strips

Iron Test Strips

Ferrous ions are an indicator of the corrosion of steel as they are formed when the iron oxidises as a result of a corrosion cell formed between the steel and oxygen in the presence of water. The ferrous ion test strips will also indicate the concentration of ferrous ions in a sample solution in the same ways as the chloride strips.

Elcometer 138/2

Technical Specification	
Part Number	Description
T13820563	100 x Iron Test Strips

pH Test Strips

These strips will determine if a solution or surface is acid or alkaline in nature. Acids form when certain gases are dissolved in water, for example chlorine in water produces hydrochloric acid, carbon dioxide in water produces carbonic acid, sulphur dioxide in water produces sulphuric acid all of which are corrosive to steel.

The presence of these contaminants can either be detected in a solution washed from the surface or by putting a wet ph Test Strip on to the dry surface. pH does not measure the concentration but it does indicate how acidic or alkaline the surface is. Alkaline surfaces are normally associated with either concrete surfaces that are to be coated or steel re-enforcement bars buried in concrete.

Elcometer 138/2



Technical Specification		
Part Number	Description	
T13820562	100 x pH Test Strips	

Elcometer 148





STANDARDS: ASTM E 70

pH Tester

pH is the measure of acidity of a liquid. The pH scale ranges from 0 to 14pH - where 0pH is acidic and 14pH is alkaline. This simple, easy to use instrument measures both pH and temperature using a single sensor.

In many industries, pH measurement is critical to the correct performance of processes. pH is temperature dependent thus the temperature of the sample under test will affect the pH value recorded.

The Elcometer 148 sensor has automatic temperature compensation, ensuring like-for-like measurements can be taken for meaningful comparison of the results.

The condition of the sensor is automatically monitored after each successive calibration and sensors can be easily replaced by the user as and when required.

- Simultaneously displays pH and temperature.
- Measurement hold / freeze function.
- Record maximum and minimum readings over a series of tests.
- °C / °F user switchable.
- Waterproof to IP57 and floats on water.
- Auto power off.
- Battery level indicator.

Technical Specification

Part Number	Description	
H1481	Elcometer 148 pH Tester	
	pН	Temperature
Range	0 to 14pH	0 to 89°C (32 to 192°F)
Resolution	0.01pH	0.1°C (0.1°F)
Accuracy	±0.03pH	±0.5°C (±1°F)
Battery	4 x 1.5v AAA	
Calibration	3 point at 7pH, 4pH and 9pH	
Dimensions	195 x 40 x 36mm (7.7 x 1.6 x 1.42")	
Weight	150g (5.3oz)	
Packing List	Elcometer 148 pH Tester, pH/Temperature s 7pH calibration sachet and operating instruc	ensor, 4 x AAA batteries, wrist strap, 4pH calibration sachet, tions.

AccessoriesT14821766pH/Temperature SensorT14821768-14pH Buffer Solution for Calibration: Capsules, Pack of 10T14821768-27pH Buffer Solution for Calibration: Capsules, Pack of 10T14821768-39pH Buffer Solution for Calibration: Capsules, Pack of 10T14821767-14.01pH Buffer Solution for Calibration: 100ml BottleT14821767-27pH Buffer Solution for Calibration: 100ml BottleT14821767-310.01pH Buffer Solution for Calibration: 100ml Bottle

ISO 8502-3 Dust Tape Test Kit

The Elcometer 142 Dust Tape Test kit allows assessment of the quantity and size of dust particles on surfaces prepared for painting. Dust on blast cleaned surfaces can reduce coating adhesion, leading to premature coating failure and sub-standard coating finish.

Used in conjunction with the Elcometer 145 Dust Tape Roller the kit can be used in accordance with the recommendations of BS EN ISO 8502-3 either as a pass/fail test or as a permanent record of the presence of dust. Supplied in a carry case for use in the field to assess surface cleanliness.

Elcometer 142



STANDARDS: AS3894.6-C, IMO MSC.215 (82), IMO MSC.244 (83), ISO 8502-3, US Navy PPI 63101-000

Technical Specification	
Description	
Elcometer 142 ISO 8502-3 Dust Tape Test Kit	
Chart with dust classes ranging from 0 - 5 with descriptions for accurate class placement	
210 x 297mm (8.27 x 11.69") Weight 250g (9oz)	
Microscope with 10x magnifier, 2 batteries (LR14), graticule, adhesive tape to specification ISO 8502-3 comparator display board, dust assessment plate, test record sheets (pack of 25) and operating instructions	
Test Record Sheet	
Display Board	

Dust Tape Roller

T14223003

T14219525

The Elcometer 145 Dust Tape Roller is used in conjunction with the Elcometer 142 Dust Tape Test kit to assess the quantity and size of dust particles on surfaces prepared for painting.

Adhesive Tape 1 Roll Pack

Dust Assessment Plate

The Dust Tape Roller presses the Elcometer 142 Dust Tape to the surface using a controlled constant force as required by BS EN ISO 8502-3 (BS 7079-B3:1993).





Technical Specification	
Part Number	Description
E1451	Elcometer 145 Dust Tape Roller
Load Exerted 39.2 to 49.0 N, (8.8 and 11.0 lbF) when spring fully depressed	
Dimensions	160 x 70 x 110mm (6.3 x 2.76 x 4.33") Weight 615g (21.7oz)

Elcometer 139



Amine Blush Swab Test Kit

When using amine cured epoxy resin coatings in a multi-layer system, if the original coating cures in a low ambient temperature and/or in a high humidity environment, problems - referred to in the industry as amine blush can develop. The presence of amine blush can lead to inter-coat adhesion failures if the film is re-coated.

The Elcometer 139 Amine Blush Swab Test Kit is a rapid colorimetric test designed solely for the use in the quick and immediate qualitative identification of amine blush (carbamates) on the surface of coatings using surface swabs. The presence of amine blush is indicated by a visual change of colour of the test solution when compared with a control sample.

Technical Specification	
Part Number	Description
E139A	Amine Blush Swab Test Kit
Dimensions	172 x 110 x 100mm (6.75 x 4.25 x 4.00") Weight 350g (12.3oz)
Packing List	20 x Polystyrene Sampler Test Tubes of 1.0ml (0.035fl oz) buffer solution, 1 x Test tube of Diluent Part A solution, 1 x Test tube of Diluent Part B solution, 2 x Diluent Transfer Pipettes, 3 x Test Part A dropper bottles - containing ACh-E powder (freeze dried), 3 x Test Part B dropper bottles - containing ATC powder (freeze dried), 1 x Test Part C dropper bottle - containing Chromogen DTNB solution, 1 x Bottle of Swab Solution - containing 25ml (0.89fl oz) of rubbing alcohol (70% IPA), 20 x Cotton Swabs (q-tips), 2 x Swab Templates - 2.54 x 2.54cm (1 x 1"), 1 x Pair of Tweezers, 1 x Re-sealable plastic bag for content disposal 1 x User Guide.

Elcometer 139

new	COCCUSE Martine Martin

Amine Blush Chip Screen Test Kit

The Elcometer 139 Amine Blush Chip Screen Test Kit is a rapid colorimetric test designed solely for the use in the quick and immediate qualitative identification of amine blush (carbamates) on the surface of coatings using small chips or shavings. The presence of amine blush is indicated by a visual change of colour of the test solution when compared with a control sample.

The Elcometer 139 determines whether amine blush is or is not present on the coating's surface.

Technical	Specification
recrimedi	specification

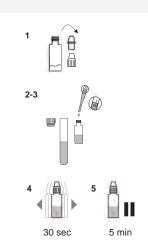
Part Number	Description
E139C	Amine Blush Chip Screen Test Kit
Dimensions	172 x 110 x 100mm (6.75 x 4.25 x 4.00") Weight 310g (10.9oz)
Packing List	20 x Polystyrene Sampler Test Tubes of 1.0ml (0.035fl oz) buffer solution, 1 x Test tube of Diluent Part A solution, 1 x Test tube of Diluent Part B solution, 2 x Diluent Transfer Pipettes, 3 x Test Part A dropper bottles - containing ACh-E powder (freeze dried), 3 x Test Part B dropper bottles - containing ATC powder (freeze dried), 1 x Test Part C dropper bottle - containing Chromogen DTNB solution, 1 x Scissors 1 x Re-sealable plastic bag for content disposal, 1 x User Guide.

Accessories		
T13923546	Test Tube Stand	
146		www.elcometer.com

Amine Blush Swab Test Kit

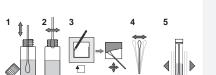
Elcometer 139

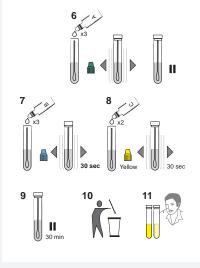
How to use an Amine Blush Swab Test Kit



Test Part A (green)

- 1. Remove the green bottle cap and dropper tip from the Test Part A bottle
- 2. Using the 1ml marker as a guide, remove 1ml of Part A Diluent green capped tube, using the appropriately colour coded transfer pipette
- 3. Add the 1ml Diluent into the appropriateTest Part A bottle
- 4. Replace the dropper tip and bottle cap and shake the diluted Test Part A bottle moderately for about 30 seconds.
- 5. Wait at least 5 minutes before using the prepared Test Part A Solutions.





Test Part B (blue)

Follow steps 1-5 above using the blue colour coding

- 1. Dip the cotton portion of a Cotton Swab (q-tip) into the Swab Solution bottle
- 2. Remove excess by rolling cotton tip on the inside of the bottle
- For each sample, using the Swab Template as a guide, swab a 2.5 x 2.5cm (1 x 1") area
- 4. Wave the Cotton Swab in the air until dry (about 2 minutes)
- 5. Place the Cotton Swab into a Sampler Test Tube, replace the top and shake for 30 seconds
- Add 3 drops of Test Part A (green cap), shake for 30 seconds and incubate (rest) the sample for 30 minutes at room temperature 10 - 30°C (50 - 86°F), avoiding direct sunlight.
- 7. Add 3 drops of Test Part B(blue cap), shake for 30 seconds
- 8. Add 2 drops of Test Part C (yellow cap), shake for 30 seconds
- Incubate (rest) the sample for 30 minutes at room temperature, avoiding direct sunlight
- 10. Remove and environmentally dispose of the Cotton Swab
- 11. Visually compare the results to the control sample within 10 minutes of test completion:

Amine blush is present if there is a detectably lower intensity of yellow colour observed in the test sample as compared to the control sample.

ELCOMETER 280 PULSED HOLIDAY DETECTOR

Making pulsed DC holiday detection safer, easier and more reliable

Rugged, shockproof and water resistant, the Elcometer range of DC, Pulsed DC, and Low Voltage Holiday Detectors are designed to meet the most exacting specifications. Ergonomic features and interchangeable probes make Elcometer's range the most versatile in the industry.

Pinhole Detection



The Elcometer 270 sets the standard for wet sponge detectors - high quality, low voltage detectors with a range of accessories to meet your requirements.



The Elcometer 266 High Voltage DC holiday detector's menu allows access to every major International Standard and automatically sets the required parameters.

Pulsed Holiday Detection



The new Elcometer 280 Pulsed DC holiday detector with three grounding options makes pipeline inspection faster and safer than ever before.



Elcometer offers a wide range of versatile accessories designed to meet every application and adaptors to work with your current brushes and probes.

See page 228

See page 224

See page 232



Climatic Testing

Climatic Conditions, Oven Profiling & Moisture Measurement

The monitoring of climatic conditions - such as temperature, relative humidity, dewpoint and moisture - in industry is often vital to the success of the application of a coating. These parameters determine both the conditions for the application of the coating, and the resulting quality and performance of the coated product.

Climatic Conditions: Elcometer offer a complete range of dewpoint and relative humidity meters, thermometers, dataloggers, moisture meters and anemometers to monitor climatic conditions.

In the protective coatings industry, moisture can form on the surface when the surface temperature is low enough to cause condensation from the atmosphere. The Dewpoint temperature (Td) is the point at which this occurs.

Monitoring the surface temperature (Ts) relative to the air temperature (Ta) and its relative humidity (%RH) allows the dewpoint temperature to be calculated and compared to the surface temperature. This difference in temperature (T Δ) is the key parameter dictating when it is safe to apply the coating.

The continuous monitoring of the climatic conditions during the cure process (drying) is required. If the temperature is too high, the coating can dry too quickly, leading to surface defects. If the temperature is too low, the cure time is extended, leading to delays in applying a further coat, other types of surface defects may affect the further coat, such as amine blush. **Oven Temperature Profiling:** The cure process for powder coating requires a specific temperature to be achieved for a specific period.

Monitoring the oven profile allows the user to ensure that the product is brought to the appropriate temperature and held at that temperature for the specified time. If the oven or product is too hot, the coating can burn, if it is too cold, the coating does not cure, leading to poor adhesion and appearance.

Moisture Measurement: The presence of moisture within a material will result in poor adhesion, premature coating failure and poor appearance. For example, applying a powder coating to a damp wooden panel will cause steam to be created when the panel passes through the curing oven, thus causing damage to the coating.

Climatic Conditions

elcometer

Elcometer 319

STANDARDS: BS 7079-B4, IMO MSC.215(82), IMO MSC.244(83), ISO 8502-4, US Navy NSI 009-32, US Navy PPI 63101-000

Dewpoint Meter

A hand-held Dewpoint meter with manual and interval data logging in one gauge

Integrated magnets allow remote data monitoring on steel substrates

Stores 25,000 records in up to 999 batches

USB and Bluetooth® data output to a PC or PDA

Dustproof and waterproof gauge with fully sealed sensors (equivalent to IP66)



Large easy to read measurements in degrees °C or °F



View up to 5 user selectable statistics on screen



Review individual readings

- www.elcometer.com

da signal

Climatic Conditions

Easy to use, intuitive multi-lingual menu structure

Elcometer 319



Measure and record climatic parameters:

- Relative humidity
- Air temperature
- Surface temperature
- Dewpoint temperature
- $T\Delta$ (the difference between surface temperature and dewpoint)
- Dry Bulb temperature
- Wet Bulb temperature
- External temperature correction (K-type)
- Specific Humidity

Large, customer definable illuminated display operates over the full temperature range

Visual and audible indication of user defined limits against any or

> This rugged gauge is designed to measure and record all relevant climatic parameters required to determine whether the conditions are suitable for painting.



all parameters

- www.elcometer.com

151

Climatic Conditions

elcometer

Elcometer 319



STANDARDS: BS 7079-B4, IMO MSC.215(82), IMO MSC.244(83), ISO 8502-4, US Navy NSI 009-32, US Navy PPI 63101-000

Dewpoint Meter

Accurate

- Meets ISO 8502-4
- Rapid response time
- Each instrument is supplied with a Calibration Certificate
- Readings are switchable between Celsius and Fahrenheit
- · Each set of readings is time & date stamped

Simple

- Easy menu-driven user interface in multiple languages
- Clear, illuminated display showing up to five parameters
- Arrow indicators show temperature trends

Flexible

- The gauge can be used as either a hand-held Dewpoint meter or as a remote data logging monitor[†]
- Integrated K-Type connector allows measurement of surface temperature during remote logging
- Selecting the "Te" mode transforms the gauge into a simple thermometer ideal for measuring a coating's temperature prior to application or other external temperatures (Te)
- Hold/freeze function allows manual readings to be taken and reviewed before being logged into the memory



Dewpoint Meter

Elcometer 319

Durable

- Manufactured from temperature resistant materials ensuring safe use in climates ranging between -20°C (-4°F) and +80°C (+176°F)
- Waterproof and dust proof rating equivalent to IP66
- The rugged and ergonomic design extends to include durable industrial sensors ideal for harsh environments
- The instrument's clear illuminated display operates over its full temperature range

Versatile

- Data can be downloaded to a PC via USB or Bluetooth[®] and evaluated using ElcoMaster[™] 2.0 Software[†]
- Each gauge can be powered by either 2 AA batteries (for up to 400 hours[#] use) or directly via the USB cable
- Adjustable limits can be set for each measurement parameter which triggers visual and audible alarms whenever a limit is exceeded even if it is not displayed on the screen



Te - ideal for use as a simple thermometer



Remote monitoring of climatic parameters



Waterproof and rugged to IP66

The Elcometer 319 Dewpoint Meter can be used as a hand-held gauge or a stand alone data logger - ideal for monitoring climatic conditions over a period of time.

Elcometer 319

Dewpoint Meter

Technical Specification			<u> </u>
Model	Standard Gauge	Τομ	Gauge
Part Number	G319S	Ga	319T
Reading Parameters - RH, Ta, Ts, Td, T Δ , Tdb, Twb ¹ , SH ¹	-		
Statistics - number of readings, standard deviation, mean, coefficient of variation, minimum, maximum			
Dustproof & Waterproof Gauge with Fully Sealed Sensors - equivalent to IP66			
Integral Magnets - secure the gauge during logging			
High/Low Limits - audible, visual, red/green LED alarms can be set against any or all parameters			•
Multilingual Menus			
Backlight - user selectable			
K-Type Connector for External Measurement			
Memory - with reading and statistic review	Last 10 records	25,000 recoi	ds in 999 batches
Manual Logging			
Interval Logging ²		Adjustable betwee	n 1 second and 1 hou
USB and Bluetooth Wireless Data Output			
ElcoMaster™ 2.0 & ElcoMaster™ Mobile Software			
Certificate	•		•
	Temperature Range	Accuracy	Resolution
Gauge [#]	-40 to +200°C (-40 to +392°F)	±0.5°C (±1°F)	0.1°C (0.1°F)
Air Temperature (Ta)	-20 to +80°C (-4 to +176°F)	±0.5°C (±1°F)	0.1°C (0.1°F)
Surface Temperature (Ts)	-20 to +80°C (-4 to +176°F)	±0.5°C (±1°F)	0.1°C (0.1°F)
External K-Type Thermocouple (Te)	-20 to +80°C (-4 to +176°F)	±0.5°C (±1°F)*	0.1°C (0.1°F)
Relative Humidity (RH)	0 to 100%RH	±3%RH	0.1%
Gauge & LCD Operating Range	-20°C to +80°C (-4°F to +176°F)		
Power Supply	2 x AA 1.5V Batteries or via USB Cable		
Battery Life	Manual Mode: Greater than 40 hours (Backlight Off) Interval Logging: up to 400 hours (1 reading every 10 minutes)		
Dimensions	180 x 75 x 35mm (7 x 3 x 1.4")		
Weight	300g (0.66lb)		
Packing List	Elcometer 319 Dewpoint Meter, calibration certificate, USB cable instructions		
Do not expose the gauge to temperatures outside the gauge and LCD ope	erating range	¹ Calcu	ated Value

* Accuracy ±2°C (4°F) with K Type probes supplied by Elcometer. Probes supplied by other manufacturers may vary.

²With Part Number T31920162

* Top Model only

Magnetic Surface Temperature Probe; -40 to +200°C (-40 to +392°F)
Liquid Temperature Probe; -200 to +1100°C (-328 to +2012°F)
USB Cable
Wrist Strap
Protective Carry Case/Pouch

• Certificate supplied as standard.

Digital Hygrometers

The **Elcometer 308 Hygrometer** has been specifically designed for use in very hot climates where the surface temperature of the substrate can exceed the paint manufacturer's recommended limits for successful painting.

Painting outside recommended limits can have a detrimental affect on the performance and lifetime of the coating. The Elcometer 308 Hygrometer provides a simple and fast measurement of relative humidity and surface temperature.

The **Elcometer 309 Delta T Hygrometer** provides a simple and fast measurement of the two critical climate parameters within coatings:

- Delta T (TΔ): The difference between the surface temperature (Ts) and the dewpoint temperature (Td). When TΔ is less than 3°C (5°F) painting should not occur.
- Relative Humidity (RH): This is the amount of water vapour taken up by air. Expressed as a percentage, RH is dependent on the air temperature.

Elcometer 308 & 309





Elcometer 308

B Elcometer 309

С

STANDARDS: BS 7079-B4 (Elcometer 309), ISO 8502-4 (Elcometer 309)

Technical Specification

Model	Elcometer 308 Hygrometer	Elcometer 309 Delta T Hygrometer
Part Number	G3081	G3091
	Ts RH	
Operating Range	-20°C to +80°C (-4 °F to +176°F)	-20°C to +80°C (-4 °F to +176°F)
Air Temperature (T∆)		-20°C to +80°C (-4 °F to +176°F)
Surface Temperature (TS)	-20°C to +80°C (-4 °F to +176°F)	-20°C to +80°C (-4 °F to +176°F)
Relative Humidity (RH) & Accuracy	0% to 100% RH (±3%)	0% to 100% RH (±3%) (Default upper limit 75%, user adjustable)
Resolution	0.1°C (0.1°F) / 0.1%	0.1°C (0.1°F) / 0.1%
Power Supply	2 x AA 1.5V Batteries or via USB Cable	2 x AA 1.5V Batteries or via USB Cable
Battery Life	Greater than 40 hours (Backlight off)	Greater than 40 hours (Backlight off)
Certificate	•	•
Dimensions & Weight	180 x 75 x 35mm (7 x 3 x 1.4") 300g (10.6oz)	180 x 75 x 35mm (7 x 3 x 1.4") 300g (10.6oz)
Packing List	Elcometer 308 Hygrometer, wrist strap, 2 x AA batteries, protective carry case/pouch with belt clip, RH & surface probe calibration certificate and operating instructions.	Elcometer 309 Delta T Hygrometer, wrist strap, 2 x AA batteries, protective carry case/pouch with belt clip, RH probe calibration certificate and operating instructions.

Accessorie	Accessories	
T99923480	Protective Carry Case/Pouch	
T99921325	USB Cable	
T99916063	Wrist Strap	
TCAL-308F	Optional Full Calibration Certificate	

• Basic calibration certificate supplied as standard.

Climatic Conditions

elcometer

Tdb Twb RH

Elcometer 116



STANDARDS: ASTM E 337-B, BS 2842

Whirling & Sling Hygrometers

These instruments are designed to determine the dewpoint and relative humidity at any given time.

The Elcometer 116A Whirling Hygrometer is available in Celsius scale only. A guide for Relative Humidity (RH) determination is supplied with each instrument and the dewpoint can accurately be obtained using the Elcometer 114 Dewpoint Calculator.

The Elcometer 116C Sling Hygrometer, shown as the black unit in the photograph, is a convenient, self contained instrument with an inbuilt slide rule for the calculation of %RH and dewpoint. It has spirit filled thermometers and is available in °C or °F scales.

- Manual operation
- Spirit filled thermometers

Technical Spec	ification		
Part Number	Description		
G116A1	Elcometer 116A Whirling Hygrometer - Metri	ic °C	
G116C1	Elcometer 116C Sling Hygrometer - Metric °	С	
G116C2	Elcometer 116C Sling Hygrometer - Imperial	۱°F	
Measuring Range	-5°C to 50°C (23°F to 122°F)		
Dimensions	17 x 22mm (6.9 x 10")	Weight	300g (0.6lb)
Packing list	Elcometer 116 Whirling Hygrometer or Elcometer 116 Sling Hygrometer, slide rule table and operating instructions		
Accessories			
T1164441-	Elcometer 116A Spare Thermometer (°C)	T1164442-	Elcometer 116A Spare Thermometer - °F
T1164478-	Elcometer 116C Spare Thermometer (°C)	T1164479-	Elcometer 116C Spare Thermometer - °F
T1164487-	Elcometer 116A Wicks (Pack of 5)	T11600212	Elcometer 116A Replacement Slide Rule

Elcometer 114

T1164480-

Dewpoint Calculator

Elcometer 116C Wicks (Pack of 4)



This provides accurate values of Dewpoint and Relative Humidity (RH) from the wet and dry bulb temperatures measured by a Whirling or Sling Hygrometer.

The range of the Elcometer 114 is -10°C to 50°C (14°F to 122°F) and has an accuracy of \pm 1% with respect to standard tables.

Technical Specification		
Part Number	Part Number Description	
G1142	Elcometer 114 Dewpoint Calculator	

Elcometer 113

Magnetic Thermometers

The Elcometer 113 Magnetic Thermometer continuously indicates the surface temperature of steel and other magnetic material.

The thermometers are based on a bimetallic strip and therefore do not require batteries but do require time to adjust to the temperature.

The Elcometer 113 is available in a number of scale ranges and as an economy version.

T	S	

(Technical Specif	ication	
Part Number	Description	Scale Range
G1131	Elcometer 113 Magnetic Thermometer	-35°C to 55°C
G1132	Elcometer 113 Magnetic Thermometer	0°C to 120°C
G1133	Elcometer 113 Magnetic Thermometer	-20°C to 250°C
G1134	Elcometer 113 Imperial Magnetic Thermometer	0°F to 500°F
G1131B	Elcometer 113 Economy Magnetic Thermometer	-35°C to 55°C
G1132B	Elcometer 113 Economy Magnetic Thermometer	0°C to 120°C
Dimensions	15 x 19 mm (0.5 x 0.7")	
Weight	56g (1.9oz)	
Packing List	Elcometer 113 Magnetic Thermometer, protective pouch	and operating instructions

Paint Thermometer

It is often important to ensure the temperature of the coating to be applied is at a temperature which will ensure a suitable application.

The Elcometer 210 Paint Thermometer is supplied with a clip to enable the thermometer to be hooked on to the edge of a paint can allowing accurate temperature measurement of the paint.

Elcometer 210



_	
Т	S
	0

Technical Specification	
Part Number	Description
G2101	Elcometer 210 Paint Thermometer
Scale Range	-40°C to 70°C (-40°F to 160°F)
Dimensions	300mm (12") length with a 45mm (1¾") dial
Weight	34g (1.2oz)
Packing List	Elcometer 210 Paint Thermometer

Elcometer 212





Digital Pocket Thermometer

The Elcometer 212 is a digital, pocket size thermometer ideal for day to day use.

Incorporating a fast response stainless steel liquid or surface probe, the Elcometer 212 provides temperature readings in under four seconds.

Housed in a water resistant case with integrated rubber seals and a moulded flush window, preventing dirt and leaks damaging the LCD display, the Elcometer 212 is ideal for use in the harshest of environments.

The probe conveniently folds back into the side of the instrument, preventing damage when not in use.

- Liquid or surface probe options available
- User switchable between °C and °F
- Resolution can be set to 0.1°C (0.1°F) or 1°C (1°F)

Ts

Technical Specification	
Part Number	Description
G2121A	Elcometer 212 Digital Pocket Thermometer with Liquid Probe
G2122A	Elcometer 212 Digital Pocket Thermometer with Surface Probe
Measuring Range	-49.9°C to +299.9°C (-58°F to +572°F) user selectable
Operating Temperature	-20 to 50°C (-4 to 58°F)
Resolution	0.1°C (0.1°F) or 1°C (1°F) user selectable
Accuracy	±0.4°C (±0.7°F) up to 199.9°C (392°F), ±1°C (±1.8°F) above 199.9°C (392°F)
Probe	K-type Thermocouple
Display	14mm LCD
Battery Type	2 x CR2032 lithium coin cell
Battery Life	Approximately 1500 hours
Auto Switch Off Time	10 minutes
Case Dimesions	19mm x 47mm x 153mm (0.7" x 1.9" x 0.7")
Weight	97g (3.4oz)
Packing List	Elcometer 212 Digital Pocket Thermometer with batteries fitted and operating instructions

Climatic Conditions

Digital Waterproof Thermometer

The Elcometer 213/2 Digital waterproof thermometer offers the latest microprocessor technology, superior durability and is designed for reliability and ease of use.

Features:

- Rubber bumper seals for impact resistance
- Waterproof case (IP66 & IP67 protection)
- Extruded aluminium case for superior durability
- °C/°F switchable
- Easy to read LCD display

Probes are available to purchase separately.



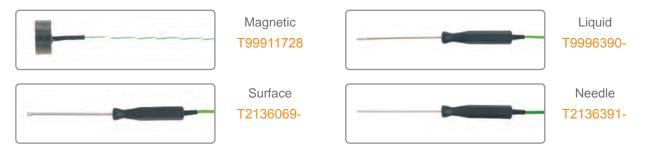
Technical Specification

Part Number	Description	Certificate
G2132	Elcometer 213/2 Digital Thermometer*	0
Operating Range [†]	-49°C to +1372°C (-56°F to 2500°F)	
Accuracy	±1% of the reading ±1 digit	
Resolution	0.1°C (0.1°F) up to 299.9°C (572°F), 1°C (1°F) above 299.9°C (599.9°F)	
Battery Life	5,000 hours	
Power Supply	1 x MN1604/PP3 (9V) battery	
Dimensions	35 x 60 x 115mm (1.4 x 2.4 x 4.5")	
Weight	194g (0.42lb)	
Packing List	Elcometer 213/2 Digital Waterproof Thermometer, battery, carry case and operating ins	tructions

*Probes are not supplied as standard with the Elcometer 213/2; please select from the list below † Operating range is dependent on probe used

Accessories		
T9991728	Magnetic Surface Probe,13mm Diameter (0.51)	Range: -50°C to 150°C (-58°F to 302°F)
T2136069-	Surface Probe,130 x 4.2mm Diameter (5.11 x 0.17")	Range: -50°C to 600°C (-58°F to 1112°F)
T9996390-	Liquid Probe,130 x 3mm Diameter (5.11 x 0.12")	Range: -50°C to 850°C (-58°F to 1562°F)
T2136391-	Needle Probe, 130 x 3mm Diameter (5.11 x 0.12")	Range: -50°C to 400°C (-58°F to 752°F)

Other probes available on request. Contact Elcometer for further information.



• Certificate available as optional extra. Order as a separate line item adding the pre-fix QC to the Part Number e.g. ordering part number QCG213----2 would purchase a calibration certificate for the model G213----2.





С

Ts

Elcometer 214L





IR Digital Laser Thermometer

The Elcometer 214 is a simple, easy to use, non contact thermometer which safely and accurately measures surface temperature of non-reflective materials using infrared technology.

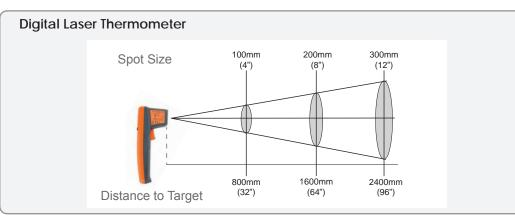
With a user switchable measuring range -35°C to 365°C or -31°F to 689°F, a digital display of the temperature is produced in less than one second.

- Non-contact technology with laser spot indicator
- °C / °F user switchable
- Fast, 1 second scanning of any surface
- Measure objects as small as 25mm (1")
- Distance-to-Target Ratio of 8:1
- Easy to read LCD display

The Elcometer 214 IR Digital Laser Thermometer has a D/T ratio (Distance-to-Target) of 8:1 and measures the emitted energy from a target spot one-eighth the size of the working distance.

As can be seen in the diagram below, if the distance from the sensor optics to the target is $200 \text{mm} (8^{\circ})$ for example, the diameter of the measured area is $25 \text{mm} (1^{\circ})$.

Technical Specifica	ation		
Part Number	Description		
G214L3	Elcometer 214 Infared Digital Laser Thermo	meter	
Measuring Range	-35°C to 365°C (-31°F to 689°F)		
Ambient Temperature	0 to 50°C (32 to 122°F)		
Resolution	0.2°C (0.5°F)		
Accuracy	±1.5°C (2.7°F)		
Distance-To-Target	8:1, 25mm (1") spot size		
Emissivity	Fixed at 0.95		
Response Time	1 second		
Battery Type	2 x LR03 (AAA)	Battery Life	14+ hours continuous use
Dimension	166 x 34 x 64 (6.5 x 1.3 x 2.5")	Weight	113g (3.98oz)
Packing List	Elcometer 214 Infared Digital Laser The operating instructions	rmometer, 2 x AA	A batteries (fitted), wrist strap and



Climatic Conditions

Climate Monitoring System

The Elcometer 320 is a powerful system which accurately and remotely monitors climatic parameters in up to 254 locations.

Elcometer 320

STANDARDS: BS 7079-B4, IMO MSC.215(82), IMO MSC.244(83), ISO 8502-4, US Navy NSI 009-32, US Navy PPI 63101-000

supplied with



С

Elcometer 320



Boundary for RH					
Please setup the boundary values for RH					
Three Zones					
35	50.5		75.5	100	1.
			•		
		-			
		From	To		
Zone 1		0.00	49.99	Comm	
Zone 2		50.00	74.98	Velow.	
Zone 3		75.00	100.00	Red	
Click next to continue					

	894 (%)	(514 Jps/86)	Ta ("F)	To (*F)	Ta (*F)	
5.05/2010 06.45.25		12.45	72.8	75.8	.88.7	
5-100-2020 DE-45-28	28.38	20.34	71.4	76.8		
100,200,00.00.20	28.17	25.88	72.4	75.4	181	
5.45.2010 06.55.00	2632	00.02	71.6	72.4	362	
5-60/2010 Demola		30.30	71.9	72.6	36.3	
5.455 (MIL) 109-115-127	25.86	35.30	72.8	72.8	36.5	
1/00/2010 00:10:31	25.N	30.27	72.4	72.0	364	
5-90, 200 9945.04	23.68	30.44	72.5	72.2	263	
5.05.053 09.25.05	25.34	30.44	222	72.4	34.9	
5-65/2010 09-25-37	25.42	36.51	72.0	T2.6	37.2	
5-03-2016 09-30-30	25.30	30.56	72.0	T2.F.	.57.5	
101-003-00-05-08	25.00	10.72	73.2	72.6	87.2	
5-05-2010 00-40-40	25.30	30.72	73.2	72.9	82	
5-103-2010 00-43-42	25.30	30.79	73.5	75.0	373	
5.05.0000 09.5011	36.95	12.86	79.5	THE	16.0	
5-100/2009 08:54 28	25.30	31.00	73.5	THE	37.5	

Technical Specification

Climate Monitoring System

The Elcometer 319 is connected to a signal tower and alarm via an embedded PC which is connected to the control and monitoring computers via standard Ethernet TCP/IP or by Bluetooth[®] for remote monitoring.

Through the simple use of the internationally recognised red, yellow, green traffic light sequence, $ElcoMonitor^{TM}$ allows Quality Managers to see, at a glance, the environmental conditions of up to 254 locations from the comfort of their office chair.

ElcoMonitor[™] software incorporates set up wizards which guide the User through the initial set up of each Elcometer 320 Monitoring Station. Once a station has been assembled and switched on, ElcoMonitor[™] searches for all the active monitoring stations.

Each station can be set up remotely using ElcoMonitor™ Software.

Station set ups include:

- Which two climate parameters to be used for each station
- User definable red, yellow and green warning limits
- Flashing red light additional warning parameter
- Data recording frequency
- Warning buzzer alarm duration

Username and passwords are used to ensure that only approved administrators can amend the set up of each station.

All measurement values (RH, SH, Ta, Ts, T Δ) from each station are transmitted back to ElcoMonitorTM allowing remote investigation of all the environmental conditions.

Individual reports for each monitoring station can be generated from within ElcoMonitor™ or archived in spreadsheet form for further analysis.

Elcometer ElcoMonitor™ M	lonitoring System:	Certificate
Part Number	G320-1	٠
Measuring Parameters	RH, SH, Ta, Ts, T∆	
Connectivity	Ethernet TCP/IP Network or BlueTooth® The embedded PC will automatically connect to a wired TCP/IP network with which will allocate it an IP address	ם DHCP,
Number of Stations	Maximum of 254 individual Elcometer 320 stations can be connected	
Embedded PC	eBox 3300-JSK with 2 x RS232 connections - or equivalent	
Central PC Requirements	Minimum Requirement of Windows XP with 1 GB RAM and 1GB free HD; 10 Screen Resolution; Connection to the same Ethernet TCP/IP network as mo - preferably on the same subnet; Bluetooth connections can be made via an USB Bluetooth [®]	nitoring stations
Packing List	Elcometer 319 Top Dewpoint Meter with calibration certificate, Light and aud system with power supply, Elcometer 320 Climate Monitoring System Base supply, Flash Card, Connection cables, ElcoMonitor [™] Log and ElcoMonitor Software, Bluetooth USB dongle	Unit and power

Certificate supplied as standard.

162

Anemometer

The Elcometer 410 Anemometer is a portable, pocket size instrument for taking accurate readings of wind speed.

The lightweight impeller with high precision jewel bearings provides very accurate airflow measurements even at low speeds. The impeller can easily be replaced without the need to return the unit to Elcometer.

The wind speed can be displayed in various measurement units; indicating current speed, maximum speed or average speed.

Elcometer 410





Part Number	Description	Description			
G410-1	Elcometer 410 Anemometer				
Functions	Current wind speed (3 second average) Average speed since power on (AVG) Maximum 3 second gust since power on (MAX) Data Hold				
Measurement Units	Knots (kt), metres per second (m/s), kilometres per hour (km/h), miles per hour (mph), feet per minute (fimin) and Beaufort Force (B)				
Operating Range	0.4m/s to 60m/s (0.8 to 135.0mph)	0.4m/s to 60m/s (0.8 to 135.0mph)			
Specification Range	0.4m/s to 40m/s (0.8 to 89.0mph)				
On-axis Accuracya	±3% of reading or least significant digit, whichever is t	he greater			
Off-axis Response	-1% at 5°, -2% at 10°, -3% at 15°				
Calibration Drift	<1% after 100 hours operation at 7m/s				
Resolution	0.1 kt, m/s, km/h, mph. 1 ft/min below 1999 ft/min, 10 ft/min above 2000 ft/min. 1 Beaufort (0 to 12)				
Operating Temperature	-10°C to +55°C (14°F to 131°F)				
Storage Temperature	-30°C to +60°C (-22°F to 140°F)				
Power Supply	1 x CR2032 Lithium Coin Cell				
Battery Life	Approximately 300 hours				
Auto Switch Off	45 minutes after last key press				
Dimensions	Instrument Only: Instrument and Protective Cover:	122 x 42 x 20mm (4.8 x 1.6 x 0.8") 122 x 46 x 26mm (4.8 x 1.8 x 1")			
Weight	Instrument Only: Instrument and Protective Cover:	65g (2.3oz) 102g (3.6oz)			
Packing List	Elcometer 410 Anemometer, protective cover, lanyard	, 1 x CR2032 battery and operating instructions.			

T41021404Portable Mini Tripod (including Tripod Clamp)T41021405Tripod Clamp (Securely holds the Elcometer 410 and will fit any standard tripod)T41021406Replacement Impeller

Elcometer 215

Oven Data Logger

The Elcometer 215 is an easy to use oven data recorder, used to measure and store the temperature profiles of both the sample and the oven during the cure process. Both the thermal barrier and heat sink are constructed from stainless steel.

Specifically designed for powder or liquid coating batch and conveyor ovens

Measure temperature both horizontally and vertically as the component is passed through the cure process

Ideal in situations where powder coated thickness is inconsistent

Measures up to 6 temperatures at one time

Start and stop logging at a pre-set temperature

Memory stores up to 260,000 readings, or 8 production runs

Variable measurement interval, date, time, °C / °F

Elcometer 215 Oven Data Logger

elcometer

Display the results of every stored reading, including Cure-Index

Large multilingual menu-driven display for easy operation

Oven Data Logger

Elcometer 215

Flexible evaluation of data

- Quick display the logger display shows maximum temperature and Cure-Index figure, percentage and pass/fail sign, as a value or graphic representation for each probe
- Logger to printer a complete, full-colour report can be printed directly to any HP printer using the optional link.
- Extensive analysis comprehensive calculations and fully customisable reports are easily produced as each system is supplied with the powerful data analysis software. See page 167 for details.

Simple 3-step operation for basic features:

- 1. Place the probes on the product and switch on
- 2. Place the logger in the box and send it through the oven
- 3. Read the results from the display or send them to a printer or PC

Elcometer 215 Temperature Probes

A wide range of K-Type temperature probes is available with 1.5m (4'9"), 3m (9' 8") or 6m (19' 7") cable length. The Elcometer 215 can be used with a combination of up to 6 probes simultaneously and feature:

- · Perfect contact between probe and surface
- Low mass and optimised shape to avoid influence on temperature of sample
- Extremely strong, highly flexible and easy to clean Teflon [®] coated cables
- Air temperature probe available with either a clamp or magnet
- Clamp surface probe small, elegant surface probe for any type of material
- Magnetic Surface probe suitable for use on magnetic surfaces, this probe has a PTFE coated grip for safe removal from the substrate with a flexible metal probe arm
- Combined Clamp / Magnetic Air and Surface probe - a versatile probe, especially useful when a variety of magnetic and non magnetic samples is being used

Probe Identification Tags

Available as an accessory, these brass tags are an effective way of identifying the probes attached to the data logger. Each tag is 27mm (1") in diameter and has a nickel plated 100mm (3.94") steel chain, numbered 1 - 6



Clamp air probe



Clamp surface probe



Magnetic surface



Combined probe



Probe ID Tags

Each Teflon coated high temperature resistant probe cable is easy to clean after each run

Elcometer 215

Oven Data Logger

Technical Specificatio	n		С
Part Number	Description		Certificate
G2152S	Elcometer 215 Oven Data Logger,	Standard Kit	0
G2152T	Elcometer 215 Oven Data Logger,	Top Kit	0
Temperature Range	-200°C to 1300°C (-328°F to 2372°	ΈF)	
Accuracy	5°C to 500°C: ±0.5°C, >500°C: ±1.	0°C (41°F to 932°F: ±1.0°F; > 9	32°F: ±2.0°F
Operating Temperature	-30°C to 65°C (-22°F to 149°F)		
Resolution	0.1°C (0.2°F)		
Measuring Intervals	Adjustable from 8 per second to 1	per hour	
Memory	260,000 readings or 8 production r	uns	
Power Supply	2 x AA batteries		
Data Output	USB / PCL3		
Dimensions	153 x 101 x 23mm (6 x 4 x 0.9")		
Weight	450g (15.8oz)		
	Standard Kit	Top Kit	
Thermal Characteristics	Thermal Barrier without Heat Sink	Thermal Barrier with	n Heat Sink
	100°C (212°F) for 140 minutes 150°C (302°F) for 80 minutes 200°C (392°F) for 60 minutes 250°C (482°F) for 50 minutes	100°C (212°F) for 3 150°C (302°F) for 1 200°C (392°F) for 1 250°C (482°F) for 1	95 minutes 30 minutes
Dimensions	245 x 245 x 115mm (9.65 x 9.65 x	4.5")	
Weight	4kg (8.8lb)	6kg (13.2lb)	
Packing List	Elcometer 215 Oven Data Logger, block (Top Kit), Elcometer 215 S operating instructions		
Probes			
	1.5m (4'9")	3m (9'8")	6m (19'7")
Clamp Air Probe	T21521275	T21521276	T21521277
Magnetic Air Probe	T21521287	T21521288	T21521569
Clamp Surface Probe	T21521278	T21521279	T21521280
Magnetic Surface Probe	T99921281	T99921282	T99921283
Magnetic, Clamp Air & Sur	face Probe T21521284	T21521285	T21521286
Accessories			
T21521241 Pr	robe Identification Tags (Pack of 6)		
T21521222 Th	nermal Barrier for Elcometer 215 Standa	ard Kit	
T21521217 Th	nermal Barrier for Elcometer 215 Top Ki	t (Heat Sink Block not included)	
T21521219 He	eat Sink Block for Elcometer 215 Top K	it	

• Certificate available as optional extra. Order as a separate line item adding the pre-fix QC to the Part Number e.g. ordering part number QCG215----2T would purchase a calibration certificate for the model G215----2T.

Data Logger to PC USB Cable

Data Logger to HP Printer Cable

T21521220

T21521221

Oven Data Logger Software

The Elcometer 215 Oven-Logger is supplied with software which has been designed specifically for the powder and paint cure processes.

Features include:

- Informs you immediately after the process whether the paint is sufficiently cured or if the process has failed
- 5 languages English, French, German, Spanish and Italian
- Cure specifications from the powder supplier can be applied with upper and lower limits
- Important information, such as the thermostat settings, track speed, type of paint, client data etc. can be added to print a complete quality report
- · Connects to an HP printer for immediate results

A User Settings Wizard is incorporated, making it easy to add fields such as sample rate, paint type, temperature units, cure specification, probe names, date and time.

It is easy to create your own paint library, complete with cure specifications.

The Download Logger Wizard makes downloading data easy.

The Outgoing Mail configuration, enables any report to be quickly emailed. All reports produced can be personalised to show your name, address, logo and website automatically.

Advanced calculation functions combined with enhanced process files make it possible to evaluate every part of the cure process and quickly judge the oven performance. Adjustments, such as line speed or oven temperature, can then be made.

Each batch of data can be viewed and analysed in various formats.

Elcometer 215



- 1. Track speed of conveyer line
- 2. Elapsed time in the oven
- 3. Temperature tolerance band statistics
 - Temperature readings and statistics

Image: Section suggest and the section of t	But results of the second seco	- Oane 10 - Oane 10 - Oane 10
	P	-

1. Insert company logos or photographs of the component

2. Select either a quick report, or configure a custom report via this Wizard

Using an Over Data Logger

Monitoring the oven profile allows the user to ensure that the product is brought to the appropriate temperature and held at that temperature for the specified time. If the oven or product is too hot, the coating can burn, if it is too cold, the coating does not cure, leading to poor adhesion and appearance.

Not all components are alike, and are rarely of a uniform density. This means that the oven temperature settings, if not adjusted to suit the component being coated, may over and/or under heat a component – leading to coating burn and/or curing issues of the powder coating.

Whilst the instrument used is known as an oven logger, it is not the oven temperature per se, that is the critical measurement, but the temperature across the whole of the component.

An oven logger is a data logging device with several connections for thermocouples which are in turn attached to key areas of the component. The instrument is placed in an insulated box to protect it from the high temperatures and passes together with the component through the oven, recording the temperature profile throughout the process.

Elcometer 7410 & 7420



The Elcometer 7410 is an accurate and easy to use non-invasive instrument for non-destructive measurement of moisture content of concrete.

The electrodes transmit parallel low frequency signals, calibrated to give average moisture content by comparing the change in impedance between damp and acceptably dry concrete.

• Calibrated ready for use on concrete

Pinless Moisture Meters

- Instant readings on a clear, easy to read scale
- Fully portable, battery operated and non-destructive

Technical Specification Part Number Description Certificate K0007410M001 Elcometer 7410 Concrete Moisture Meter • Concrete 0 - 6%, Floor screed 0-10% Measuring Range Concrete, gypsum floor screed Substrate Type Measurement Depth 12.5mm (0.5") Dimensions 155 x 85 x 43mm (6.1 x 3.3 x 1.7") Weight 298g (10.5oz) Power Supply 9V PP3 battery (6F22 (PP3) type) Packing list Elcometer 7410 Concrete Moisture Meter, battery, carry case, calibration certificate and operating instructions

Elcometer 7420



Digital Moisture Meter

Handy and easy to use, the Elcometer 7420 does not use pins and therefore does not damage the substrate under test.

The gauge is placed on to the material to be evaluated and quickly indicates the degree of moisture in concrete, fibreglass or wood, to a depth of 30mm (1.2")

- Uses high frequency methods
- · Digital display with moisture/dry comparison scale
- No damage to the surface

Technical Specification

Part Number	Description		
K0007420M001	Elcometer 7420 Digital Moisture Meter		
Dimensions	150 x 80 x 30mm (6 x 3.1 x 1.4")	Weight	298g (10.5oz)
Power Supply	9V PP3 battery (6F22 [PP3] type)		
Packing List	Elcometer 7420 Digital Moisture Meter,	carry case, batter	y and operating instructions

Certificate supplied as standard.

Compact Moisture Meter

The natural feel of the Elcometer 7400 makes it easy to use, allowing the pins on the end of the instrument to be pressed into the material to be measured.

The thin pins allow easy measurement of the moisture content of sawn timber, chipboard and fibreboard materials up to a maximum thickness of 25mm (0.98") as well as normal gypsum and mixed plaster.

- · Completely automatic instrument setting
- · No separate electrodes or leads required
- Handy, quick and pocket-size for fast measurements
- · Correction for two groups of wood species
- Measurement of plaster moisture content with a direct readout in percentage of dry weight
- Uses the conductivity measurement method

Technical Specification

Part Number	Description
K0007400M018	Elcometer 7400 Compact Moisture Meter
Measuring Range	Large 3-digit LCD readout Wood 5 to 20% moisture content for wood with correction for two groups of wood species. Plaster 0.3 to 3.5% moisture content for plaster
Substrate Type	Sawn timber, chipboard, fibreboard, gypsum, plaster
Dimensions	190 x 75 x 30mm (7.4 x 3.0 x 1.0")
Weight	180g (6.35oz)
Power Supply	9V dry cell or rechargeable battery (6F22 (PP3) type)
Packing List	Elcometer 7400 Compact Moisture Meter, 9V PP3 battery, spare pins, protective cap and operating instructions

Types of Moisture Meters

On porous materials such as concrete, plaster, brick, wood, the moisture content of the substrate should be measured, as the presence of moisture within a material will result in poor adhesion, premature coating failure and poor appearance.

It is not sufficient to simply ensure that the surface is dry as often the surface of the substrate is the driest point – due to evaporation. It is important to establish the moisture content within the substrate itself.

When powder coating wooden panels, for example, if the wood (or mdf) has too high a moisture content, as the panel passes through the oven, the moisture is heated, generating steam – and causing significant coating finish issues.

Applying a coating to a concrete floor which is too damp can cause premature adhesion failure. Moisture meters have been developed to specifically determine the level of moisture in a substrate and come in two forms:

Pin-type moisture meters: Invasive pins are pushed firmly into the surface of the substrate being measured and, by measuring the electrical resistance between the pin electrodes provide the percentage moisture content (%MC) in the substrate.

Pinless, contact-type moisture meters: Whilst pinless meters typically measure moisture content faster and are non destructive they do require a relatively flat surface because the sensors are mounted on the base of the gauge making them ideal for concrete.





ELCOMETER 456 COATING THICKNESS GAUGE

More accurate, repeatable and faster than ever before.

From surface profile to climate monitoring, dry film thickness to data management; Elcometer combines high quality products with simple data management producing professional inspection reports at the click of a button.

Surface Profile



The Elcometer 224 digital surface profile gauge, available as either integral or separate probe versions, is faster than ever before.

See page 120



The Elcometer 319 dewpoint meter records all the critical climate parameters for the coating's professional: surface, air & dewpoint temperatures, %RH & ΔT .

See page 150

Coating Thickness



Up to 40% faster than other coating thickness gauges, the new Elcometer 456 provides you with accurate and repeatable readings. Integral & separate probes available.



ElcoMaster[™] 2.0 is the simple yet powerful software solution; combining all your inspection results instantly in one professional report.

See page 182



Wet Film Thickness

When applying a liquid coating, by measuring the uncured film thickness, it is possible to determine the eventual dry film thickness. Applying too much coating wastes time and materials. It can also affect the performance and finish of the product.

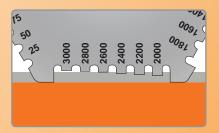
Too much wet film can cause the coating to crack as it cures; too little coating increases the risk that the substrate will not be sufficiently protected, leading to rust spots.

The three non-destructive methods for measuring wet film thickness are:

- Wet Film Combs
- Pfund Thickness Gauges
- Wet Film Wheels

In each case, the thickness of the coating is measured and the dry film thickness can be estimated using the coating's solid : wet ratio.

Using a wet film comb



Place a comb perpendicular to and touching the substrate. Hold the comb in position and wait a few seconds until the teeth are wet. Remove the comb from the film.

The wet film thickness lies between the biggest value 'coated' or 'wet' tooth and the smallest value 'uncoated' or 'dry' tooth.

Using a wet film wheel



Roll the wheel through a wet coating, the centre wheel eventually touches the film. This point on the scale indicates the thickness. When the volume to solids ratio of the coating is known, generally found on a product data sheet, the wet film thickness can be used to predict the dry film thickness.

Roll from maximum to minimum to avoid a false reading caused by surface tension

С

Elcometer 112 & 3236



STANDARDS:

ASTM D 4414-A, AS/NZS 1580.107.3, BS 3900-C5-7B, ISO 2808-1A, ISO 2808-7B, JIS K 5600-1-7, NF T30-125, US Navy PPI 63101-000, US Navy NSI 009-32

Technical Specification

Part Number	Range	Values	Certificate
K0003236M201	20 - 370µm	20, 30, 40, 50, 60, 70, 80, 90, 100, 110, 120, 130, 150, 170, 190, 210, 230, 250, 270, 290, 310, 330, 350, 370µm	0
K0003236M202	25 - 2000µm	25, 50, 75, 100, 125, 150, 175, 200, 225, 250, 275, 300, 350, 400, 450, 500, 550, 600, 650, 700, 750, 800, 850, 900, 950, 1000, 1100, 1200, 1300, 1400, 1500, 1600, 1700, 1800, 1900, 2000μm	0
B1121B	25 - 3000µm	25, 50, 75, 100, 125, 150, 175, 200, 225, 250, 275, 300, 350, 400, 450, 500, 550, 600, 650, 700, 750, 800, 850, 900, 1000, 1100, 1200, 1400, 1600, 1800, 2000, 2200, 2400, 2600, 2800, 3000μm	0
K0003236M203	0.5 - 15mils	0.5, 0.75, 1.0, 1.25, 1.5, 2, 2.5, 3, 3.5, 4, 4.5, 5, 5.5, 6, 6.5, 7, 8, 9, 10, 11, 12, 13, 14, 15mils	0
K0003236M204	1 - 80mils	1, 2, 3, 4, 5, 6, 7, 8, 9, 10, 12, 14, 16, 18, 20, 22, 26, 28, 30, 32, 34, 36, 38, 40, 42, 44, 46, 48, 50, 55, 60, 65, 70, 75, 80mils	0
B1122B	1 - 120mils	1, 2, 3, 4, 5, 6, 7, 8, 9, 10, 11, 12, 14, 16, 18, 20, 22, 26, 28, 30, 32, 34, 36, 38, 40, 45, 50, 55, 60, 70, 80, 90, 100, 110, 120mils	0
Dimensions and Weight	Elcometer 3236M201 / M203	53 x 50 x 1mm (2.09 x 1.97 x 0.04"), 10g (0.35oz)	
	Elcometer 3236M202 / M204	77 x 90 x 1mm (2.95 x 3.54 x 0.04"), 22g (0.77oz)	
	Elcometer 112	75 x 65 x 1mm (2.95 x 2.54 x 0.04"), 20g (0.7oz)	
Packing List	Wet Film Comb, sto	orage case and operating instructions	

Hexagonal Wet Film Combs

(120mils).

These hexagonal precision formed stainless steel wet film combs are long lasting and reusable and are supplied in a range of thicknesses measuring up to 3000µm

These six sided combs vary in size, giving either 24 or 36 measurement steps,

depending upon the comb, thus providing increased accuracy.

• Calibration Certificate available. To order as a separate item, add prefix QC to the Part Number (e.g. QCK0003236M201 is the certificate for model K0003236M201).


Punched Aluminium Wet Film Combs

These punched aluminium combs offer the user a low cost method of measuring the wet film thickness.

The Elcometer 112AL, being punched from aluminium, is not as accurate as precision formed stainless steel wet film combs and has a shorter lifespan.

Supplied in a pack of 10 combs, each comb has Metric (25 - $3000\mu m)$ on one side and Imperial (1 - 118mils) on the other.

Elcometer 112AL



STANDARDS: ASTM D 4414-A, AS/NZS 1580.107.3, BS 3900-C5-7B, ISO 2808-1A, ISO 2808-7B, JIS K 5600-1-7, NF T30-125, US Navy PPI 63101-000, US Navy NSI 009-32

Technical Specification				
Part Number	Description			
B112AL12473-3	Elcometer 112AL Aluminium Wet Film Comb* (Pack of 10)			
Dimensions	75 x 65 x 1mm (2.95 x 2.56 x 0.04")			
Weight	90g (3.17oz)			
Packing List	Elcometer 112AL (Pack of 10) and operating instructions			

* The Elcometer 112AL can be customised with your logo. Please contact Elcometer for further details.

Wet Film Combs

These reusable precision stainless steel combs are made to be long lasting and are supplied with either Metric and Imperial measurements.

Four separate thickness ranges are available up to a maximum of $1270\mu m$ or 50m is and are manufactured to an accuracy of 5% or $2.5\mu m$ (0.01mil), whichever is the greater.

Each comb has 10 measurement steps (teeth).

Elcometer 115



STANDARDS: ASTM D 4414-A, AS/NZS 1580.107.3, BS 3900-C5-7B, ISO 2808-1A, ISO 2808-7B, JIS K 5600-1-7, NF T30-125, US Navy PPI 63101-000, US Navy NSI 009-32

Technical Specification

Metric Combs				Imperial Combs			
Part Number	Range	Comb Steps	Certificate	Part Number	Range	Measurement Steps	Certificate
B11529455M	20 – 325µm	20, 35, 50, 75, 100, 125, 175, 225, 375, 325µm	0	B11529451E	1 – 13mils	1, 1.5, 2, 3, 4, 5, 7, 9, 11, 13mils	0
B11529456M	50 – 450µm	50, 75, 100, 150, 200, 250, 300, 350, 400, 450µm	0	B11529452E	2 – 18mils	2, 3, 4, 6, 8, 10, 12, 14, 16, 18mils	0
B11529457M	50 – 750µm	50, 100, 150, 200, 250, 350, 450, 550, 650, 750µm	0	B11529453E	2 – 30mils	2, 4, 6, 8, 10 [†] , 10 [†] , 15, 20, 25, 30mils	0
B11529458M	125 – 1250µm	125, 250, 375, 500, 625, 750, 875, 1000, 1125, 1250µm	0	B11529454E	5 – 50mils	5, 10, 15, 20, 25, 30, 35, 40, 45, 50mils	0
B1152959WM	-	Set of 4 Combs	0	B1152959WE	-	Set of 4 Wet Film Combs	0

† Two 10mil values, one on each edge of the comb

С

Wet Film Thickness

elcometer

Elcometer 3238



STANDARDS:

ASTM D 4414-A, AS/NZS 1580.107.3, BS 3900-C5-7B, ISO 2808-1A, ISO 2808-7B, JIS K 5600-1-7, NF T30-125, US Navy PPI 63101-000, US Navy NSI 009-32

Long Edge Wet Film Combs


These stainless steel combs are wire eroded to provide an accuracy of \pm 2.5µm (0.01mil) and are supplied with either Metric or Imperial measurements.

Each comb has 24 measurement steps (teeth) providing a more accurate wet film thickness value.

Technical Sp	ecification						С
Metric Combs				Imperial Combs			
Part Number	Range	Comb Steps	Certificate	Part Number	Range	Comb Steps	Certificate
K0003238M201	5 – 120µm	5µm	0	K0US3238M201	0.5 – 6mils	0.5mil	0
K0003238M202	25 – 600µm	25µm	0	K0US3238M202	1.0 – 24mils	1.0mil	0
K0003238M203	50 – 1200µm	50µm	0	K0US3238M203	2 – 48mils	2.0mil	0
K0003238M204		Set of 3 Combs	0	K0US3238M204		Set of 3 Combs	0

• Calibration Certificate available. To order as a separate item, add prefix QC to the Part Number (e.g. QCK0003238M201 is the certificate for model K0003238M201).

Elcometer 154



STANDARDS: BS 3900-C5-7B, ISO 2808-1A, ISO 2808-7B, JIS K 5600-1-7, NF T30-125

Plastic Wet Film Combs

The Elcometer 154 Wet Film Combs are made from ABS plastic and are designed to be used once and kept as a record of wet film thickness measurement for quality assurance or customer requirements.

Metric and Imperial values are on the same comb, 50 to $800 \mu m$ on one side, 2 to 32mils on the other.

Supplied in a pack containing 500 combs. Each comb has 16 measurement steps.

Technical Specification

Part Number	Description
B1541	Elcometer 154 Plastic Wet Film Combs (Pack of 500)
Dimensions	40 x 40mm (1.57 x 1.57")
Weight	900g (2lb)
Packing List	Elcometer 154 Wet Film Combs (Pack of 500) and operating instructions

Wet Film Wheels

The Elcometer 3230 Wet Film Wheel is a high precision, accurate and easy to use instrument which consists of a set of three wheels. The central wheel is of a smaller diameter and is eccentric relative to the two outer wheels. By rolling the gauge through a wet coating, the centre wheel eventually touches the film. This point on the scale indicates the thickness.

A convenient mounting handle for the wheel is available in two lengths; 15cm (6") & 50cm (19"); please order separately.

When the volume to solids ratio of the coating is known (generally found on the product data sheet supplied by the manufacturer), the wet film thickness can be used to predict the dry film thickness.

Several measurement ranges between 0 to $25\mu m$ and 0 to $3000\mu m$ (0 to 1mil and 0 to 40mils) are available.

- Continuous scale produces ±5% measurement accuracy
- Suitable for flat and curved surfaces

Elcometer 3230





STANDARDS: ASTM D 1212-A, AS/NZS 1580.107.3, BS 3900-C5-7A, ISO 2808-1B, ISO 2808-7A, JIS K 5600-1-7, NF T30-125

С

Technical Specification

	Metric Film \	Vheels			Imperial Filn	n Wheels	
Part Number	Range	Graduations	Certificate	Part Number	Range	Graduations	Certificate
K0003230M001	0 - 25µm	1.25µm	0	K0US3230M001	0 - 1mil	0.05mil	0
K0003230M016	0 - 40µm	2.0µm	0	-	-	-	0
K0003230M002	0 - 50µm	2.5µm	0	K0US3230M002	0 - 2mils	0.10mil	0
K0003230M003	0 - 100µm	5.0µm	0	K0US3230M003	0 - 4mils	0.20mil	0
K0003230M004	0 - 150µm	7.5µm	0	K0US3230M004	0 - 6mils	0.25mil	0
K0003230M005	0 - 200µm	10.0µm	0	-	-	-	0
K0003230M006	0 - 250µm	12.5µm	0	-	-	-	0
K0003230M007	0 - 300µm	15.0µm	0	K0US3230M005	0 - 12mils	0.50mil	0
K0003230M008	0 - 400µm	20.0µm	0	-	-	-	0
K0003230M009	0 - 500µm	25.0µm	0	K0US3230M006	0 - 20mils	1.0mil	0
K0003230M010	0 - 1000µm	50.0µm	0	K0US3230M007	0 - 40mils	2.0mils	0
K0003230M015	0 - 1500µm	75.0µm	0	-	-	-	0
K0003230M011	0 - 2000µm	100µm	0	-	-	-	0
K0003230M012	0 - 3000µm	150µm	0	-	-	-	0
Dimensions	50 x 30mm (*	1.97 x 1.18")		Weight	220g (7.76c	oz)	
Packing List	Wet Film Wh	eel, storage cas	e and operatir	ng instructions			

Accessories	
KT003230N003	15cm (6") Wet Film Wheel Handle
KT003230N002	50cm (19") Wet Film Wheel Handle

• Calibration Certificate available. To order as a separate item, add prefix QC to the Part Number (e.g. QCK0003230M001 is the certificate for model K0003230M001).

Elcometer 3230



STANDARDS: ASTM D 1212-A, AS/NZS 1580.107.3, BS 3900-C5-7A, ISO 2808-1B, ISO 2808-7A, JIS K 5600-1-7, NF T30-125

1.0 • • ...

Coil Coating Wet Film Wheels

This instrument is similar to the Elcometer 3230 Wet Film Wheel, but is designed for use in the coil coating process. The outer wheels are knurled to allow measurements to be taken on slippery coatings or on fast moving substrates.

By rolling the gauge through a wet coating, the centre wheel eventually touches the film. This point on the scale indicates the thickness.

A convenient mounting handle for the wheel is available in two lengths; 15cm (6") & 50cm (19"); please order separately.

When the volume to solids ratio of the coating is known (generally found on the product data sheet supplied by the manufacturer), the wet film thickness can be used to predict the dry film thickness.

Part Number	N	letric		Imperial		
	Scale Range	Graduations	Part Number	Scale Range	Graduations	
K0003230M017	0 - 50µm	2.5µm	K0US3230M017	0 - 2mils	0.1mils	
K0003230M018	0 - 100µm	5.0µm	K0US3230M018	0 - 4mils	0.2mils	
K0003230M019	0 - 300µm	15.0µm	K0US3230M019	0 - 12mils	0.5mils	
Dimensions	50 x 30mm (1.97 x	1.18")	Weight	220g (7.76oz)		
Packing List	Coil Coating Wet F	ilm Wheel, storage	case and operating instru	ictions		

KT003230N003

15cm (6") Wet Film Wheel Handle

KT003230N002

50cm (19") Wet Film Wheel Handle

Elcometer 3233



STANDARDS: ASTM D 1212-B, NF T30-125

Technical Specification

Pfund Thickness Gauge

This instrument consists of two concentric cylinders, one sliding inside the other. A spherical glass lens, which has engraved measurements, is fitted to the end of the central cylinder and when pressed into the wet film, leaves a circular trace.

The diameter of the mark on the lens is measured and, using the supplied conversion table, the thickness of the coating can be easily assessed.

- Ideal for measuring the thickness of wet translucent products such as varnish, oils etc
- Measurement range of 2.25 360µm (0.09 14.17mils)

Part Number	Description				
K0003233M001	Elcometer 3233 Aluminium Pfund Thickness Gauge				
K0003233M002	Elcometer 3233 Stainless Steel Pfund Thickness Gauge				
Dimensions	60 x 80mm (2.36 x 3.15")	Weight	113g (4oz)		
Packing List	Pfund Thickness Gauge, stainless stee	I rule, conversion table, storage	e case and operating instruction		



Powder Thickness

When applying a powder coating, by measuring the uncured film thickness, it is possible to predict the eventual dry film thickness.

Powder coating is an efficient system producing a high quality finish with minimal waste – where excess or over-sprayed powder may be recycled and reused.

Ensuring that the end product has the correct levels of adhesion, gloss and colour - is dependent upon both the thickness of the powder prior to the curing process and the temperature profile within the oven.

The cured dry film thickness is determined by the level of shrinkage, which in turn is influenced by factors such as particle size and density of the uncured powder.

As all manufacturers' coatings are different, it is not generally possible to predict the dry film thickness post cure unless the level of shrinkage is known or the pre cure powder density is measured. Measuring the thickness of the uncured powder is difficult. Whereas wet film measurement is non-destructive, the measurement of powder thickness using any form of contact with the uncured coating, disturbs the powder altering its thickness.

The revolutionary Elcometer 550 accurately predicts the final powder thickness prior to curing. Through the use of non-contact ultrasound technology the density of the powder can be measured providing a predictive value of the final cured coating thickness.

Used on the powder coating the Elcometer 550 gauge therefore offers the opportunity for 'right first time' production and minimal wastage.

Powder Thickness

elcometer

Elcometer 550

Non-Contact Powder Thickness Gauge

STANDARDS: ASTM D7378-C

Using third generation proven airborne ultrasonic technology, the new Elcometer 550 accurately predicts cured coating thickness by non-contact measurement of coating powders.



Non-Contact Powder Thickness Gauge

By carefully controlling the thickness of powder applied to a product, you can minimise your powder usage and ensure the quality of your coating. As contact measurement solutions damage the finish and do not predict the cured coating thickness, measuring the powder thickness pre-cure requires a non-contact solution.

Easy to Use

- Easy to read, large colour display •
- Adjustable screen brightness for all test conditions
- Ergonomic probe ideal for continuous testing .
- Can be used straight out of the box with minimal set up time
- On-screen guidance graph and handle LEDs help you orientate the probe sensor for fast, accurate measurements

Reliable

- Fast, accurate and repeatable results
- Can be used in accordance with ASTM D7378-Procedure C
- Proven, 3rd Generation, airborne ultrasonic technology
- User-programmable set up to account for varying powder shrinkage rates

Enhanced Technology

- Measure thicknesses from 30 110µm (1.18 4.4mils)
- 1mm² (0.04 sq in) measurement area ideal for flat, curved and small surfaces
- Test coatings on a wide range of substrates, including metal, wood, MDF, plastic and pre-coated surfaces



Elcometer 550




STANDARDS: ASTM D7378-Procedure C

Technical Specification		C
Part Number	Description	Certificate
A5504	Elcometer 550 Non-Contact Powder Thickness Gauge	•
Display	31/2 inches (90mm) QVGA Colour LCD	
Power Supply	Rechargeable NiMh battery, up to 7 hours continuous use	
Measurement Range	30 - 110µm (1.18 - 4.4mils)	
Resolution	1µm (0.04mils)	
Measurement Accuracy	$\pm 5\mu m$ ($\pm 0.25 mils$) or $\pm 5\%$ of the coating thickness, whichever is greater	
Measurement Offset Distance	18mm (0.71") from the coated substrate	
Measurement Area	1mm² (0.04sq in)	
Operating Temperature Range	10°C to 35°C (50°F to 95°F)	
Units	μm / mils switchable	
Dimensions	115 x 185 x 35mm (4.6 x 7.4 x 1.4")	
Weight	900g (1.9lbs)	
Packing List	Elcometer 550 Gauge with rechargeable battery, universal charger unit and ca gun and lead, shoulder harness, reference block, USB-PC transfer cable, carry test certificate and operating instructions	

Certificate supplied as standard.

Elcometer 155



STANDARDS:

ASTM D7378-A

powder coating film thickness. This enables the application system to be set up and fine tuned prior to the curing process. In turn, this will reduce the amount of scrap and over-spray.

Note: The thickness of a coating prior to cure is not the same value after curing but there is a correlation. The powder comb is suitable as a guide only.

Available in four scale ranges, the Elcometer 155 is designed to measure uncured

Technical Specific	cation		С
Part Number*	Description	Range	Certificate
B15513573-5	Elcometer 155 Metric Powder Film Comb	50 - 255µm	0
B15513573-6	Elcometer 155 Metric Powder Film Comb	225 - 1250µm	0
B15513573-1	Elcometer 155 Imperial Powder Film Comb	2 - 9 mils	0
B15513573-2	Elcometer 155 Imperial Powder Film Comb	9 - 50mils	0
B15513573-10	Metric Comb Set (2 combs)	50 - 225µm and 225 - 1250µm	0
B15513573-9	Imperial Comb Set (2 combs)	2 - 9mils and 9 - 50mils	0
Accuracy	±5µm (±0.2mil)		
Dimensions	38mm x 46mm (1.5" x 1.8")		
Weight	18g (0.6oz)		
Packing List	Elcometer 155 Powder Comb and powder cor	nb wallet for two combs	

Uncured Powder Film Comb


How to use a powder comb

Place the comb into the powder and slide the comb along the surface. The measurement points (or teeth) are pointed and allow the powder to flow around them.

The thickness of the powder lies between the highest value where a drag mark is visible and the lowest value where a drag mark has not been produced.

* The Elcometer 155 is not available for sale in the USA

• Calibration Certificate available. To order as a separate item, add prefix QC to the Part Number (e.g. QCB15513573-5 is the certificate for model B15513573-5).



Dry Film Thickness

Dry Film Thickness is probably the most critical measurement in the coatings industry. It provides vital information as to the expected life of the substrate, the product's fitness for purpose, its appearance and ensures compliance with a host of International Standards.

In 1947, Elcometer launched one of the world's first nondestructive coating thickness gauges, the Elcometer 101.

For more than 6 decades, the design and production qualities of this rugged and reliable instrument have been the watchwords for all our products and these philosophies are still held today.

Elcometer has a comprehensive range of Dry Film Thickness gauges to meet all of your coating inspection requirements, including:

- Electronic (Type II); the most widely used as it is generally the most accurate and can be used to measure the coating on almost any substrate, whether ferrous or non-ferrous
- Mechanical (Type I); still widely used, particularly in areas where no electrical instruments are permitted or high temperatures prevail
- Destructive; used primarily in multi-coat procedures
 and non-metallic substrates

Formal quality systems, such as those described in ISO 9000, require gauges to be properly controlled, logged and in calibration. Increasingly, users are specifying that the readings taken by gauges are traceable to National Standards.

There are three types of coating thickness standards available from Elcometer:

- Calibration Foils; supplied individually or in sets, these precision foils (or 'shims'), accurately measured to ±1%, offer you the ideal method for adjusting the calibration of your coating thickness gauge on your substrate, taking into account your specific substrate material, surface finish and form, to ensure the greatest possible accuracy. Foils are available with or without a calibration certificate traceable to National Standards (UKAS and NIST).
- Coated Standards; mounted in a protective folder, these hard wearing coated ferrous or non-ferrous tiles are ideal for accurately measuring the performance of the coating thickness gauge. Coated standards are accurate to within ±2% and supplied with a calibration certificate.
- Zero Test Plates; in some cases, it may be difficult or impractical to obtain an uncoated substrate. For this reason Elcometer provide a range of zero test plates. These test plates, when used in conjunction with a set of foils, are ideal for accurately measuring the performance of your coating thickness gauge.

Dry Film Thickness - Digital

elcometer

Coating Thickness Gauge

Specialised probes to meet a wide range of applications, - see pages 189 - 191

Integral and separate gauges to measure coatings up to 31mm (1220mils)

Dust and water resistant rugged design equivalent to IP64



Large easy to read measurements in Metric and Imperial units

Secure probe connection for improved durability




View up to 8 user selectable statistics on screen

- www.elcometer.com



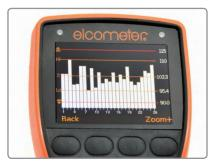
On-screen trend graph displaying last 20 measurement values



Large buttons with positive feedback

USB and Bluetooth® data output to ElcoMaster™ 2.0 software





Individual batch readings can be reviewed numerically or graphically

The Elcometer 456 sets new standards; providing reliable and accurate coating thickness measurements; helping you to become more efficient.

Elcometer 456



Bigfoot[™] integral probe for accurate and repeatable measurements



Ergonomic design for comfort during continuous use



2.4" colour screen provides enhanced reading visibility at all angles

Coating Thickness Gauge

Easy

- Large buttons ideal for gloved hands
- Easy to use menus in multiple languages
- High contrast colour LCD with auto rotate
- High and low reading limit indicators
- Factory calibrated for immediate use

Accurate

- Measurement capability to ±1%
- Can be used in accordance with National & International Standards
- Temperature stable measurements
- Increased reading resolution for thin coatings
- Measures accurately on smooth, rough, thin and curved surfaces

Reliable

- Repeatable and reproducible
- 2 year gauge warranty
- Supplied with fully traceable test certificates
- Batch date and time stamp facility



Coating Thickness Gauge

Rugged

- · Sealed, heavy duty and impact resistant
- Dust and waterproof equivalent to IP64
- · Scratch and solvent resistant display
- Durable gauge and probe construction
- Suitable for use in harsh environments

Efficient

- Fast reading rate of 70+ per minute
- Multiple calibration memories
- Alpha numeric batch identification
- User selectable calibration methods
- Compatible with all Elcometer software including ElcoMaster[™] 2.0

Powerful

- Wide range of interchangeable probes
- USB and Bluetooth® data output
- Stores up to 150,000 readings in 2,500 batches
- Measures up to 31mm (1200mils) of coating on metal substrates

Elcometer 456









STANDARDS:

AS 2331.1.4, AS 3894.3-B, AS/NZS 1580.108.1, ASTM B 499, ASTM D 1186-B, ASTM D 1400, ASTM D 7091, ASTM E 376, ASTM G 12, BS 3900-C5-6B, BS 3900-C5-6A, BS 5411-11, BS 5411-3, BS 5599, DIN 50981, DIN 50984, ECCA T1, EN 13523-1, IMO MSC.215(82), IMO MSC.244 (83), ISO 1461, ISO 19840, ISO 2063, ISO 2360, ISO 2808-6A, ISO 2808-6B, ISO 2808-7C, ISO 2808-7D, ISO 2808-12, JIS K 5600-1-7, NF T30-124, SS 184159, SSPC PA 2, US Navy PPI 63101-000, US Navy NSI 009-32

Elcometer 456

Coating Thickness Gauge

			nal
Model E	Model B	Model S	Model T
		d	d,i
F, FNF	F, N, FNF	F, N, FNF	F, N, FNF
0-1500µm 0-60mils	0-13mm 0-500mils	0-1500µm 0-60mils	0-1500µm 0-60mils
	F, N, FNF	F, N, FNF	F, N, FNF
	0-31mm	0-31mm	0-31mm
	0-1220mils	0-1220mils	0-1220mils
		I I I	• • • •

Standard Doptional

¹ Internet connection required ² Elcometer Index Values are used in the automotive industry to assess a coating's overall quality; USA Patent Number US7606671B2 ³ FNF Patent Numbers UK: GB2306009B; USA: 5886522

Coating Thickness Gauge

Elcometer 456

Product Features		 Standard 	Option	nal
	Model E	Model B	Model S	Model T
On-screen calibration instructions; in 30+ languages				
Multiple calibration methods				
Factory; resets to the factory calibration				
2-point; for smooth and rough surfaces				
1-point; zero calibration				
Zero offset ⁴ ; for calibration according to ISO19840				
Predefined calibration & measurement methods				
ISO, SSPC PA2, Swedish, Australian				
Automatic calibration; for rapid calibration				
Calibration memory type; gauge (g) or gauge & batch (gb)	g	g	gb	gb
Number of batches; with unique calibrations			1	2,500
Calibration memories; 3 user-programmable memories				
Measurement outside calibration warning				
Calibration lock; with optional PIN code unlock				
Delete last reading				
Gauge memory; number of readings		Last 5	1,500	150,000
Individual batch calibrations; sent to PC via ElcoMaster™ 2.0				
Limits; user definable audible & visual pass/fail warnings				
Gauge (g) or gauge & batch specific (gb) limits			g	gb
Date and time stamp				
Batch types; normal, counted average, IMO PSPC				
Batch review graph				
Review, clear & delete batches				
Copy batches and calibration settings				
Alpha-numeric batch names; user definable on the gauge				
Fixed batch size mode; with batch linking				

Technical Specification

Display information	2.4" (6cm) QVGA colour TFT display, 320 x 240 pixels
Battery type	2 x AA dry cell batteries, rechargeable batteries can also be used
Battery life	approx 24 hours of continuous use at 1 reading per second⁵
Gauge dimensions (h x w x d)	141 x 73 x 37mm (5.55 x 2.87 x 1.46")
Gauge weight (including batteries supplied)	Separate: 161g (5.68oz) Integral: 156g (5.50oz)
Operating temperature	-10 to 50°C (14 to 122°F)
Packing List	Elcometer 456 gauge, calibration foils (integrals only), wrist harness, transit case (T), protective case (B, S, T), 1 x screen protectors (S, T), 2 x AA batteries, operating instructions, USB cable (S, T), ElcoMaster [™] 2.0 software (S, T) For separate gauge probe options see pages 189 - 191

Standard
 Optional

 ⁴ Zero Offset USA Patent Number US6243661

⁵ Using default settings & lithium batteries supplied, alkaline or rechargeable batteries may differ

* Whichever is the greater

Elcometer 456



Integral & Separate model range

The Elcometer 456 is available in four different models. Each gauge provides the user with increasing functionality - from the entry level Elcometer 456 Model E, to the top of the range Elcometer 456 Model T.

Integral gauges are ideal for single handed operation as the wide footprint of the Bigfoot[™] internal probe provides greater stability during measurement - allowing for consistent, repeatable and accurate results.

Separate models, with their wide range of probes, provide even greater measurement flexibility. See pages 189 -191 for more details.

Integral Mod	lel Options					С			
Socia 1	Range: 0-1500µm (0	Range: 0-1500µm (0-60mils) Accuracy*: ±1-3% or ±2.5µm (±0.1mil)							
Scale 1	Resolution: 0.1µm: 0	: 0.1μm: 0-100μm; 1μm: 100-1500μm (0.01mil: 0-5mils; 0.1mil: 5-60mils)							
		Model E	Model B	Model S	Model T	Certificate			
Elcometer 456	Ferrous Integral	A456CFEI1	A456CFBI1	A456CFSI1	A456CFTI1	•			
Elcometer 456	Non-Ferrous Integral	-	A456CNBI1	See separate gauges with N2 PINIP™ Probe	See separate gauges with N2 PINIP™ Probe	•			
Elcometer 456	Dual FNF Integral	A456CFNFEI1	A456CFNFBI1	A456CFNFSI1	A456CFNFTI1	•			
Scale 2	Range: 0-5mm (0-20 Resolution: 1µm: 0-	1mm; 10µm: 1-5mr	n (0.1mil: 0-50mils)				
For nigner resolut	ion & accuracy on thin coating	Model E	Model B	Model S	Model T	Certificat			
Elcometer 456	Ferrous Integral	-	A456CFBI2	See separate gauges with F2 PINIP™ Probe	See separate gauges with F2 PINIP™ Probe	•			
0 1 0	Range: 0-13mm (0-3	500mils)	Accuracy*: ±1-39	% or ±50µm (±2.0n	nils)				
Scale 3	Resolution: 1µm: 0-2				,				
		Model E	Model B	Model S	Model T	Certificate			
Elcometer 456 Ferrous Integral		-	A456CFBI3	See separate gauges with F3 PINIP™ Probe	See separate gauges with F3 PINIP™ Probe	•			

Separate Model Options

	Model E	Model B	Model S	Model T	Certificate
Elcometer 456 Ferrous Separate	-	A456CFBS	A456CFSS	A456CFTS	•
Elcometer 456 Non-Ferrous Separate	-	A456CNBS	A456CNSS	A456CNTS	•
Elcometer 456 Dual FNF Separate	-	A456CFNFBS	A456CFNFSS	A456CFNFTS	•

Probes are supplied separately, see pages 189 - 191 for details

Accessories	
T99922341	Self Adhesive Screen Protectors (x10)
T99921325	USB Cable
T45622371	Benchtop Inspection Stand - for Separate Gauges

• Certificate supplied as standard.

Probe range

Elcometer 456

new

All Elcometer 456 probes are fully interchangeable; ferrous gauges accept any ferrous probe, non-ferrous gauges accept any non-ferrous probes and the dual FNF gauges accept all ferrous, non-ferrous and dual FNF probes.

Available in a number of designs and scale ranges to meet your specific application, all probes are supplied with an Elcometer Test Certificate and a set of calibration foils[†]

Straight

Measures coatings on both flat and curved surfaces

Right Angle

For taking readings where access is restricted

Mini

Ideal for edges, narrow pipes and small surface areas

PINIP™

Plug-in probes convert a separate to an integral gauge

Telescopic Extending right angle probes for out of reach areas

Specialist Designed for measurement on specialist substrates such as graphite or for electro-plating

Waterproof

Sealed for use under water at depth, even in diving gloves

High Temperature

For use on hot coated materials up to $250^{\circ}C$ (480°F)

Anodiser

Chemical resistant washable probes ideal for the anodising environment

Armoured

Probes with metal reinforced heavy duty cables

Soft Coating

Large surface area probes for soft reach materials (HVCA approved)

Ferrous probes measure non magnetic coatings on ferro-magnetic substrates. Non-ferrous probes measure non conductive coatings on non-ferrous metal substrates. Dual FNF probes measure both ferrous and non-ferrous applications with automatic substrate detection.

Unless stated, Elcometer separate probes have a maximum operating temperature of 150°C (300°F), PINIP™ probes have a maximum operating temperature of 80°C (176°F).

+ Foil sets are appropriate to the separate probe's scale range - see page 202 for the foil values supplied in each set

Elcometer 456 Probe range

	Coolo 4	Range: 0-1500µm (0	-60mils)	Accuracy*: ±1-3% or ±2.5µm (±0.1mil)					
	Scale 1	Resolution: 0.1µm: 0	0-5mils; 0.1mi	l: 5-60	mils)	Certi	ficate: •		
	Pr	obe Design	Ferrous F	Non-Ferrous N	Dual Probe FNF		/linimum leadroom	Minimum Diam	n Sample neter [†]
		Straight	T456CF1S	T456CN1S	T456CFNF1S	F, N FNF	85mm (3.35") 88mm (3.46")	F, N, FNF (F) FNF (N)	4mm (0.16") 6mm (0.24")
ew		Right Angle	T456CF1R	T456CN1R	T456CFNF1R	F, N	28mm (1.10")	F, N, FNF (F)	4mm (0.16")
		Mini 90° (M5) 45mm (1.77")	T456CFM5R90A	T456CNM5R90A	_	F, N	38mm (1.50") 16mm (0.63")	FNF (N) F, N	6mm (0.24") 4mm (0.16")
_		Mini 90° (M5) 150mm (5.9")	-	T456CNM5R90C	-	Ν	16mm (0.63")	Ν	4mm (0.16")
_		Mini 90° (M5) 400mm (15.7")	-	T456CNM5R90E	-	Ν	16mm (0.63")	Ν	4mm (0.16")
_		Straight Sealed	T456CF1E			F	85mm (3.35")	F	4mm (0.16")
_		Mini 90° (M5) Sealed 45mm (1.77")	T456CFME5R90A			F	16mm (0.63")	F	4mm (0.16")
_		Mini 90° (M5) Sealed 45mm (1.77") 2m C	T456CFME5R90A-2			F	16mm (0.63")	F	4mm (0.16")
-		Anodiser	-	T456CN1AS	-	Ν	100mm (3.94")	Ν	4mm (0.16")
e)		PINIP™	T456CF1P	T456CN1P	T456CFNF1P	F	170mm (6.69")		
						N, FNF	180mm (7.09")	FNF (N)	6mm (0.24")

Scale 2

Range: 0-5mm (0-200mils)

Accuracy*: ±1-3% or ±20µm (±1.0mil)

	Resolution: 1µm: 0)-1mm; 10µm: 1-5mm	(0.1mil: 0-50mils	; 1mil: 50-200r	nils)		Ce	rtificate: •
Probe Design		Ferrous F	Non-Ferrous N	Dual Probe FNF		Minimum Headroom	Minimum Sample Diameter [†]	
	Straight	T456CF2S	T456CN2S		F	89mm (3.50")	F	8mm (0.32")
	Straight	14000720	145001125	-	Ν	88mm (3.46")	Ν	14mm (0.55")
	Right Angle	T456CF2R	-	-	F	32mm (1.26")	F	8mm (0.32")
	Armoured	T456CF2ARM	-	-	F	138mm (5.43")	F	8mm (0.32")
	Telescopic 56 -122cm (22 - 48")	T456CF2T	-	-	F	36mm (1.42")	F	8mm (0.32")
	Soft Coating	T456CF2B	-	-	F	89mm (3.50")	F	8mm (0.32")
	Waterproof 1m (3') cable	T456CF2SW	-	-	F	138mm (5.43")	F	8mm (0.32")
	Waterproof 5m (15') cable	T456CF2SW-5	-	-	F	138mm (5.43")	F	8mm (0.32")
	Waterproof 15m (45') cable	T456CF2SW-15	-	-	F	138mm (5.43")	F	8mm (0.32")
	Waterproof 30m (98') cable	T456CF2SW-30	-	-	F	138mm (5.43")	F	8mm (0.32")
	Waterproof 50m (164') cable	T456CF2SW-50	-	-	F	138mm (5.43")	F	8mm (0.32")
	PINIP™	T456CF2P	T456CN2P		F	174mm (6.85")	F	8mm (0.32")
100	FINIF	1400CFZF	14JUCINZE		Ν	185mm (7.28")	Ν	14mm (0.55")
	Hi-Temperature 250°C (480°F)	T456CF2PHT	-	-	F	174mm (6.85")	F	8mm (0.32")

Scale 3	Range: 0-13mm (0-50	Accuracy*: ±1-3% or ±50µm (±2.0mils)						
	Resolution: 1µm: 0-2	mm; 10µm: 2-13mn	nils; 1mil: 100-5	i00mils)	Cert	tificate: •		
Pr	obe Design	Ferrous F	Non-Ferrous N	Dual Probe FNF			m Sample meter [†]	
	Straight	T456CF3S	-	-	F 102mm (4.02")	F	14mm (0.55")	
	PINIP™	T456CF3P	-	-	F 184mm (7.24")	F	14mm (0.55")	

• Certificate supplied as standard.

+ FNF (F): FNF probe in F mode FNF (N): FNF probe in N mode * Whichever is the greater

Probe range

Elcometer 456

Scale 6	Range: F: 0-25mm (0	0-980mils) N: 0-30ı	mm (1200mils)		Acc	uracy*: ±1-3%	or ±	100µm (±4.0mi	il)
Scale o	Resolution: 10µm: 0-	2mm; 100µm: 2-30	0mm (1mil: 0-100m	ils; 10mils:	100-1	200mils)		Certificate:	•
Pr	obe Design	Ferrous F	Non-Ferrous N	Dual Probe FNF		Minimum Headroom		Minimum Sample Diameter [†]	
	Straight	T456CF6S	T456CN6S	-	F	150mm (5.90")	F	51 x 51mm ² (2 x 2 sq. inch)	
-	Armoured	T456CF6ARM	T456CN6ARM		N F	160mm (6.30") 190mm (7.48")	N F	58mm (2.29") 51 x 51mm ² (2 x 2 sq. inch)	Ē
	Amouleu				Ν	200mm (7.87")	Ν	58mm (2.29")	
Scale 7	Range: F: 0-31mm (0	0-1220mils)			Acc	uracy*: ±1-3%	or ±	100µm (±4.0mi	il)
Scale /	Resolution: 10µm: 0-	2mm; 100µm: 2-3	1mm (1mil: 0-100m	ils; 10mils:	100-1	220mils)		Certificate:	•
Pr	obe Design	Ferrous F	Non-Ferrous N	Dual Probe FNF		Minimum Headroom		Minimum Sample Diameter [†]	
	Armoured	T456CF7ARM	-	-	F	200mm (7.87")	F	55 x 55mm² (2.17 x 2.17 sq. in	nch)
Scale 0.5	Range: 0-500µm (0-2	20mils)		Accuracy*	: ±1-3	3% or ±2.5µm (±0.1	mil)	
Scale 0.5	Resolution: 0.1µm: 0	-100µm; 1µm: 100	-500µm (0.01mil: 0	-5mils; 0.1n	nil: 5-	20mils)		Certificate:	•
Prob	e Design (M3)	Ferrous F	Non-Ferrous N	Dual Probe FNF		Minimum Headroom		Minimum Sample Diameter [†]	
	Mini 45mm (1.77")	T456CFM3A	T456CNM3A	-	F	6mm (0.24") 6mm (0.24")	F	3mm (0.12") 4mm (0.16")	
	Mini 90° 45mm (1.77")	T456CFM3R90A	T456CNM3R90A	-	F N	16mm (0.63") 16mm (0.63")	F	3mm (0.12") 4mm (0.16")	
	Mini 45° 45mm (1.77")	T456CFM3R45A	-	-	F	18mm (0.71")	F	3mm (0.12")	
-	Mini 90° 150mm (5.90")	T456CFM3R90C	T456CNM3R90C	_	F	16mm (0.63") 16mm (0.63")	F	3mm (0.12") 4mm (0.16")	
	Mini 90° 300mm (11.8")	T465CFM3R90D	-	-	F	16mm (0.63")	F	3mm (0.12")	
	Mini 45° 300mm (11.8")	T456CFM3R45D	-	-	F	18mm (0.71")	F	3mm (0.12")	
	Mini 90° 400mm (15.7")	-	T456CNM3R90E	-	Ν	16mm (0.63")	Ν	4mm (0.16")	
Scale 0.5	Range: 0-500µm (0-2	20mils)		Accuracy*	: ±1-3	3% or ±2.5µm (±0.1	mil)	
Graphite	Resolution: 0.1µm: 0	-100µm; 1µm: 100	-500µm (0.01mil: 0	-5mils; 0.1n	nil: 5-	20mils)		Certificate:	•
Pr	obe Design	Ferrous F	Non-Ferrous N	Dual Probe FNF		Minimum Headroom		Minimum Sample Diameter [†]	
	Mini 90° Graphite 45mm (1.77")	-	T456CNMG3R90A	-	Ν	16mm (0.63")	Ν	4mm (0.16")	
	Mini 90° Graphite 150mm (5.90")	-	T456CNMG3R90C	-	Ν	16mm (0.63")	Ν	4mm (0.16")	
	Mini 90° Graphite 400mm (15.7")	-	T456CNMG3R90E	-	Ν	16mm (0.63")	Ν	4mm (0.16")	

For a full range of calibration standards and foils sets see pages 201 - 203



• Certificate supplied as standard.

* Whichever is the greater



ElcoMaster 2.0 DATA MANAGEMENT SOFTWARE

Combines all your inspection records in one report, instantly!

From surface profile to climate monitoring, dry film thickness to data management; Elcometer combines high quality products with simple data management producing professional inspection reports at the click of a button.

Surface Profile



The Elcometer 224 digital surface profile gauge, available as either integral or separate probe versions, is faster than ever before.

Climate Monitoring



The Elcometer 319 dewpoint meter records all the critical climate parameters for the coating's professional: surface, air & dewpoint temperatures, %RH & ΔT .

Coating Thickness

Park Apples Date Apples Date Apples



Up to 40% faster than other coating thickness gauges, the new Elcometer 456 provides you with accurate and repeatable readings. Integral & separate probes available.



1 al 1 11:1

ElcoMaster[™] 2.0 is the simple yet powerful software solution; combining all your inspection results instantly in one professional report.

See page 120

See page 150

See page 182

See page 264

Probe Accessories

Elcometer 456

Probe Accessories

Jumbo Hand Grip

Ideal for precision placement for the most accurate results on flat and curved surfaces. Place the probe inside the Jumbo Hand Grip and take measurements - ideal when wearing gloves. Suitable for any Elcometer 456 Scale 1 or Scale 2 straight probes.

F and N Probes	Dual FNF Probes		
T9997766-	T99913225	Jumbo Adaptor	_

V-Probe Adaptor

Ideal for precision placement for the most accurate results on medium and large diameter curved surfaces such as pipes and cylinders. Suitable for any Elcometer 456 Scale 1 or Scale 2 straight probes.

F and N Probes	Dual FNF Probes		
T9997381-	T99913133	V-Probe Adaptor	

Probe Replacement Jig

The Elcometer probe placement jig is the ideal accessory for measuring coatings on small or complex components but also when the highest levels of repeatability and accuracy are required.

T95012880	Probe Placement Jig - as displayed
	nt jig is supplied with a probe housing to suit Scale 1 or s and a component holder.
T95013028	Component Hand Vice - as displayed
T95012888	Cable Release Assembly - ideal for remote measurements
T05015061	Dual ENE Probe Housing Adaptor


195015901	Dual FINE FIODE HOUSING Adaptor	
T95016896	Mini Probe Housing Adaptor	







Elcometer 355



see page 264

Coating Thickness Gauge

The Elcometer 355's watchwords are accuracy, simplicity, versatility and durability making this a true state of the art hand-held measuring system packed with time-saving and cost-cutting features.

Available as a standard and top model, the unit's large memory stores up to 10,000 readings in batches and data can be output to PC, datalogger or printer as required.

With a comprehensive range of Probe Modules available, just select the most appropriate for the application. All modules are supplied with calibration foils.

- ±1% or 1µm, whichever is the greater, accuracy
- Rugged aluminium case designed for the toughest environments
- ElcoMaster[™] 2.0 software supplied, see pages 264 265
- Full statistical analysis mean standard deviation, number of readings, highest
 and lowest value
- RS232 output
- Date and time stamp
- For a full list of probes and accessories, see pages 195 196

STANDARDS:

AS 2331.1.4, AS 3894.3-B, AS/NZS 1580.108.1, ASTM B 244, ASTM B 499, ASTM D 1186-B, ASTM D 1400, ASTM D 7091, ASTM E 376, ASTM G 12, BS 3900-C5-6A, BS 3900-C5-6B, BS 5411-3, BS 5411-11, BS 5599, DIN 50981, DIN 50984, ECCA T1, EN 13523-1, IMO MSC.215(82), IMO MSC.244 (83), ISO 1461, ISO 19840, ISO 2063, ISO 2360, ISO 2808-6A, ISO 2808-6B, ISO 2808-7C, ISO 2808-7D, ISO 2808-12, JIS K 5600-1-7, NF A49-211, NF T30-124, SS 184159, SSPC PA 2, US Navy PPI 63101-000, US Navy NSI 009-32

Product Features		С
Part Number	Description	Certificate
A355S	Elcometer 355 Standard Coating Thickness Gauge	0
А355Т	Elcometer 355 Top Coating Thickness Gauge	0
Operating Temperature	0°C to 50°C (32°F to 120°F)	
Storage Temperature	-10°C to 60°C (14°F to 140°F)	
Dimensions	175 x 83 x 42mm (6.9 x 3.3 x 1.6")	
Weight	650g (1.43lb)	
Reading Speed	40 readings per minute	
Data Output	RS232C Serial or Parallel Output via D25 Type Connector (Female)	
Memory	Standard: 5,000 reading memory in 25 pre-set batches Top: 10,000 reading memory in up to 200 batches (individually calibrated)
Battery Type	3 x 1.5V AA Cells (Alkaline) or 3 x 1.5V Nickel Metal Hydride rechargeabl	e cells
Battery Life	Minimum: 40 hours with alkaline batteries, 20 hours with rechargeable ba	tteries
Packing List	Elcometer 355 Top or Standard Gauge, leather carry case, 3 x AA batterin ElcoMaster™ 2.0 software, PC cable and operating instructions	es,



For a full range of calibration standards and foils sets see pages 201 - 203

• Calibration Certificate available. To order as a separate item, add prefix QC to the Part Number (e.g. QCA355----T is the certificate for model A355----T).

Coating Thickness Gauge

Unique probe modules allow the Elcometer 355 Coating Thickness Gauges to be versatile and flexible for any measurement application.

Probe modules can be freely interchanged as required for both ferrous (F) and non-ferrous (N) metal substrates.

Most probe modules are capable of an accuracy of $\pm 1\%$ of the reading on a variety of coatings and surfaces.

Telescopic probes extend from 410mm (16") to 1100mm (43").

Elcometer 355



Probe R	lange				С	
	Range: 0-1500µm		Accuracy*: ±1% or ±1µ			
Scale 1	Resolution:		0.5µm: 200-500µm; 1µm: 5 s; 0.02mil: 8-20mils; 0.05mi			
	Probe Design	Part Number	Minimum Headroom	Minimum Sample Diameter	Certificate	
	F1 Standard	T35511952	85mm (3.35")	6mm (0.24")	0	
-	F1 Right Angle	T35511953	28mm (1.10")	6mm (0.24")	0	
	F1 Telescopic	T35511959	30mm (1.18")	6mm (0.24")	0	
	N1 Standard	T35511982	85mm (3.35")	8mm (0.31")	0	
1	N1 Right Angle	T35511983	28mm (1.10")	8mm (0.31")	0	
Scale 2	Range: 0-5mm (0-	200mils)	Accuracy*: ±1% or ±5µ	ım (±0.2mil)		
scale 2	Resolution:	2µm: 0-500µm; 5µ	μ <mark>m: 500-5000μm (0.1mil:</mark> 0-	20mils; 0.2mil: 20-200mils)		
	Probe Design	Part Number	Minimum Headroom	Minimum Sample Diameter	Certificate	
	F2 Standard	T35511954	89mm (3.50")	10mm (0.39")	0	
	F2 Right Angle	T35511955	32mm (1.26")	10mm (0.39")	0	
	F2 Telescopic	T35511960	36mm (1.42")	10mm (0.39")	0	
	N2 Standard	T35511984	88mm (3.46")	18mm (0.71")	0	
Scale 3	Range: 0-13mm (0)-500mils)	Accuracy*: ±2% or ±30)µm (±1mil)		
scale s	Resolution:					
	Probe Design	Part Number	Minimum Headroom	Minimum Sample Diameter	Certificate	
Batter	F3 Standard	T35511956	102mm (4.02")	18mm (0.71")	0	
Scale 4	Range: 0-250µm (0-10mils)	Accuracy*: ±1% or ±1µ	um (±0.04mil)		
ocale 4	Resolution:	0.1µm: 0-250µm ((0.005mil: 0-10mils)			
	Probe Design	Part Number	Minimum Headroom	Minimum Sample Diameter	Certificate	
	F4 Standard	T35511950	85mm (3.35")	4mm (0.16")	0	
later -	F4 Right Angle (long)	T35511951	18mm (0.71")	3mm (0.12")	0	
	N4 Standard	T35511980	90mm (3.54")	8mm (0.31")	0	
Scale 5	Range: 0-800µm (0-32mils)	Accuracy*: ±1% or ±2µ	um (±0.08mil)		
	Resolution:	1µm: 0-800µm (0.	.1mil: 0-32mils)			
	Probe Design	Part Number	Minimum Headroom	Minimum Sample Diameter	Certificate	
20000	F5 (Rebar)	T35511962	85mm (3.35")	4mm (0.16")	0	
Scale 6	Range: 0-25mm (0	/	Accuracy*: ±2% or ±10			
	Resolution:	10µm: 0-5mm, 50	0µm: 5-25mm (0.5mil: 0-200	mils, 2mil: 200-1000mils)		
	Probe Design	Part Number	Minimum Headroom	Minimum Sample Diameter	Certificate	
	F6 Standard	T35511964	150mm (5.9")	51mm (2.0")	0	

* Whichever is greater

• Calibration Certificate available. To order as a separate item, add prefix QC to the Part Number (e.g. QCT35511980 is the certificate for model T35511980).

Elcometer 355

Coating Thickness Gauge

Accessories



Jumbo Hand Grip

Ideal for precision placement for the most accurate results on flat and curved surfaces. Place the probe inside the Jumbo Hand Grip and take measurements - ideal when wearing gloves.

Part Number	Description
T9997766- Jumbo Hand Grip - F and N Probes	
	For use with the following Elcometer 355 probes: F1 Standard, F2 Standard, F4 Standard, F5 Rebar, N1 Standard

V-Probe Adaptor

Ideal for precision placement for the most accurate results on medium and large diameter curved surfaces such as pipes and cylinders.

Part Number	Description
T9997381-	V-Probe Adaptor - F and N Probes
	For use with the following Elcometer 355 probes: F1 Standard, F2 Standard, F4 Standard, F5 Rebar, N1 Standard



Soft Material/Blanket Probe

Ideal for taking precision readings on soft coatings or printing blankets. The wide, flat base design acts as a load spreader, reducing the total force at a single point.

Part Number	Description
T35511963	Soft Material/Blanket F2 Probe for Elcometer 355
Range:	0-5mm (0-200mils)
Accuracy:	±1% or ±5µm (±0.2mil)
Resolution:	2μm: 0-500μm; 5μm: 500-5000μm (0.1mil: 0-20mils; 0.2mil: 20-200mils)



Probe Replacement Jig

For the most reliable and repeatable coating thickness measurements, making the gauge score highly in repeatability and reproducibility studies. Ideal for small and large components alike. The probe placement jig is supplied with a probe housing to suit standard F1, F2, F4, F5 and N1 probes. Housings to suit other probes are available as optional accessories.

Part Number	Description
T95012880	Probe Placement Jig
T95013028	Component Hand Vice - a simple vice to hold small components
T95012888	Cable Release Assembly - ideal for remote measurements
T95015589	N4 Probe Adaptor - must be purchased for use with N4 Probes
	For F1, F2, F4, N1 and N4 Standard & F5 Rebar Elcometer 355 probes.

Paint and Powder Gauge

The Elcometer 415 Paint and Powder Coating Thickness Gauge provides a simple, accurate and reliable way to measure coatings on all smooth ferrous and non-ferrous metal surfaces. The gauge auto-switches to read on either ferrous or non-ferrous substrates. This is ideal for measuring paint or powder on both steel and aluminium surfaces such as car body panels or in a powder shop.

The gauge features a large, easy-to-read screen and is capable of taking more than 60 readings per minute. The central Bigfoot[™] internal probe, with the integrated V-groove, allows repeatable readings on both flat and curved surfaces. On screen instructions, in over 20 languages, make the gauge useable straight from the box.

Features:

- Angled, large display for viewing from all angles
- · Metric or Imperial measurements displays readings in mils or microns
- Fast and accurate with more than 60 readings per minute
- Factory calibrated for use straight from the box, with 4 calibration foils supplied
- Simple "Zero Cal" feature with fixed calibration setting if access to the uncoated substrate is not available
- Ergonomic design for maximum comfort
- Bigfoot[™] probe for repeatable results
- On screen instructions in over 20 languages



Elcometer 415



STANDARDS:

AS2331.1.4, AS/NZS 1580.108.1, ASTM B 499, ASTM D 1186-B, ASTM D 1400, ASTM D 7091, ASTM E 376, BS 3900-C5-6A, BS 3900-C5-6B, BS 5411-11, BS 5411-3, BS 5599, DIN 50981, DIN 50984, ECCA T1, EN 13523-1, ISO 2360, ISO 2808-12, ISO 2808-6A, ISO 2808-6B, ISO 2808-7C, ISO 2808-7D, JIS K 5600-1-7, NF T30-124

Technical Specification		С
Part Number	Description	Certificate
A415FNFI1	Elcometer 415 Paint and Powder Coating Thickness Gauge	0
A415FNFI1AUTO	Elcometer 415 Automotive Gauge (complete with F & N calibration plates)	0
Range	0 to 1000µm (0 to 40mils)	
Resolution	1µm (0.1mil)	
Accuracy	±3% or ±3µm (±0.12mil)	
Measurement Speed	Greater than 60 readings per minute	
Operating Temperature (ambient)	0°C to 50°C (32°F to 120°F)	
Maximum Operating Temperature (probe)	80°C (176°F)	
Storage Temperature	-10°C to 55°C (14°F to 130°F)	
Case	High impact ABS plastic	
Batteries	2 x LR03 (AAA) alkaline dry batteries or rechargeable equivalents	
Weight	130g (4.1oz)	
Dimensions	110 x 75 x 35mm (4.3 x 3 x 1.38")	
Packing List	Elcometer 415 gauge, calibration foils, soft carry case, 2 x LR03 operating instructions. The Elcometer 415 AUTO has 2 calibration zero plat	

• Calibration Certificate available. To order as a separate item, add prefix QC to the Part Number (e.g. QCA415FNFI1 is the certificate for model A415FNFI1).

Technical Specification

С

Elcometer 311



Automotive Refinishing Gauge

The Elcometer 311 has been specifically designed to meet the requirements of today's automotive refinishing market and is available in two models.

The Ferrous instrument is ideal for measuring coatings on steel body panels. The FNF instrument enables the user to measure on both steel and aluminium panels using one gauge with automatic switching.

Pre-calibrated on steel and aluminium car body panels, the Elcometer 311 is very easy to use. Checkpieces are supplied with each instrument to verify accuracy.

- · Designed specifically to meet the requirements of the automotive industry
- Ferrous (F) and Ferrous/Non Ferrous (FNF) gauges available
- Pre-calibrated on automotive steel and aluminium
- Big Foot[™] integral probe for stable, repeatable readings
- Scale range of 0-500µm (0-20mils)
- Auto On/Off
- Ferrous (F) checkpiece included to verify performance the FNF gauge is also supplied with a non-ferrous (N) checkpiece
- Available in Metric or Imperial versions

Technical Specification

ometer

Part Number Metric	Imperial	Description	Certificate
A311FM	A311FE	Elcometer 311 Automotive Refinishing Gauge (Ferrous)	0
A311FNFM	A311FNFE	Elcometer 311 Automotive Refinishing Gauge (FNF)	0
Scale Range		0 - 500µm (0 - 20mils)	
Resolution		10µm (0.5mil)	
Accuracy		±5% or ±20μm (±5% or ±1.0mil)	
Probe Type		Integral with auto On/Off	
Operating Temp	perature	0° to 50°C (32°F to 120°F)	
Speed of Readi	ngs	30 per minute	
Weight		115g (4.05oz)	
Battery Type		2 x LR03 (AAA) Alkaline Batteries. Battery life: 20 hours	
Dimensions		120 x 56 x 24mm (4.75 x 2.2 x 0.95")	
Packing List		Elcometer 311F or Elcometer 311FNF Automotive Refinishing Gauge, 2 (AAA) alkaline batteries, steel checkpiece, aluminium checkpiece (FNF with foil, carry case and operating instructions	

Accessories				
T99916925	Steel (F) Checkpiece	T99916901	Aluminium (N) Checkpiece	
T99016898	Calibration Foil (Metric) 125µm	T99016897	Calibration Foil (Imperial) 5mils	

• Calibration Certificate available. To order as a separate item, add prefix QC to the Part Number (e.g. QCA311FM is the certificate for model A311FM).

Coating Thickness Gauge

This simple, pull-off gauge is a top-pocket, lightweight, foreman's type gauge for spot check indications of coating thicknesses.

- Insensitive to hot and cold coatings or surfaces ideal for hot sprayed metal coatings for immediate results
- Easy to use and lightweight
- · 3 scales on the instrument body: mils, microns and linear
- · Pre-calibrated with no adjustment required

Elcometer 157



Technical Specification				
Part Number	Description			
A157A	Elcometer 157 Coating Thickness Gauge			
Ranges	Three scales printed on the body: 0 - 600µm, 0 - 25mils, linear (0 - 10 equally spaced divisions)			
Accuracy	±15% of the reading			
Packing List	Elcometer 157, protective case, graph card and operating instructions			

Coating Thickness Gauge

The original non-destructive dry film thickness gauge, the Elcometer 101 was the world's first portable coating thickness gauge with the original being produced in 1947.

- · Insensitive to hot and cold surfaces ideal for hot sprayed metal coatings
- Incorporates reading hold feature
- Accuracy of ±10%
- Ideal for hazardous areas



Elcometer 101

STANDARDS: AS 2331.1.3, ASTM B 499, ASTM G 12, BS 5411-11, ISO 2178, JIS K 5600-1-7, SSPC PA2

		<u> </u>
Description	Scale Range	Certificate
Elcometer 101 Mechanical Coating Thickness Gauge	0 - 600µm (0 - 25mils)	0
90° to substrate		
38 x 15mm (1.5 x 0.6")		
er 25mm (1") (on bar material)		
$\pm 10\%$ of the reading or 2.5µm (0.1mil) whichever is the	greater	
Elcometer 101, calibration foils, carry case, wrist harne	ss and operating instruction	ons
	Elcometer 101 Mechanical Coating Thickness Gauge 90° to substrate 38 x 15mm (1.5 x 0.6") er 25mm (1") (on bar material) ±10% of the reading or 2.5µm (0.1mil) whichever is the	Elcometer 101 Mechanical Coating Thickness Gauge 0 - 600µm (0 - 25mils) 90° to substrate 38 x 15mm (1.5 x 0.6")

• Calibration Certificate available. To order as a separate item, add prefix QC to the Part Number (e.g. QCA101A-01A is the certificate for model A101A-01A).

Elcometer 211





STANDARDS:

AS 2331.1.3, AS 3894.3-A,

ASTM G 12, ASTM B 499 AS/NZS 1580.108.1, BS 5411-11, BS 3900-C5-6A, DIN 50981, ISO 2178, ISO 2808-6A, ISO 2808-7A, JIS K 5600-1-7, NF T 30-124, SSPC-PA2

Tochnical Spacificatio

Mechanical Coating Thickness Gauge

The Elcometer 211, commonly referred to as the "Banana Gauge", is a Type I dry film thickness gauge which is not only ideal for use in environments where the use of electronic instruments is difficult, e.g. inflammable atmospheres in oil and gas production, but can also be used for underwater coating inspection.

This is one of the most popular mechanical gauges in the world.

- Factory calibrated with user calibration adjustment •
- Foils supplied to check calibration on site
- Ideal for cold surfaces and underwater use
- Small and portable with an accuracy ±5%
- The "V" grooved base, ideal for pipeline inspection
- Available in either Metric or Imperial versions, the Elcometer 211 measures coatings up to 6mm (250mils).

Technical Specification			C
Part Number	Description	Range	Certificate
A211F1M	Elcometer 211 Coating Thickness Gauge	0 - 1000µm	0
A211F8M	Elcometer 211 Coating Thickness Gauge	0.65 - 6mm	0
A211F1E	Elcometer 211 Coating Thickness Gauge	0 - 40mils	0
A211F8E	Elcometer 211 Coating Thickness Gauge	25 - 250mils	0
Accuracy	$\pm 5\%$ of the reading or $\pm 2.5\mu$ m/0.1mil (whicheve	er is the greater)	
Substrate Thickness	0.4mm (16mils) minimum		
Measurement Area	30mm (1.18") Diameter minimum		
Measurement Diameter	20mm (0.8") minimum		
Edge Effects	Must be at least 6mm (0.24") from edge		
Dimensions	200 x 60 x 30mm (7.8 x 2.4 x 1.2")		
Packing List	Elcometer 211, calibration foil set, carry pouch,	neck harness and operati	ng instructions



200

For a full range of calibration standards and foils sets see pages 201 - 203

Calibration Certificate available. To order as a separate item, add prefix QC to the Part Number (e.g. QCA211F--1M is the certificate for model A211F--1M).

Individual Precision Foils

Calibration foils or 'shims' are the most convenient way of creating a coating thickness standard on the substrate material, surface finish or form. This is the ideal method for adjusting the calibration of the coating thickness gauge to ensure the greatest possible accuracy.

Technical Specifica	ation					С
Part Number	Colour	Dimensions		Values*		Certificate
T99022570-1A	Silver	50 x 25mm	(1.97 x 0.98")	12.5µm	(0.5mil)	0
T99022570-2A	Purple	50 x 25mm	(1.97 x 0.98")	25µm	(1.0mil)	0
T99022570-2B	Purple	75 x 50mm	(2.95 x 1.97")	25µm	(1.0mil)	0
T99022570-4A	Dark Blue	50 x 25mm	(1.97 x 0.98")	50µm	(2.0mils)	0
T99022570-4B	Dark Blue	75 x 50mm	(2.95 x 1.97")	50µm	(2.0mils)	0
T99022570-6A	Green	50 x 25mm	(1.97 x 0.98")	75µm	(3.0mils)	0
T99022570-7A	Brown	50 x 25mm	(1.97 x 0.98")	125µm	(5.0mils)	0
T99022570-7B	Brown	75 x 50mm	(2.95 x 1.97")	125µm	(5.0mils)	0
T99022570-9A	Peacock Blue	50 x 25mm	(1.97 x 0.98")	175µm	(7.0mils)	0
T99022570-10A	White	50 x 25mm	(1.97 x 0.98")	250µm	(10mils)	0
T99022570-10B	White	75 x 50mm	(2.95 x 1.97")	250µm	(10mils)	0
T99022570-12A	Black	50 x 25mm	(1.97 x 0.98")	500µm	(20mils)	0
T99022570-12B	Black	75 x 50mm	(2.95 x 1.97")	500µm	(20mils)	0
T99022570-14A	Grey-Blue	50 x 25mm	(1.97 x 0.98")	1000µm	(40mils)	0
T99022570-14B	Clear	75 x 50mm	(2.95 x 1.97")	1000µm	(40mils)	0
T99022570-16A	Clear	50 x 25mm	(1.97 x 0.98")	1mm	(40mils)	0
T99022570-17A	Off White	50 x 25mm	(1.97 x 0.98")	1500µm	(60mils)	0
T99022570-18A	Clear	50 x 25mm	(1.97 x 0.98")	2mm	(80mils)	0
T99022570-18B	Clear	75 x 50mm	(2.95 x 1.97")	2mm	(80mils)	0
T99022570-20A	Clear	50 x 25mm	(1.97 x 0.98")	3mm	(120mils)	0
T99022570-21A	Clear	50 x 25mm	(1.97 x 0.98")	4mm	(160mils)	0
T99022570-22B	Clear	75 x 50mm	(2.95 x 1.97")	5mm	(200mils)	0
T99022570-23A	Clear	50 x 25mm	(1.97 x 0.98")	8mm	(310mils)	0
T99022570-24B	Clear	75 x 50mm	(2.95 x 1.97")	9.5mm	(370mils)	0
T99022570-25B	Grey	75 x 50mm	(2.95 x 1.97")	15mm	(590mils)	0
T99022570-26B	Grey	75 x 50mm	(2.95 x 1.97")	25mm	(980mils)	0
T45618978-2**	Grey	n/a		1500µm	(60mils)	0
T45618978-3**	Grey	n/a		5000µm	(197mils)	0

*Actual foil values may vary, but are accurately labelled

**For use with the high temperature PINIP™ probes only due to the potential high temperature of the sample.

Foils supplied in a cap which fits over the PINIP™ probe.

*A Certificate can be supplied with any combination of up to 8 Foils

• Calibration Certificate available.

Elcometer 990



Elcometer 990





Calibration Foils Sets

The Elcometer 990 Calibration Foils are ideal for use in the laboratory, on the production line or on site. Calibration foils or 'shims' are the most convenient way of creating a coating thickness standard on the substrate material, surface finish or form. This is the ideal method for adjusting the calibration of the coating thickness gauge to ensure the greatest possible accuracy.

Features:

- Metric and Imperial values displayed on each foil
- · Available individually or in foil sets with or without Zero Plate
- Precision foils with ±1% accuracy
- · Each foil has a unique serial number for traceability
- Available in thicknesses from 12.5µm to 20mm (0.5 to 790mils)


Description	Foil Values (µm)	Foil Values (mils)	Un-Certified	Certified
Scale 1 Foil Set; 0-1500µm (0-60mils)	25, 50, 125, 250, 500, 1000	1.0, 2.0, 5.0, 10, 20, 40	T99022255-1	T99022255-1C
Scale 2 Foil Set; 0-5mm (0-200mils)	25, 50, 125, 250, 500, 1000, 2000, 3000	1.0, 2.0, 5.0, 10, 20, 40, 80, 120	T99022255-2	T99022255-2C
Scale 3 Foil Set; 0-13mm (0-500mils)	250, 500, 1000, 2000, 4000, 8000	10, 20, 40, 80, 160, 315	T99022255-3	T99022255-3C
Scale 4 Foil Set; 0-250µm (0-10mils)	12.5, 25, 50, 125, 250	0.5, 1.0, 2.0, 5.0, 10	T99022255-4	T99022255-4C
Scale 5 Foil Set; 0-500µm (0-20mils)	12.5, 25, 50, 125, 250, 500	0.5, 1.0, 2.0, 5.0, 10, 20	T99022255-5	T99022255-5C
Scale 6 Foil Set; 0-30mm (0-1200mils)	1000, 2000, 5000, 9500, 15mm, 25mm	40, 80, 200, 375, 590, 980	T99022255-6	T99022255-6C
Scale M3 Foil Set; 0-500µm (0-20mils)	12.5, 25, 50, 125, 250, 500	0.5, 1.0, 2.0, 5.0, 10, 20	T99022255-7	T99022255-7C
Scale 2B Foil Set ¹ ; 0-5mm (0-200mils)	25, 50, 125, 250, 500, 1000, 2000, 2000	1.0, 2.0, 5.0, 10, 20, 40, 80, 80	T99022255-8	T99022255-8C

Using calibration foils



Each foil has been independently measured at the centre point.

For the greatest accuracy, place the probe in the centre of the foil.



С

Up to 4 foils can be combined to create a wider range of thickness values.

¹The Scale 2B foil sets are designed for soft coating probes and have a larger foil surface area

Certificate supplied as standard.



Coated Thickness Standards

The Elcometer 995 Coated Thickness Standards are hard wearing, durable and are mounted in a protective folder. They provide the user with an ideal method to accurately measure the performance of the coating thickness gauge.

Features:

- ±2% accuracy, supplied with Calibration Certificate as standard
- Available with either Ferrous (F) or Non-Ferrous (N) substrates
- · Each standard is individually serial numbered for traceability
- Can be re-certified by Elcometer to meet ISO requirements
- Standards available in a range of thicknesses
- Special thicknesses can be supplied to meet specific needs
- Coated with a hard wearing film for extended life span

Technical Sp	pecification			С
Part Number	Description	Values (µm)	Values (mils)	Certificate
T995111262	4 Piece Thickness Standards - Ferrous	Zero, 40, 75, 125, 175	Zero, 1.6, 3.0, 5.0, 7.0	•
T995111271	4 Piece Thickness Standards - Non Ferrous	Zero, 40, 75, 125, 175	Zero, 1.6, 3.0, 5.0, 7.0	•
T995111263	4 Piece Thickness Standards - Ferrous	Zero, 50, 80, 125, 200	Zero, 2.0, 3.0, 5.0, 8.0	•
T995111261	4 Piece Thickness Standards - Ferrous	Zero, 50, 150, 250, 500	Zero, 2.0, 6.0, 10, 20	•

Zero Test Plates

Elcometer provides a range of Zero Test Plates. When used in conjunction with a set of foils, Test Plates are ideal to test a coating thickness gauge's functionality and calibration, ideal for when it may be difficult or impractical to obtain an uncoated substrate.

For a list of standards, foils and foil sets, (see pages 201 - 203).

Technical Specification								
Description	Size	Size	Ferrous	Non-Ferous				
Zero Test Plate ±1%	50.8 x 25.4mm	2.0 x 1.0"	T9994910-	T9994911-				
Zero Test Plate ±2%	76.2 x 50.8mm	3.0 x 2.0"	T9999529-	T9999530-				
Zero Test Plate - large ±2%	76.2 x 101.6mm	3.0 x 4.0"	T9994054-	T9994055-				

Elcometer 990



Elcometer 995



С

Elcometer 121/4



STANDARDS: AS 1580.108.2, AS 1580.408.4*, AS 3894.9*, ASTM D 3359-B*, ASTM D 4138-A, BS 3900-C5-5B, BS 3900-E6*, DIN 50986, ECCA T6*, EN 13523-6*, ISO 2808-5B, ISO 16276-2*, ISO 2409*, ISO 2808-6B, JIS K 5600-1-7, NF T30-038*, NF T30-123

Technical Specification

DescriptionElcometer 121/4 Standard P.I.G.Elcometer 121/4 Top P.I.G.CertificatePart NumberA121---SA121---ToRange2 - 2000µm (0.08 - 80mils) Accuracy is dependent on tool cut angle, half a divisionoDimensions110 x 75 x 30mm (4.3 x 3 x 1.2"), 369g (13oz)110 x 75 x 40mm (4.3 x 3 x 1.6), 383g (13.5oz)Packing ListElcometer 121/4, cutters 1, 4 and 6, x50 microscope, 4 x AG3 batteries for lamp (fitted), hexagonal
wrench, black marker pen, wrist strap, carry case and operating instructions

Standard & Top Paint Inspection Gauges

measure the thickness of single or multiple layers of coatings.

selected easily together with a cross hatch adhesion tester.

Made of anodised aluminium for durability Bright LED light source for clear vision

Compact and convenient, ideal for use in confined areas

Available in two models, the Elcometer 121 Paint Inspection Gauge is designed to

The Top model has an internal carousel allowing each of the three cutters to be

Top Model can hold one cross hatch cutter & three standard cutters which are

locked tight, a simple rotation of the cutter holder changes the cutting tool.

Both models are supplied with illuminated integrated graticule microscopes.

Accessories Part Number Description Angle Measurement Range Graticule Certificate T99915761-1 Tungsten Carbide Cutter No 1 45° 20 - 2000µm (1 - 80mils) 20µm (1mil) T99915761-4 Tungsten Carbide Cutter No 4 26.6° 10 - 1000µm (0.5 - 35mils) 10µm (0.5mil) T99915761-6 Tungsten Carbide Cutter No 6 5.7° 2 - 200µm (0.1 - 8mils) 2µm (0.1mil) Standard **Coating Thickness** T99913700-1 X-Hatch Cutter, 6 teeth x 1mm 0 - 60µm (0 - 2.4mils) ISO T99913700-2 X-Hatch Cutter, 11 teeth x 1mm 0 - 50µm (0 - 2.0mils) ASTM T99913700-3 X-Hatch Cutter, 11 teeth x 1.5mm 0 - 60µm (0 - 2.4mils) T99913700-4 X-Hatch Cutter, 6 teeth x 2mm 50 - 125µm (2.0 - 5.0mils) ASTM T99913700-4 X-Hatch Cutter, 6 teeth x 2mm 0 - 60µm (0 - 2.4mils) ISO T99913700-4 X-Hatch Cutter, 6 teeth x 2mm 61 - 120µm (2.4 - 4.7mils) ISO T99913700-5 X-Hatch Cutter, 6 teeth x 3mm 121 - 250µm (4.8 - 9.8mils) ISO K0001539M001 Adhesion Tape (1 roll) ASTM T9998894-Adhesion Tape (2 rolls) ASTM K0001539M002 Adhesion Tape (1 roll) ISO T9999358-Adhesion Tape (2 rolls) ISO

* Standards apply to Top Model only

• Calibration Certificate available. To order as a separate item, add prefix QC to the Part Number (e.g. QCA212---S is the certificate for model A121---S).

204

Paint Inspection Gauge

The Elcometer 141 Paint Inspection Gauge is a quick, versatile method of examination and destructive measurement of coatings.

Portable and easy to use, its ergonomic design gives a balanced weight distribution for a consistent cut, it is ideal for tough coatings and enamels.

- Large easy grip handle makes cutting thick or hard coatings easy
- Internal cutter storage compartment
- x50 magnification microscope

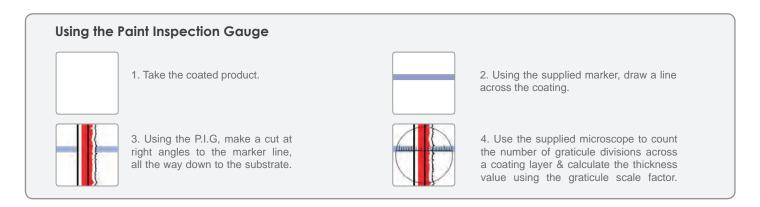


Elcometer 141

STANDARDS: AS 1580.108.2, ASTM D 4138-A, BS 3900-C5-5B, DIN 50986, ISO 2808-5B, ISO 2808-6B, JIS K 5600-1-7, NF T 30-123

С **Technical Specification** Part Number Description Certificate Elcometer 141 Paint Inspection Gauge A141---D Scale Range 0 to 1.8mm (0 to 0.07") Scale Resolution 0.02mm (0.001") Dimensions (fitted to handle) 160 x 100 x 35mm (6.3 x 4 x 1.4") Weight (fitted to handle) 510g (1lb 2oz) Elcometer 141 P.I.G, x50 microscope, 3 cutters, marker pen, hexagonal wrench, carry case Packing List and operating instructions

Accessories					С
Part Number	Description	Cutting Angle	Measurement Range	Graticule Scale Factor	Certificate
T99915761-1	Tungsten Carbide Cutter No 1	45°	20 - 2000µm (1 - 80mils)	20µm (1mil)	0
T99915761-4	Tungsten Carbide Cutter No 4	26.6°	10 - 1000µm (0.5 - 35mils)	10µm (0.5mil)	0
T99915761-6	Tungsten Carbide Cutter No 6	5.7°	2 - 200µm (0.1 - 8mils)	2µm (0.1mil)	0



• Calibration Certificate available. To order as a separate item, add prefix QC to the Part Number (e.g. QCT99915761-1 is the certificate for model T99915761-1).



ELCOMETER 319 DEWPOINT METER

Accurately measures all critical climate parameters in one easy to use hand-held gauge

From surface profile to climate monitoring, dry film thickness to data management; Elcometer combines high quality products with simple data management producing professional inspection reports at the click of a button.

Surface Profile



The Elcometer 224 digital surface profile gauge, available as either integral or separate probe versions, is faster than ever before.

Climate Monitoring



The Elcometer 319 dewpoint meter records all the critical climate parameters for the coating's professional: surface, air & dewpoint temperatures, %RH & ΔT .

Coating Thickness



Up to 40% faster than other coating thickness gauges, the new Elcometer 456 provides you with accurate and repeatable readings. Integral & separate probes available. ElcoMaster[™] 2.0



ElcoMaster[™] 2.0 is the simple yet powerful software solution; combining all your inspection results instantly in one professional report.

See page 120

See page 150

See page 182



Adhesion

From the largest man-made structures to the smallest household appliances, most manufactured products have a protective or cosmetic coating. Premature failure of this coating can, at the very least, result in additional costs of rework.

Adhesion testing after the coating process will quantify the strength of the bond between substrate and coating, or between different coating layers or the cohesive strength of some substrates. Routine testing is used as part of inspection and maintenance procedures to help detect potential coating failures.

Adhesion Methods

Pull Off Adhesion Method:

Simple to use, quantitative range giving a definitive adhesion value, ideal for the laboratory or field on flat or curved substrate applications. Tensile Dollies (or stubs) are glued to the coating and, when the adhesive has cured, the force required to pull the coating off the surface is measured.

Push Off Adhesion Method:

A dolly is adhered to the coating. When the adhesive has cured, the dolly is pushed off the surface by the adhesion tester. The push-off design makes this method ideal for flat and curved surfaces.

Cross Hatch/Cross Cut Method:

A fast, low cost, visual comparison method for paint and powder coatings up to a thickness of 250µm (10mils). The coating is cut into small squares, thereby reducing lateral bonding, and the adhesion assessed against ISO, ASTM or Corporate Standards.

When selecting an adhesion gauge, it is important to use the same inspection test methods throughout the inspection to ensure accurate comparisons.

Elcometer 106





STANDARDS: AS 1580.408.5, ASTM D 4541, AS/NZS 1580.408.5, EN 13144, EN 24624, ISO 4624, ISO 16276-1, JIS K 5600-5-7, NF T30-062, NF T30-606

Pull Off Adhesion Tester Scale

This easy to operate and fully portable Type II adhesion gauge provides a numerical value for adhesion. Applications include paint or plasma spray on bridge decking, coatings on steel, aluminium, concrete etc.

- Supplied in a carry case ideal for site tests
- Hand operated no need for a power supply
- Includes a cutter for EN13144 and ISO 4624 tests

Test Method

A test dolly is bonded to the coating using an adhesive. The Elcometer 106 houses a spring arrangement which applies a lift force to the dolly as the tension is increased.

When the coating is pulled off the surface, an indicator on the scale shows the numerical value of adhesion expressed in terms of the force per unit area required to remove the dolly.

Inspection of the dolly face is required to determine the failure mode.

Technical Specific	cation				С
			Range		
Part Number	Description	MPa (N/mm ²)	kg/cm ²	psi	Certificate
F1065	Elcometer 106 Adhesion Tester - Scale &	5 0 - 0.2	0 - 2	0 - 30	0
F1061	Elcometer 106 Adhesion Tester - Scale	0 - 3.5	0 - 35	0 - 500	0
F1062	Elcometer 106 Adhesion Tester - Scale 2	2 0 - 7.0	0 - 70	0 - 1000	0
Dimensions	Scales 1, 2, 5: 152 x 76mm (6 x 3")				
Dolly Diameter	20mm (0.76")				
Dolly Area	314mm ² (0.49 sq inch)				
Gross weight of Kit	Scale 1, 2 and 5: 2.1kg (4.7lb)	cale 3: 3.4kg (7.5lb)	Scale	4: 3.6kg (8.0lb)	
Packing List	Elcometer 106 Pull Off Adhesion Tester, magnetic dolly clamp, dolly cutter, carry	1		ve, base support	ring,

Accessories		
T1062895-10	Spare Dollies 20mm (0.76") Diameter (Pack of 10)	
T1062895-	Spare Dollies 20mm (0.76") Diameter (Pack of 100)	
T1062914-	Large Dollies 40mm (1.52") Diameter (Pack of 5)	
T1062915-	Large Base Ring for 40mm (1.52") Dollies	
T99912906	Araldite Epoxy Adhesive	
T99914009	20mm (0.76") Dolly Cutter	

• Calibration Certificate available. To order as a separate item, add prefix QC to the Part Number (e.g. QCF106----5 is the certificate for model F106----5).

Pull Off Adhesion Tester Scale

This easy to operate and fully portable Type II adhesion gauge provides a numerical value for adhesion. Applications include paint or plasma spray on bridge decking, coatings on steel, aluminium, concrete etc.

- Supplied in a carry case ideal for site tests
- Hand operated no need for a power supply
- Includes a cutter for EN13144 and ISO 4624 tests



Elcometer 106



STANDARDS: AS 1580.408.5, ASTM D 4541, AS/NZS 1580.408.5, EN 13144, EN 24624, ISO 4624, ISO 16276-1, JIS K 5600-5-7, NF T30-062, NF T30-606

С

Technical Specification

			Range		
Part Number	Description	MPa (N/mm ²)	kg/cm ²	psi	Certificate
F1063	Elcometer 106 Adhesion Tester - Scale 3	0 - 15	0 - 150	0 - 2000	0
F1064	Elcometer 106 Adhesion Tester - Scale 4	0 - 22	0 - 220	0 - 3200	0
Dimensions	Scales 3 and 4: 150mm				
Dolly Diameter	20mm (0.76")				
Dolly Area	314mm² (0.49 sq inch)				
Gross weight of Kit	Scale 1, 2 and 5: 2.1kg (4.7lb) Sca	ale 3: 3.4kg (7.5lb)) Scale	Scale 4: 3.6kg (8.0lb)	
Packing List	Elcometer 106 Pull Off Adhesion Tester, pack of 20 dollies, Araldite adhesive, base support ring, magnetic dolly clamp, dolly cutter, ratchet spanner, carry case and operating instructions				ring,

Accessories	
T1062895-10	Spare Dollies 20mm (0.76") Diameter (Pack of 10)
T1062895-	Spare Dollies 20mm (0.76") Diameter (Pack of 100)
T1062914-	Large Dollies 40mm (1.52") Diameter (Pack of 5)
T1062915-	Large Base Ring for 40mm (1.52") Dollies
T99912906	Araldite Epoxy Adhesive
T99914009	20mm (0.76") Dolly Cutter

• Calibration Certificate available. To order as a separate item, add prefix QC to the Part Number (e.g. QCF106----5 is the certificate for model F106----5).

Elcometer 1940/1941





STANDARDS:

ASTM D 4541, ASTM D 7234, BS 1881-207, DIN 1048-2, EN 1542, EN 12636, EN 13144, EN 24624, EN 1348, ISO 4624, ISO 16276-1, JIS K 5600-5-7, NF T30-606, NF T30-062

PAT™ Adhesion Testers

This portable range of Type VI hydraulic adhesion testers provides users with the ability to measure the bond strength of coatings on a wider range of substrates. With the unique testing head design, each gauge ensures a perpendicular (90°) pull irrespective of the surface contours or orientation.

Each gauge has the ability to test adhesion up to a force of 40kN. Adhesion ranges of up to 120MPa (17400psi) can be achieved depending on the test head / dolly diameter combination chosen.

Each test head is fully interchangeable with the base unit allowing the gauge to meet all your adhesion requirements.

Features:

- Portable and simple to use
- Produces comparable test results in the laboratory and on site
- Precision gauge with both MPa (N/mm²) and psi readings
- A wide range of dolly sizes are available from 8.2mm (0.32") to 70mm (2.76") diameter

For a complete range of spares, accessories and test dollies, (see pages 211 - 212.)

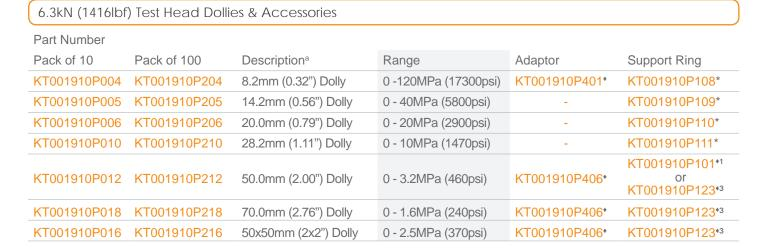
Technical Spec	cification	С
Part Number	Description	Certificate
K0001940M001	Elcometer 1940 PAT™Adhesion Tester Unit with 6.3kN Test Head Scale Range 6.3kN (1416lbf)	٠
K0001941M001	Elcometer 1941/1 PAT™ Adhesion Tester Unit with 20kN Test Head Scale Range 20kN (4496lbf)	٠
K0001941M002	Elcometer 1941/2 PAT™ Adhesion Tester Unit with 40kN Test Head Scale Range 40kN (8992lbf)	•
Weight of Tester	1250g (45oz)	
Weight in Case	11kg (24.25lb)	
Dimensions	400 x 300 x 170mm (16 x 12 x 7")	
Accuracy	±1% of full scale	
Packing List	Elcometer 1940/1 PAT™Adhesion Tester, 6.3kN test head, 5 x 20mm dollies, heating element hydraulic cable and operating instructions	- ,
	Elcometer 1941/1 PAT [™] Adhesion Tester, 20kN test head, adaptor for 50, 70 and 50 x 50mm dollies, large support ring for 50,70 and 50 x 50mm dollies, cutting tool, hydraulic cable and operating instructions	
	Elcometer 1941/2 PAT [™] Adhesion Tester, 40kN test head, adaptor for 50, 70 and 50 x 50mm large support ring for 50,70 and 50 x 50mm dollies, cutting tool, hydraulic cable and operating instructions	dollies,

210

PAT Adhesion Dollies & Accessories

A wide range of dolly sizes are available in order to meet specific measurement requirements from 8.2mm (0.32") to 70mm (2.76") in diameter. The test head chosen determines both the size of dollies that can be used and the gauge's adhesion range.

Certain test head and dolly size combinations require additional adaptors and/or support rings, as indicated in the tables below. A number of dolly cutting tools are also available.



20kN (4496lbf) Test Head Dollies & Accessories

Part Number					
Pack of 10	Pack of 100	Description ^a	Range	Adaptor	Support Ring
KT001910P007	KT001910P207	25.0mm (0.98") Dolly	0 - 40MPa (5800psi)	KT001910P407*	-
KT001910P012	KT001910P212	50.0mm (2.00") Dolly	0 - 10MPa (1470psi)	KT001910P408*	KT001910P101*1 or KT001910P123*3
KT001910P018	KT001910P218	70.0mm (2.76") Dolly	0 - 5MPa (750psi)	KT001910P408*	KT001910P123*3
KT001910P016	KT001910P216	50x50mm (2x2") Dolly	0 - 8MPa (1160psi)	KT001910P408*	KT001910P123*3

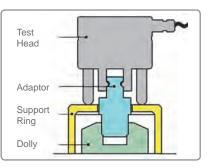
*Optional *Required

¹Standard - 50mm (1.97") ²Large - 70mm (2.76") ³Adjustable - for 50 x 50mm and 70mm dollies

^aAll dimensions given are the dolly diameter

Elcometer 1940/1941

Adhesion



Elcometer 1940/1941 PAT Adhesion Dollies & Accessories

Part Number					
Pack of 10	Pack of 100	Description ^a	Range	Adaptor	Support Ring
KT001910P007	KT001910P207	25.0mm (0.98") Dolly	0 - 80MPa (11800psi)	-	-
KT001910P012	KT001910P212	50.0mm (2.00") Dolly	0 - 20MPa (2950psi)	KT001910P409•	KT001910P101*1 or KT001910P123*3
KT001910P018	KT001910P218	70.0mm (2.76") Dolly	0 - 10MPa (1470psi)	KT001910P409*	KT001910P123*3
KT001910P016	KT001910P216	50x50mm (2x2") Dolly	0 - 16MPa (2320psi)	KT001910P409*	KT001910P123*3

^aAll dimensions given are the dolly diameter

Accessories			С	
		Suitable for use with		
Part Number	Description	Elcometer 1940 Elcometer 1941	Certificate^	
KT001910P501	Testing Head 6.3kN (1416lbf)	•	0	
KT001910P502	Testing Head 20.0kN (4496lbf)	٠	0	
KT001910P503	Testing Head 40.0kN (8992lbf)	٠	0	
KT001910P116	8.2mm (0.32") Diameter Dolly Cutting Tool	•		
KT001910P117	14.2mm (0.56") Diameter Dolly Cutting Tool	•		
KT001910P118	20.0mm (0.79") Diameter Dolly Cutting Tool	•		
KT001910P119	25.0mm (0.98") Diameter Dolly Cutting Tool	٠		
KT001910P120	28.2mm (1.11") Diameter Dolly Cutting Tool	•		
KT001910P122	50.0mm (2.00") Diameter Dolly Cutting Tool	٠		

^ Calibration Certificate is for specific main unit & test head combination

• Calibration Certificate available. To order as a separate item, add prefix QC to the Part Number (e.g. QCKT001910P501 is the certificate for model KT001910P501).

PAT*Handy*[™] Adhesion Tester

The Elcometer 1910 is an easy to use, lightweight Type VI hydraulic adhesion tester which applies an increasing level of pull off force to a dolly adhered to the surface under test simply by turning the handle.

The special test head has self adjusting legs, which ensure that the pull off force is applied perpendicular (90°) to the substrate - even on rough or uneven surfaces.

A wide range of dolly sizes is available in order to meet specific measurement requirements from 8.2mm (0.32") to 70mm (2.76") in diameter. Depending upon the size of the dolly and application, a dolly adaptor and support ring may be required. Square dollies are also available.

Elcometer 1910

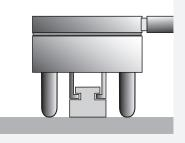


STANDARDS: ASTM D 4541, AS/NZS 1580.408.5, EN 13144, EN 24624, ISO 4624, ISO 16276-1, JIS K 5600-5-7, NF T30-062

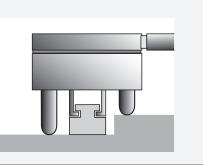
Technical Spec	ification	С
Part Number	Description	Certificate
K0001910M001	Elcometer 1910 PAT <i>Handy</i> ™ Adhesion Tester	٠
Packing List	Elcometer 1910 PAT <i>Handy</i> [™] Adhesion Tester, 6.3kN Head, crank handle driven pull mecha 5 x 20mm (0.79") diameter dollies, cutting tool for 20mm (0.79") diameter dollies, hydraulic of carry case with protective interior and calibration certificate	

Accessories					
Part Number					
Pack of 10	Pack of 100	Description ^a	Range	Adaptor	Support Ring
KT001910P004	KT001910P204	8.2mm (0.32") Dolly	0 -120MPa (17300psi)	KT001910P401*	KT001910P108*
KT001910P005	KT001910P205	14.2mm (0.56") Dolly	0 - 40MPa (5800psi)	-	KT001910P109*
KT001910P006	KT001910P206	20.0mm (0.79") Dolly	0 - 20MPa (2900psi)	-	KT001910P110*
KT001910P010	KT001910P210	28.2mm (1.11") Dolly	0 - 10MPa (1470psi)	-	KT001910P111*
KT001910P012	KT001910P212	50.0mm (2.00") Dolly	0 - 3.2MPa (460psi)	KT001910P406*	KT001910P101*1 or KT001910P123*3
KT001910P018	KT001910P218	70.0mm (2.76") Dolly	0 - 1.6MPa (240psi)	KT001910P406*	KT001910P123*3
KT001910P016	KT001910P216	50x50mm (2x2") Dolly	0 - 2.5MPa (370psi)	KT001910P406*	KT001910P123*3

PAT Handy[™] Adhesion Tester



The special test head has self adjusting legs, which ensure that the pull off force is applied perpendicular (90°) to the substrate - even on rough or uneven surfaces.



*Optional *Required ¹Standard - 50mm (1.97") ^aAll dimensions given are the dolly diameter

²Large - 70mm (2.76")

3Adjustable - for 50 x 50mm and 70mm dollies

Calibration Certificate supplied as standard.

Elcometer 106/6





STANDARDS: ASTM D 7234, BS 1881-207, DIN 1048-2, EN 1542, EN 12636

Coatings on Concrete Adhesion Tester

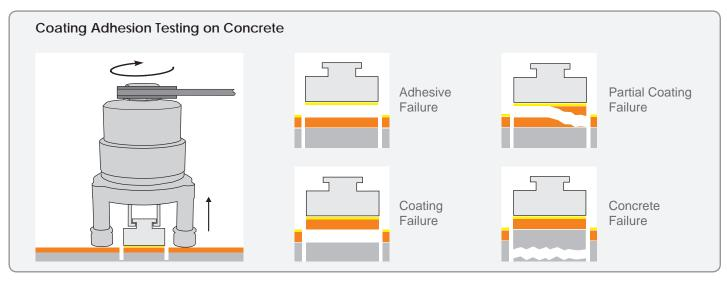
The Elcometer 106/6 Adhesion Tester has been specifically designed to measure coatings on concrete.

Operating in a similar way to the regular Elcometer 106 Adhesion Tester, the Elcometer 106/6 allows for a 50mm (2") diameter dolly for testing coatings on concrete.

• Fully portable and is supplied in a carry case - ideal for site tests

Technical Spec	ification	С
Part Number	Description	Certificate
F1066	Elcometer 106 Coatings on Concrete Adhesion Tester - Scale 6	0
Range	0 - 3.5MPa (N/mm²) 0 - 500psi	
Dimensions	505 x 370 x 120mm (19.9 x 14.6 x 4.7")	
Packing List	Elcometer 106/6 Coatings on Concrete Adhesion Tester, 5 x 50mm (2") dollies, support adhesive, ratchet spanner, carry case and operating instructions	ring, Araldite

Accessories			
T10618570	50mm (2") Diameter Dollies (Pack of 5)	T99912906	Araldite Epoxy Adhesive
KT001910P122	50.0mm (2.00") Diameter Dolly Cutting Tool		



O Calibration Certificate available. To order as a separate item, add prefix QC to the Part Number (e.g. QCF106----6 is the certificate for model F106----6).

Hydraulic Adhesion Testers

The Elcometer 108 Hydraulic Adhesion Tester is an extremely versatile Type III adhesion gauge which can be used for many adhesion requirements. Tests can be made on flat or curved (concave and convex) surfaces.

The Elcometer 108 is the ideal gauge for coatings on Tanks, Pipelines, etc.

- · Hand-Powered and portable
- Ideal for site work
- Reusable stainless steel dollies

Elcometer Digital Adhesion Gauge features:

- · Maximum hold displays the highest value reached
- Backlit display for dark areas
- Rubber protective casing
- Switchable Metric/Imperial

The Elcometer 108 can be used with convex and concave dollies, making this the gauge for adhesion of coatings on all pipelines including those with small diameter, tanks and other curved surfaces. There is a wide range of curved dollies available, each designed for a specific range of curvature.

Elcometer 108





STANDARDS: ASTM D 4541, ISO 16276-1, NF T30-606

Technical Spe	ecification		С
Part Number		Description	Certificate
UK 240V/EUR 220	V US 110V		
F1081D	F1081C	Elcometer 108/1 Hydraulic Adhesion Tester - Analogue Dial Gauge	0
F1082D	F1082C	Elcometer 108/2 Hydraulic Adhesion Tester - Digital Gauge	0
Analogue Instrur	nent Range	Operating: 0 - 18MPa (0 - 2600psi)	
Analogue Instrument Accuracy		±1MPa Metric Scale; 150psi (Imperial Scale)	
Digital Instrument Range		Operating: 0 - 18MPa (0 - 2600psi)	
Digital Instrumer	nt Accuracy	±3% or 60psi (whichever is the greater)	
Dolly Size	Outside Diameter	19.4mm (0.76")	
	Inside Diameter	3.7mm (0.15")	
	Area	284mm ² (0.44sq.inch)	
Packing List		Elcometer 108, ABS carry case, 5 flat dollies, 5 nylon plugs, MC1500 q adhesive, dolly cleaning tool, heating tongs	uick curing

Accessories	
T99911135	Cyanoacrylate Adhesive
T1089646-	Standard Flat Dolly 19.4mm (0.76")

Concave & Convex dollies are available upon request

• Calibration Certificate available. To order as a separate item, add prefix QC to the Part Number (e.g. QCF108---1B is the certificate for model F108---1B).

Elcometer 1970





PFCV - Portable Field Calibration Verification Unit

The Elcometer 1940 Portable Field Calibration Verification Units is for use with the Elcometer PAT[™], Elcometer 106 and the Elcometer 108 Adhesion Testers, this Portable Field Calibration Verification Unit is ideal for confirming your adhesion gauge calibration.

Connect the appropriate pull stub to the unit, pull your adhesion tester and compare the adhesion tester reading to the reading on the Portable Calibration Unit's Display.

Technical Specifica	tion
Part Number	Description
K0001970M001	Elcometer 1970 PFCV Unit
Calibration Range	0 - 17 MPa (5.3kN) on 20mm (0.79") diameter dolly
Accuracy	Within ±1% of full scale
Weight	2.4kg (5.3lb)
Accessories	
KT001970P001	Elcometer 106 Adaptor
KT001970P002	Elcometer 108 Adaptor

Cross Hatch Cutter

The Elcometer 107 Cross Hatch Cutter provides an instant assessment of the quality of the bond to the substrate. Due to its rugged construction this gauge is ideal for thin, thick or tough coatings on all surfaces. An ideal field or laboratory test.

- Robust design
- Large, non slip grip
- Ideal for thin, thick or hard coatings
- A quick change, four sided cutter allows adhesion testing on a wide range of coating thicknesses (1mm, 1.5mm, 2mm and 3mm)

The Elcometer 107 Cross Hatch Cutter is available as a Basic or Full Kit.

Elcometer 107



STANDARDS: AS 3894.9, AS 1580.408.4, ASTM D 3359-B, BS 3900-E6, ECCA T6, EN 13523-6, ISO 2409, ISO 16276-2, JIS K 5600-5-6, NF T30-038

Part Number	Description	Coating	Thickness	Certificate
F10713222-1	Elcometer 107 Basic Kit (6 x 1mm)	0 - 60µm	0 - 2.0mils	0
F10713348-6	Elcometer 107 Full Kit with ISO Tape (6 x 1mm)	0 - 60µm	-	0
F10713348-1	Elcometer 107 Full Kit with ASTM Tape (6 x 1mm)	0 - 50µm	0 - 2.0mils	0
F10713222-2	Elcometer 107 Basic Kit (11 x 1mm)	0 - 50µm	0 - 2.0mils	0
F10713348-2	Elcometer 107 Full Kit with ASTM Tape (11 x 1mm)	0 - 50µm	0 - 2.0mils	0
F10713222-3	Elcometer 107 Basic Kit (11 x 1.5mm)	-	-	0
F10713222-4	Elcometer 107 Basic Kit (6 x 2mm)	0 - 125µm	0 - 5.0mils	0
F10713348-9	Elcometer 107 Full Kit with ISO Tape (6 x 2mm)	0 - 120µm	-	0
F10713348-4	Elcometer 107 Full Kit with ASTM Tape (6 x 2mm)	50 - 125µm	2.0 - 5.0mils	0
F10713222-5	Elcometer 107 Basic Kit (6 x 3mm)	121 - 250µm	-	0
Packing List	Basic Kit: Robust handle, cutter, hexagonal wrench, (together with Classification of Adhesion Test Results Full Kit: Robust handle, cutter, hexagonal wrench, Adhesion Test Results chart), eye glass, brush and ac a plastic ABS carry case	chart) instructions (tog	ether with Clas	sification of
Accessories				С
		Met	hods	

Part Number	Description	ISO	ASTM	AS	Certificate
T99913700-1	6 x 1mm Four sided cutter blade	٠			0
T99913700-2	11 x 1mm Four sided cutter blade		•		0
T99913700-3	11 x 1.5mm Four sided cutter blade	٠			0
T99913700-4	6 x 2mm Four sided cutter blade	٠	•		0
T99913700-5	6 x 3mm Four sided cutter blade	٠			0
K0001539M001	Adhesive Tape (1 roll) ASTM D 3359		•		
K0001539M002	Adhesive Tape (1 roll) ISO 2409	•			
T9998894-	Adhesive Tape (2 rolls) ASTM D 3359		•		
T9999358-	Adhesive Tape (2 rolls) ISO 2409	٠			

• Calibration Certificate available. To order as a separate item, add prefix QC to the Part Number (e.g. QCT99913700-1 is the certificate for model T99913700-1).

С

Elcometer 1542



STANDARDS: AS 3894.9, AS 1580.408.4, ASTM D 3359-B, BS 3900-E6, ECCA T6, EN 13523-6, ISO 2409, ISO 16276-2, JIS K 5600-5-6, NF T30-038

Technical Specification

Cross Hatch Adhesion Tester

The Elcometer 1542 Cross Hatch Adhesion Tester is a simple but effective method for determining the adhesion of coatings. The instrument is ideal for coatings on flat surfaces and is available with one of three different spacings;

- 1mm spacing for coating thickness < 60µm (2.4mils)
- 2mm spacing for coating thickness < 125µm (5.0mils)
- 3mm spacing for coating thickness < 250µm (9.8mils)

Each gauge can be supplied separately or combined in a kit with a standardised brush and x10 magnifier.

- Efficient cross hatch cutter with 8 cutting faces
- Anodised aluminium handle with a wheel for stable operation, ideal for test panels
- Supplied with an adjustment gauge for accurate positioning of the cutter face

Part Number	Description	Coating Thickness		Certificate
K0001542M001	Elcometer 1542 Cross Hatch Adhesion Tester (6 x 1mm) ¹	0 - 60µm	0 - 2.4mils	0
K0001542M002	Elcometer 1542 Cross Hatch Adhesion Tester (6 x 2mm) ²	50 - 125µm	2.0 - 5.0mils	0
K0001542M003	Elcometer 1542 Cross Hatch Adhesion Tester (6 x 3mm) ³	121 - 250µm	4.8 - 9.8mils	0
K0001542M201	Elcometer 1542 Cross Hatch Adhesive Kit (6 x 1mm) ¹	0 - 60µm	0 - 2.4mils	0
K0001542M202	Elcometer 1542 Cross Hatch Adhesive Kit (6 x 2mm) ²	50 - 125µm	2.0 - 5.0mils	0
K0001542M203	Elcometer 1542 Cross Hatch Adhesive Kit (6 x 3mm) ³	121 - 250µm	4.8 - 9.8mils	0
K0001542M204	Elcometer 1542 Cross Cut Kit including 3 Cross Hatch Cutters ²			0
Weight	200g (0.44lb)			
Dimensions	150 x 25 x 35mm (6 x 1 x 1.25")			
Packing List	Cross Hatch Cutter, adjustment gauge for setting cutting blades, he carry case and operating instructions	exagonal wrend	ch, brush, magn	ifying glass,

Accessories

			Methods		
Part Number	Description	ISO	ASTM	AS	Certificate
KT001542P001	6 x 1mm Cross Hatch Wheel	•	•		0
KT001542P002	6 x 2mm Cross Hatch Wheel	•	•	٠	0
KT001542P003	6 x 3mm Cross Hatch Wheel	•			0
KT001542F006	Cutter Angle Adjustment Gauge				
K0001539M002	ISO 2409 Adhesive Tape (1 roll)				
T9999358-	ISO 2409 Adhesive Tape (2 rolls)				
K0001539M001	ASTM D3359 Adhesive Tape (1 roll)				
T9998894-	ASTM D3359 Adhesive Tape (2 rolls)				
T10713357	Cross Cut DIN Brush				
KT001546N002	Magnifier (x10)				

• Calibration Certificate available. To order as a separate item, add prefix QC to the Part Number (e.g. QCKT001542P002 is the certificate for model KT001542P002).

Cross Cut Tester

The Elcometer 1540 is a simple instrument for quickly determining the adhesion of a large variety of paints up to $50\mu m$ (2 mils) thickness.

Made from steel, it has 11 tapered teeth with 1mm spacing. Two sets of lines are cut at right angles to obtain a pattern of 100 squares.

Results are determined by the table below.

Elcometer 1540



Technical Spec	ification	С
Part Number	Description	Certificate
K0001540M001	Elcometer 1540 Cross Cut Tester (11 x 1mm)	0

Classification	of Cross Hatch Test Results		
Surface	Typical description of result	ISO	ASTM
	The edges of the cuts are completely smooth, none of the squares of the lattice is detached.	0	5B
	Detachment of small flakes of the coating at the intersections of the cuts. A cross cut area not significantly greater than 5%, is affected.	1	4B
	The coating has flaked along the edges and/or at the intersections of the cuts. A cross cut area significantly greater than 5%, but not significantly greater than 15%, is affected.	2	3B
	The coating has flaked along the edges of the cuts partly or wholly in large ribbons, and/or it has flaked partly or wholly on different parts of the squares. A cross cut area significantly greater than 15%, but not significantly greater than 35%, is affected.	3	2B
	The coating has flaked along the edges of the cuts in large ribbons and/or some squares have detached partly or wholly. A cross cut area significantly greater than 35%, but not significantly greater than 65%, is affected.	4	1B
	Any degree of flaking that cannot be classified even by classification 4 (1B).	5	0B

Images and descriptions based on information published in ISO2409 and ASTM D 3559-B

• Calibration Certificate available. To order as a separate item, add prefix QC to the Part Number (e.g. QCK0001540M001 is the certificate for model K0001540M001).

elcometer inspection equipment

ELCOMETER 280 PULSED HOLIDAY DETECTOR

Making pulsed DC holiday detection safer, easier and more reliable

Rugged, shockproof and water resistant, the Elcometer range of DC, Pulsed DC, and Low Voltage Holiday Detectors are designed to meet the most exacting specifications. Ergonomic features and interchangeable probes make Elcometer's range the most versatile in the industry.

Pinhold Detection



The Elcometer 270 sets the standard for wet sponge detectors - high quality, low voltage detectors with a range of accessories to meet your requirements.

tion DC Holiday Detection



The Elcometer 266 High Voltage DC holiday detector's menu allows access to every major International Standard and automatically sets the required parameters.

Pulsed Holiday Detection



The new Elcometer 280 Pulsed DC holiday detector with three grounding options makes pipeline inspection faster and safer than ever before.



Elcometer offers a wide range of versatile accessories designed to meet every application and adaptors to work with your current brushes and probes.

See page 222

See page 224

See page 232



Pinhole & Porosity

Premature corrosion of a substrate is usually due to a coating failure. A major cause is the presence of flaws in the finished coating.

Collectively referred to as porosity, the main types of flaws are:

Runs & Sags: Coatings move under gravity leaving a thin dry film.

Cissing: When a coating does not re-flow to cover the voids generated by air bubbles being released from the surface of a coating.

Cratering: If the substrate is wet or the coating has poor flow characteristics, voids are created in the coating.

Pinholes: Caused by air entrapment which is then released from the surface, or by the entrapment of particulates (dust, sand etc.) which do not stay in place.

Over Coating: If too much coating is applied, as it cures internal stresses of the coating can cause it to crack.

Under Coating: Un-coated areas, or where the coating flows away from edges or corners of a substrate or welds. Insufficient coating over a rough surface profile may also leave the peaks of the profile exposed.

There are, essentially, three flaw detection methods in our range:

Wet Sponge Technique: A low voltage is applied to a moist sponge. When the sponge moves over a coating flaw, liquid penetrates to the substrate and completes an electrical circuit, setting off the alarm. The wet sponge technique is suitable for measuring insulating coatings less than 500µm (20mils) on conductive substrates, and is ideal for powder coatings and other coatings where the user does not wish to damage the coating.

High Voltage Technique: The high voltage, or porosity technique, can be used to test coatings up to 25mm (1") thick and is ideal for inspecting pipelines and other protective coatings. Coatings on concrete can also be tested using this method.

A power supply generates a high voltage DC or pulsed DC to a probe. As the probe passes over a flaw, a spark at the contact point sets off the alarm. This technique is suitable for locating the types of flaws described above, although care is required on thin coatings.

UV Pinhole Detection: UV light can be used as a low cost, quick method of detecting pinholes in coatings. A base coat containing a UV fluorescing additive is applied. When the UV flashlight shines on the coating, areas where the base coat is not covered fluoresce, identifying the location of the pinhole.

Pinhole & Porosity

elcometer


Elcometer 270

STANDARDS:

AS 3894.2, ASTM D 5162-A, ASTM G6, ASTM G62-A, BS 7793-2, ISO 8289-A, ISO 14654, JIS K 6766, NACE RP 0188, NACE SP 0188, NACE TM0384

Pinhole Detector

The Elcometer 270 range utilises the wet sponge technique and sets the standard for wet sponge detectors - high quality, low voltage detectors with a wide range of accessories to meet your requirements.



Pinhole & Porosity

Pinhole Detector

Elcometer 270

Accessories					
	Standard wand A universal flat sponge to suit almost all applications Spare flat sponge set Pack of 3 sponges; 150 x 60 x 25mm (6 x 2.3 x 1")	T27016867 T27018050	1	Roller sponge wand Ideal for large flat surface inspection Spare roller sponge	T27016960 T27018051
	Separate wand adaptor with belt clip - converts the gauge into a separate pinhole detector Telescopic wand adaptor with belt clip - extends to 1m(39"), ideal for floors or high areas	T27016999 T27016998		Extension piece 420mm (16.5") extensions to expand operators reach Additional extension pieces can be connected to each other	T27016965
	Pinhole Inspector's Kit The complete pinhole detection kit. Each kit is supplied with: 1 x separate wand handle & lead 1 x roller wand 1 x 10m (32') signal return cable 2 x extension pieces, 1 x telescopic extension	T27018191	65	Return cable - 4m (13') supplied as standard, complete with crocodile clip and plug Return cable - 10m (32') supplied on a drum, complete with clip and connection plug	T99916954 T99916996
	1 x belt clip 1 x belt clip 1 x bottle of wetting agent 3 x AA batteries 1 x spare flat sponge 1 x spare roller sponge The kit does not include the main			Wetting agent 50ml (1.7floz) bottle - helps aid the fast detection of pinholes. Just add to the water used to dampen the sponge	T27018024

Technical	Specification
1001111001	opocilication

instrument; just add the model

number to the order

Model		Elcometer 270/3	Elcometer 270/4	
Part Number		D2703	D2704	
Voltage		9V and 90V	9V, 67.5V and 90V	
Maximum Measurem	ent Range	500µm (20mils)	500µm (20mils)	
Sensitivity		9V: 90kΩ ±5% 90V: 400kΩ ±5%	9V: 90kΩ ±5% 67.5V: 125kΩ ±5% 90V: 400kΩ ±5%	
Battery Life (continuous use)		9V: up to 200 hours 90V: up to 80 hours	9V: up to 200 hours 67.5V: up to 100 hours 90V: up to 80 hours	
Certificate		0	0	
Battery Type	3 x AA (LR1600) (NiMH rechargea	1.5V alkaline able batteries can also be used, battery life	will be reduced by up to 75%)	
Accuracy of Setting	±5%			
Dimensions	Without wand	210 x 42 x 37mm (8.3 x 1.7 x 1.5")		
	Standard wand	175mm (6.9") long (including sponge)		
Weight	610g (21oz) inclu	including wand, cable and batteries		
Packing List		ble Detector, standard wand and flat sponge, 4m (13' 2") return lead with crocodile clip, 3 x AA 600) batteries and operating instructions		

• Calibration Certificate available. To order as a separate item, add prefix QC to the Part Number (e.g. QCD270----3 is the certificate for model D270----3).

С

Pinhole & Porosity

elcometer

Elcometer 280

STANDARDS: AS 3894.1, ANSI/AWWA C203, ANSI/AWWA C214, ASTM D4787, ASTM D5162, ISO 29601, JIS G 3491, JIS G 3492, NACE RP0274, NACE SP0188, NACE SP0490, NACE TM0186, NACE TM0384

Pulsed DC Holiday Detector

The Elcometer 280 is a 'stick type' holiday detector which has been designed to make pulsed DC high voltage holiday detection safer, easier and more reliable than ever before.

Using state of the art electronics, the Elcometer 280 allows users to inspect coatings - without connecting the earth return lead to the component substrate - ideal for inspecting large surfaces and pipelines.

Flashing display, bright LED and a user adjustable volume alarm indicates detection of a holiday

0.5 - 35kV range (user selectable) for detecting porosity in coatings up to 25mm (1") thick

Safety trigger integrated inside the handle cuts power if released

Rugged, shock proof and water resistant design to ensure long life even in harsh environments

> Balanced, ergonomic design, complete with shoulder strap allows long periods of continuous use

www.elcometer.com -

Pinhole & Porosity

Pulsed DC Holiday Detector

Elcometer 280

A wide range of interchangeable probe accessories available - compatible with all Elcometer holiday detectors

Ideal for testing clean, damp, dirty or slightly conductive coatings

Voltage calculator automatically sets the correct voltage from your coating thickness value

Internal jeep tester ensures that the selected voltage equals the test voltage

The Elcometer 280 uses the high voltage pulsed DC technique to detect holidays in coatings - even if the coating is damp, dirty or slightly conductive.

From the two stage safety switch, bright LED's and screen icons signifying when the high voltage is on, to the extended ribbing to protect the user from spark creep, the Elcometer 280 sets the standard for high voltage measurement safety.

Using the wide range of probe accessories users can detect porosity/holidays in coatings up to 25mm (1") thick.

Rugged, shockproof and water resistant, each unit is designed for use even in the harshest of environments.

Pinhole & Porosity

elcometer



* the battery life is dependant on selected voltage and load applied - see Technical Specification for more information

Pulsed DC Holiday Detector

Elcometer 280

Technical Specification				С
Description		Model S	Model T	Certifcate
Elcometer 280 Pulsed DC Holiday	y Detector	D280-S	D280-T	0
Elcometer 280 Pulsed DC Holiday	y Detector Inspection Kit	D280-S-KIT	D280-T-KIT	0
Rugged, Shockproof & Water Res	sistant			
Integrated Safety Trigger Switch				
Quick Release Battery Pack				
Internal Jeep Tester				
Integrated Voltage Calculator				
Pulsed DC High Voltage Range	0.5kV - 35kV			
Voltage Adjustment	User adjustable: 0.5 - 1kV:	10 Volt steps, 1 - 35kV: 100	V steps	
High Voltage Output Accuracy	$\pm 5\%$ or $\pm 50V$ below 1000 V	′olts		
Pulse Repetition Rate	~30Hz			
Operating Temperature	0°C to 50°C (32°F to 120°F	·)		
Power Supply	Rechargeable lithium ion ba	attery, fully charged within 4	hours	
Typical Battery Life	12" (DN305) Rolling Spring	on selected voltage and loa : 30 hours at 10kV; 12 hours g: 22 hours at 10kV; 8 hou	s at 35kV	
Instrument Case Dimensions	PC ABS case; (I x w x h): 6	03 x 219 x 193mm (23.7 x 8	8.6 x 7.6")	
Weight (no probes attached)	3.0kg (6.6lb) - including ba	ttery pack		
Packing List	mains cables (UK, EUR an Elcometer 280 Pulsed DC Gauge (Model S or T), 5m T), battery charger with ma (supplied with Model T only	Holiday Detector (16') trailing signal return le d US), shoulder strap and o Holiday Detector Inspecti (16') trailing signal return lea ins cables (UK, EUR & US),), 250mm (9.8") probe exter ght weight, rugged, wheeled	perating instructions ion Kit ad, battery pack (2 supplied stainless steel rolling sprin nsion shaft, shoulder strap	d with Model ng holder and operating

Accessories	
Light weight, rugged, wheeled transit case - ideal for gauge transportation, with additional space to house up to 20m (66') of phosphor bronze or 6m (30') of stainless steel rolling spring	T28022769
Grounding mats are ideal for testing on un-grounded pipes. The conductive rubber mat is wrapped and connected to both the grounding pin (supplied separately) and the signal return lead.	d around the coated pipe
750mm (29.5") long - for pipe diameters up to 9" (NPS)/ 229mm (DN)	T28022637-1
1500mm (59") long - for pipe diameters up to 18" (NPS)/ 457mm (DN)	T28022637-2
2500mm (98.5") long - for pipe diameters up to 30" (NPS)/ 762mm (DN)	T28022637-3
3500mm (137.5") long - for pipe diameters up to 42" (NPS)/ 1067mm (DN)	T28022637-4
Grounding pin; 60cm (23.5") long x 0.2cm (0.75") diameter	T28022748
Trailing signal return lead, 5m (16')	T28022622
10m (32') earth lead, clips each end (for use with the grounding mat)	T28022749
10m (32') earth lead, clip / Elcometer 280 connector (for use with the grounding mat)	T28022750

For a full range of rolling springs, rubber or wire brush probes and other accessories see pages 232 - 236



• Calibration Certificate available. To order as a separate item, add prefix QC to the Part Number (e.g. QCD280-S-KIT is the certificate for model D280-S-KIT).

Pinhole & Porosity

elcometer

Elcometer 266

Holiday Detector

The Elcometer 266 revolutionises High Voltage DC testing of coatings porosity detection making it safer, easier and more reliable than ever before.

ANSI/AWWA C213, AS 3894.1, ASTM C 536, ASTM C 537, ASTM D 4787, ASTM D 5162-B, ASTM G 62-B, BS1344-11, DIN 55670, EN 14430, ISO 2746, ISO 29601, JIS K 6766, NACE RP0274, NACE RP0188, NACE RP0190, NACE RP0490, NACE SP0188, NACE SP0490

STANDARDS:

Voltage calculator automatically sets the correct voltage from your coating thickness value

A wide range of probe brushes and rolling springs available

Adjustable Voltage: 0.5kV - 1kV in 50V steps 1kV to 30kV in 100V steps

KICZ

To change maximum voltage range, select a different handle; 5kV, 15kV or 30kV DC

Visual and audible holiday alarms Bright LEDs on the handle, as well as a loud buzzer, clearly indicate when a holiday is detected

> Internal Voltmeter/Jeep tester ensures that the test voltage equals the selected voltage

Dual safety switch on handle to avoid accidental switch on

Pinhole & Porosity

Elcometer 266

Key Features



Interchangeable DC probe handles

Part Number T26620033-1 T26620033-2 T26620033-3 Description DC5 (0 - 5kV) DC15 (0 - 15kV) DC30 (0 - 30kV)



Testing has never been safer Ribbing provides additional user protection - specifically designed to meet EN 61010



Removeable, quick charge batteries Fully charge the battery pack in 4 hours, within the gauge or separately, for up to 40 hours of continuous testing.

Part Number T99923482 Description Rechargeable lithium ion battery pack



Second hand grip is available

Integrated voltage calculator

programme the correct voltage

Enter the test standard & the coating

thickness then the gauge will automatically

Ideal for testing pipes and tank floors with 2 hands - without compromising safety

Part Number T26620081 Description Second Hand Grip

С

Universal probe adaptors

Enables the Elcometer 266 to work with all major holiday detector's accessories For the complete range of adaptors see page 232

Description	Part Number			Certificate
Elcometer 266*	D2664			0
High Voltage Output Accuracy	±5% or ±50V below 100	0 Volts		
Operating Temperature	0°C to 50°C (32°F to 12	0°F)		
Power Supply	Rechargeable lithium io	n battery pack, fully charg	ged within 4 hours	
Measured Current Flow Accuracy	±5% of full scale ;	0 - 100µA maximum O	utput Current	
Typical Battery Life - Backlight Off (On)	DC5: 40 (20) hours	DC15: 20 (15) hours	DC30: 10 (8) hours	6
Instrument Case Dimensions	Waterproof, ABS case;	520 x 370 x 125mm (20).5 x 14.5 x 5")	
Weight	Base unit (including bat	tery pack): 1.2kg (2.7lb)	Handle: 0.6kg (1.3lb)	
Packing List	high voltage handle, 10	lay Detector, lithium batte m (32') signal return lead, S), band brush, shoulder ns	battery charger with	3 mains

*The Elcometer 266 does not include the probe handle; please select the required handle from the list below

Probe Handles				С
	DC5 (0 - 5kV)	DC15 (0 - 15kV)	DC30 (0 - 30kV)	Certificate
Elcometer 266 Probe Handle (Voltage)*	T26620033-1	T26620033-2	T26620033-3	0
Second Hand Grip	T26620081			

For a full range of rolling springs, rubber or wire brush probes and other accessories see pages 232 - 236



O Calibration Certificate available. To order as a separate item, add prefix QC to the Part Number (e.g. QCD266----4 is the certificate for model D266----4).

Pinhole & Porosity

elcometer

Elcometer 236

STANDARDS:

ANSI/AWWA C213, AS 3894.1, ASTM C 536, ASTM C 537, ASTM D 4787, ASTM D 5162-B, ASTM G 62-B, BS1344-11, DIN 55670, EN 14430, ISO 2746, ISO 29601, JIS K 6766, NACE RP0274, NACE RP0188, NACE RP0190, NACE RP0490, NACE SP0188, NACE SP0490

Holiday Detector

The Elcometer 236 Holiday Detector provides high voltage porosity testing to detect pits, flaws, holes, etc. in a wide variety of non-metallic coatings.

available for hard to reach areas

Elcometer 236

Holiday Detector

Standard and telescopic handles

Available in 2 versions; 15 and 30kV; fully adjustable in 100 Volt steps

Adjustable sensitivity allows use on partially conductive surfaces

Integrated neon bulb in the handle, together with buzzer indicate when a holiday has been located

A wide range of probe brushes and springs available

Holiday Detector

The Elcometer 236 provides the user with complete control of voltage and sensitivity settings and is available in 2 versions, 15kV and 30kV.

Each unit is supplied in a convenient carry case which also holds the probe handle and an additional (optional) external re-chargeable battery pack which doubles the testing time available.

Due to it's unique design, the probe handle can be replaced with a telescopic probe handle - extending the measurement reach up to almost 4m (13'), ideal for testing on large structures.

Elcometer 236



Technical Specification

	Elcometer 236 15kV Holiday Detector	Elcometer 236 30kV Holiday Detector
Part Number	D23615KV	D23630KV
Voltage Output	0.5 - 15kV in 100V steps	0.5 - 30kV in 100V steps
Display Resolution	0.01kV	0.1kV
Approximate Thickness Range	0 - 3.75mm (0 - 150mils)	0 - 7.5mm (0 - 300mils)
Certificate	0	0
Alarms	Audible & Visual	
Power Supply	NiMH 12V internal rechargeable battery	
Battery Life (approximate)	10/12 hours continuous use, 20/24 hour	s with the optional external battery pack
Dimensions	200 x 170 x 70mm (6 x 7 x 3")	
Weight	2.8kg (6lb 3oz)	
Packing List		pand brush probe, 2m (79") & 10m (394") r with 3 mains cables (UK, EUR and US), structions
Accessories		
T23622790-1	Telescopic probe handle, 600 - 1200mm	(24 - 47")

T23622790-2	Telescopic probe handle, 1800 - 3600mm (71 - 142")	
T236139031	2m (6.5') earth signal return lead	
T236139032	10m (32') earth signal return lead	
T23615550	External battery pack	

For a full range of rolling springs, rubber or wire brush probes and other accessories see pages 232 - 236



• Calibration Certificate available. To order as a separate item, add prefix QC to the Part Number (e.g. QCD236--15KV is the certificate for model D236--15KV).

Elcometer 236, 266 & 280 Accessories for all High Voltage Holiday Detectors

batteries, C		h Signal Return Leads			
	Part Number	Description		mpatible v	
			Elcometer 236	Elcometer 266	Elcometer 280
	T23615550	External rechargeable battery pack			
	T23613907	Battery charger & mains lead (UK 240V)			
· ····	T23613908	Battery charger & mains lead (EU 220V)			
æ	T23613909	Battery charger & mains lead (US 110V)			
	T99923482	Rechargeable lithium ion battery pack			
	T99919999A	Battery charger & mains lead (UK 240V)			-
	T99919999B	Battery charger & mains lead (EU 220V)			
	T99919999C	Battery charger & mains lead (US 110V)			
	T236139031	Earth signal return lead, 2m (6.5')			
	T236139032	Earth signal return lead, 10m (32')			
	T99916954	Earth signal return lead, 4m (13')			
	T99916996	Earth signal return lead, 10m (32')			
	T28022750	10m (32') earth lead, clip / Elcometer 280 connector			
	T28022622	Trailing signal return lead, 5m (16')			
Telescopic	Probes, Probe	Extension Rods			
	T23622790-1	Telescopic probe handle, 0.6 - 1.20m (24 - 47")			
12					

	123622790-1	Telescopic probe handle, 0.6 - 1.20m (24 - 47")		
	T23622790-2	Telescopic probe handle, 1.8 - 3.60m (71 - 142")		
	T99919988-3	Probe extension piece, 250mm (9.8")		
	T99919988-1	Probe extension piece, 500mm (20")		
al a	T99919988-2	Probe extension piece, 1000mm (39")		

Accessory Adaptors Allowing other manufacturer's accessories to fit Elcometer models



T99920084	Adaptor for models: AP, APS, AP/S1, AP/S2, AP/W, 10/20, 14/20,10, 20 & 20S			
T99920083	Adaptor for models: P20, P40, P60, 780, 785 & 790			
T99920252	Adaptor for models: PHD 1-20 & PHD 2-40		-	
T99922747	Adaptor for models: 4S, 4.0, 8.0, 35			
T99920082	Adaptor for current range to fit old accessories			
T99922768	Adaptor for Elcometer 136 and older 236 models			
-	T99920083 T99920252 T99922747 T99920082	14/20,10, 20 & 20S T99920083 Adaptor for models: P20, P40, P60, 780, 785 & 790 T99920252 Adaptor for models: PHD 1-20 & PHD 2-40 T99922747 Adaptor for models: 4S, 4.0, 8.0, 35 T99920082 Adaptor for current range to fit old accessories	14/20,10, 20 & 20S Image: Comparison of the comparison o	14/20,10, 20 & 20S Image: Comparison of the comparison o

Accessories for all Elcometer High Voltage Holiday Detectors

Elcometer 236, 266 & 280

Wire Brush P	robes, band b	rush, flat brush, internal and external pipe br	ush prol	oes			
	Part Number	Description			Со	mpatible v	vith
					Elcometer 236	Elcometer 266	Elcometer 280
	T99919975	Band brush probe					
1	T99922751	Phosphor bronze brush probe					
C.			Anch	0			
	T99920022-1	Right angled wire brush probe	0.25m	9.8"			
	T99920022-2	Right angled wire brush probe	0.50m	19.7"			
	T99920022-3	Right angled wire brush probe	1.00m	39"			
	T99926621	Spare wire brush electrode	0.25m	9.8"			
	T99926622	Spare wire brush electrode	0.50m	19.7"			
	T99926623	Spare wire brush electrode	1.00m	39"			
			Diáme	tro			
X	T99920071-1	Internal circular wire pipe brush probe	38mm	1.5"			
	T99920071-2	Internal circular wire pipe brush probe	51mm	2.0"			
C.S.	T99920071-3	Internal circular wire pipe brush probe	64mm	2.5"			
	T99920071-4	Internal circular wire pipe brush probe	76mm	3.0"			
	T99920071-5	Internal circular wire pipe brush probe	89mm	3.5"			
	T99920071-6	Internal circular wire pipe brush probe	102mm	4.0"			
	T99920071-7	Internal circular wire pipe brush probe	114mm	4.5"			
	T99920071-8	Internal circular wire pipe brush probe	127mm	5.0"			
	T99920071-9	Internal circular wire pipe brush probe	152mm	6.0"			
	T99920071-10	Internal circular wire pipe brush probe	203mm	8.0"			
	T99920071-11	Internal circular wire pipe brush probe	254mm	10"			
	T99920071-12	Internal circular wire pipe brush probe	305mm	12"			
	T9993766-	Spare circular wire brush electrode	38mm	1.5"			
	T9993767-	Spare circular wire brush electrode	51mm	2.0"			
	T9993768-	Spare circular wire brush electrode	64mm	2.5"			
	T9993769-	Spare circular wire brush electrode	76mm	3.0"			
	T9993770-	Spare circular wire brush electrode	89mm	3.5"			
	T9993771-	Spare circular wire brush electrode	102mm	4.0"			
	T9993772-	Spare circular wire brush electrode	114mm	4.5"			
	T9993773-	Spare circular wire brush electrode	127mm	5.0"			
	T9993774-	Spare circular wire brush electrode	152mm	6.0"			
	T9993775-	Spare circular wire brush electrode	203mm	8.0"	-	-	
	T9993776-	Spare circular wire brush electrode	254mm	10"			
	T9993777-	Spare circular wire brush electrode	305mm	12"		-	

Elcometer 236, 266 & 280 Accessories for all High Voltage Holiday Detectors

Wire Brush P	robes, band b	rush, flat brush, internal and exter	mal pipe brush p	probes			
	Part Number	Description			Сс	mpatible v	vith
1					Elcometer 236	Elcometer 266	Elcometer 280
Call	T99922752	'C-type' wire brush holder [†] (order C-type brush from the list below)					
	T99922907	'C-type' wire brush support handle*					
			Outside Diamet	er (OD)			
			DN	NPS			
	T99922745-1	External 'C-type' wire brush	150 - 250mm	6 - 9"			
	T99922745-2	External 'C-type' wire brush	250 - 350mm	9 - 12"			
	T99922745-3	External 'C-type' wire brush	350 - 450mm	12 - 16"			
	T99922745-4	External 'C-type' wire brush	450 - 550mm	16 - 20"			
	T99922745-5	External 'C-type' wire brush	550 - 650mm	20 - 24"			
	T99922745-6	External 'C-type' wire brush	650 - 750mm	24 - 28"			
	T99922745-7	External 'C-type' wire brush	750 - 850mm	28 - 32"			
	T99922745-8	External 'C-type' wire brush	850 - 950mm	32 - 36"			
	T99922745-9	External 'C-type' wire brush	950 - 1050mm	36 - 40"			
	T99922745-10	External 'C-type' wire brush	1050 - 1150mm	40 - 44"			
	+ Wire brush holde	er supplied separately (T99922752)					

† Wire brush holder supplied separately (T99922752)
 * Wire brush support handle ideal for two handed use or second person for large diameters

Conductive Rubber Probes

		Widt	h		
T99920022-11	Right angled rubber probe	250mm	9.8"		
T99920022-12	Right angled rubber probe	500mm	19.7"		
T99920022-13	Right angled rubber probe	1000mm	39"		
	Right angled rubber probe	1400mm	55"		
T99926731	Spare rubber electrode	250mm	9.8"		
T99926732	Spare rubber electrode	500mm	19.7"		
T99926733	Spare rubber electrode	1000mm	39"		
T99926734	Spare rubber electrode	1400mm	55"		

Rolling Springs Holders

T99920086	Phosphor bronze rolling spring holder Order the relevant phosphor bronze spring(s) from the list on pages 235 - 236	•	•
T99922746	Stainless steel rolling spring holder Order the relevant stainless spring(s) from the list on pages 235 - 236		

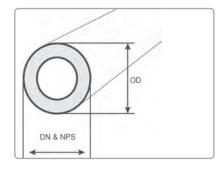
Accessories for all Elcometer High Voltage Holiday Detectors

Elcometer 236, 266 & 280

Rolling Springs Available in phosphor bronze or stainless steel

Each spring is supplied with an easy-release coupling piece, allowing users to quickly connect and disconnect the rolling spring at stanchions, pillars, etc.

Please note that rolling springs are not supplied with a spring holder. Please order the appropriate rolling spring holder separately.







Rolling springs are available in 2 versions, phosphor bronze round spring and 304 stainless steel box section spring. The 19mm (0.75") diameter phosphor bronze springs are almost 3 times lighter than the 34mm (1.33") diameter stainless steel springs.

Rolling Spring Dimensions		Nominal Pipe Size		Pipe Outside Diameter (OD)				
Part Number		DN	NPS	millimete	ers (mm)	inches (")		
Phosphor Bronze	Stainless Steel	(mm)	(inches)	min OD	max OD	min OD	max OD	
T99920438-15A T99920438-15B	-	40	1.5	48 54	54 60	1.9 2.1	2.1 2.4	
T99920438-20A T99920438-20B	-	50	2.0	60 66	66 73	2.4 2.6	2.6 2.9	
T99920438-25A T99920438-25B	T99922744-25A T99922744-25B	65	2.5	73 80	80 88	2.9 3.1	3.1 3.5	
T99920438-30A T99920438-30B	T99922744-30A T99922744-30B	80	3.0	88 95	95 100	3.5 3.7	3.7 3.9	
T99920438-35A T99920438-35B	T99922744-35A T99922744-35B	90	3.5	100 108	108 114	3.9 4.3	4.3 4.5	
T99920438-40A	T99922744-40A	100	4.0	114	125	4.5	4.9	
T99920438-45A T99920438-45B	T99922744-45A T99922744-45B	114	4.5	125 136	136 141	4.9 5.4	5.4 5.6	
T99920438-50A T99920438-50B	T99922744-50A T99922744-50B	125	5.0	141 155	155 168	5.6 6.1	6.1 6.6	
T99920438-60A T99920438-60B	T99922744-60A T99922744-60B	152	6.0	168 180	180 193	6.6 7.1	7.1 7.6	
T99920438-70A T99920438-70B	T99922744-70A T99922744-70B	178	7.0	193 213	213 219	7.6 8.4	8.4 8.6	
T99920438-80A	T99922744-80A	203	8.0	219	240	8.6	9.4	
T99920438-90A	T99922744-90A	229	9.0	240	264	9.4	10.4	
T99920438-100A	T99922744-100A	254	10.0	264	290	10.4	11.4	
T99920438-110A	T99922744-110A	279	11.0	290	320	11.4	12.6	
T99920438-120A	T99922744-120A	305	12.0	320	350	12.6	13.8	
T99920438-140A T99920438-140B	T99922744-140A T99922744-140B	356	14.0	350 375	375 400	13.8 14.8	14.8 15.7	

Elcometer 236, 266 & 280 Accessories for all High Voltage Holiday Detectors

Rolling Springs Available in phosphor bronze or stainless steel





Rolling springs are available in 2 versions, phosphor bronze round spring and 304 stainless steel box section spring. The 19mm (0.75") diameter phosphor bronze springs are almost 3 times lighter than the 34mm (1.33") diameter stainless steel springs.

Rolling Spring Dimensions		Nominal Pipe Size		Pipe Outside Diameter (OD)				
Part Number		DN	NPS	millimete	ers (mm)	inche	es (")	
Phosphor Bronze	Stainless Steel	(mm)	(inches)	min OD	max OD	min OD	max OD	
T99920438-160A T99920438-160B	T99922744-160A T99922744-160B	406	16.0	400 435	435 450	15.7 17.1	17.1 17.7	
T99920438-180A	T99922744-180A	457	18.0	450	500	17.7	19.7	
T99920438-200A	T99922744-200A	508	20.0	500	550	19.7	21.7	
T99920438-220A	T99922744-220A	559	22.0	550	600	21.7	23.6	
T99920438-240A	T99922744-240A	610	24.0	600	650	23.6	25.6	
T99920438-260A	T99922744-260A	660	26.0	650	700	25.6	27.6	
T99920438-280A	T99922744-280A	711	28.0	700	750	27.6	29.5	
T99920438-300A	T99922744-300A	762	30.0	750	810	29.5	31.9	
T99920438-320A	T99922744-320A	813	32.0	810	860	31.9	33.9	
T99920438-340A	T99922744-340A	864	34.0	860	910	33.9	35.8	
T99920438-360A	T99922744-360A	914	36.0	910	960	35.8	37.8	
T99920438-380A	T99922744-380A	965	38.0	960	1010	37.8	39.8	
T99920438-400A	T99922744-400A	1016	40.0	1010	1060	39.8	41.7	
T99920438-420A	T99922744-420A	1067	42.0	1060	1110	41.7	43.7	
T99920438-440A	T99922744-440A	1118	44.0	1110	1160	43.7	45.7	
T99920438-460A	T99922744-460A	1168	46.0	1160	1210	45.7	47.6	
T99920438-480A	T99922744-480A	1219	48.0	1210	1270	47.6	50.0	
T99920438-500A	T99922744-500A	1270	50.0	1270	1320	50.0	52.0	
T99920438-520A	T99922744-520A	1321	52.0	1320	1370	52.0	53.9	
T99920438-540A	T99922744-540A	1372	54.0	1370	1425	53.9	56.1	

Other sizes are available upon request. Please contact your nearest distributor for more information.

Grounding Mats

Grounding mats are ideal for testing on un-grounded pipes. The conductive rubber mat is wrapped around the coated pipe and connected to both the grounding pin (supplied separately) and the signal return lead.

	Part Number	Description	Outside Diam	eter (OD)	(Compatible with	ı
1			DN	NPS	Elcometer 236	Elcometer 266	Elcometer 280
0 5	T28022637-1	Grounding Mat	up to 229mm	up to 9"			
	T28022637-2	Grounding Mat	up to 457mm	up to 18"			-
	T28022637-3	Grounding Mat	up to 762mm	up to 30"			-
	T28022637-4	Grounding Mat	up to 1067mm	up to 42"			-
100	T28022748	Grounding pin; 60cm (23	.5") long				-
	T28022749	10m (32') earth lead, clip	s each end				-
	T28022750	10m (32') earth lead, clip	/ Elcometer 280 d	connector			-

UV Pinhole Flashlight

The Elcometer 260 UV Pinhole Flashlight is battery powered and housed in a rugged aluminium case providing a quick, low cost method of testing coatings for pinholes.

Featuring a single Watt purple light emitting diode, the Elcometer 260 UV flashlight has a beam wavelength of 405nm (\pm 5nm), which the human eye perceives as a purple light.

A UV reflective additive is applied to the base coat. The UV flashlight shines the purple light on the coating, the base coat fluoresces where it is not covered by any subsequent coating - identifying any pinholes in the top coat.

Elcometer 260





STANDARDS: ASTM E2501

Technical Specificat	tion
Part Number	D2602
Beam Wavelength	405nm ±5nm
Flashlight Casing	Hard anodised aluminium
Battery Life	6 hours (continuous use)
Battery Type	2 x CR123A lithium batteries
Lens Type	Dual element diffuser
Weight	173g (6.1oz)
Dimensions	150 x 35mm (6 x 1.4")
Packing List	Elcometer 260 UV Pinhole Flashlight, UV protective glasses, nylon belt holster, 2 x 123A lithium batteries, operating instructions
Accessories	
T26020140	UV Protective Glasses
T26020141	2 x Replacement Lithium 123A Batteries

elcometer inspection equipment

ELCOMETER 280 PULSED HOLIDAY DETECTOR

Making pulsed DC holiday detection safer, easier and more reliable

Rugged, shockproof and water resistant, the Elcometer range of DC, Pulsed DC, and Low Voltage Holiday Detectors are designed to meet the most exacting specifications. Ergonomic features and interchangeable probes make Elcometer's range the most versatile in the industry.



The Elcometer 270 sets the standard for wet sponge detectors - high quality, low voltage detectors with a range of accessories to meet your requirements.

See page 222



The Elcometer 266 High Voltage DC holiday detector's menu allows access to every major International Standard and automatically sets the required parameters.

Pulsed Holiday Detection



The new Elcometer 280 Pulsed DC holiday detector with three grounding options makes pipeline inspection faster and safer than ever before.



Elcometer offers a wide range of versatile accessories designed to meet every application and adaptors to work with your current brushes and probes.

See page 228

See page 224

See page 232



Inspector's Accessories

Elcometer offers a full range of inspection and visual comparison manuals specifically for the coatings inspector.

Elcometer also provides a range of Pictorial Surface Standards for blast cleaning incorporating standards for BS, ISO, SIS, and SSPC.

The publications are related to different aspects of the testing we offer. In general they offer reference information on paint testing methods and related inspection requirements.

The Macaw's Pipeline Defects is a text book specific to pipelines and contains information on pipeline coatings.

During inspection, sometimes the substrate or coating requires closer investigation. In dark or shaded areas such as in ballast tanks or on large production sites, further investigation may require additional light.

It may be necessary to take a detailed look at a specific area where you cannot get to. In this case an inspection mirror is required. For close up investigations, the inspector may require magnification of the surface for a clearer understanding.

Elcometer 131



Inspection Mirrors

Ideal for inspecting difficult to access areas - inside pipes, behind corners, underneath inspection tanks, and other inaccessible or awkward areas.

Combined with the full range of test equipment from Elcometer, these high quality, robust mirrors help to provide a detailed examination of the component or project under inspection.

Technical Specification

Part Number	Description
H1311A	Elcometer 131/1A Telescopic Inspection Mirror
H1311B	Elcometer 131/1B Telescopic Inspection Mirror
H1311C	Elcometer 131/1C Telescopic Inspection Mirror
H1312A	Elcometer 131/2A Illuminated Inspection Mirror (Battery Type 2 x LR14 C)
Dimensions	Elcometer 131/1A - Extends from 520mm (20.5") to 1500mm (59") Mirror diameter: 63mm (2.5") Elcometer 131/1B - Extends from 165mm (6.5") to 925mm (36") Mirror diameter: 57mm (2.25") Elcometer 131/1C - Extends from 165mm (6.5") to 750mm (29.5") Mirror diameter: 82mm (3.25") Elcometer 131/2A - Mirror diameter: 63mm (2.5")
Packed Weight	Elcometer 131/1A - 650g (1.43lb) Elcometer 131/1B - 100g (0.22lb) Elcometer 131/1C - 100g (0.22lb) Elcometer 131/2A - 650g (1.43lb)
Packing List	Elcometer 131 Inspection Mirror and operating instructions





H131---1A

Telescopic Inspection Mirror

H131---2A

Illuminated Inspection Mirror





H131---1C

Telescopic Inspection Mirror

H131---1B

Telescopic Inspection Mirror

Illuminated (x10) Magnifier

From time to time a closer inspection of a surface is required to ascertain the exact conditions of the material's profile, cleanliness etc.

The Elcometer 137 illuminated magnifier is the ideal product for the job as many environments can be in low light or dark areas - ballast tanks, oil and gas tanks, etc.

- Lightweight, battery powered, portable magnifier
- Ideal for viewing surface comparators
- x10 magnification for close surface inspection
- Scaled lens for easy measurement of surface features

Elcometer 137



Technical speci	Technical Specification			
Part Number	Description			
H1371	Elcometer 137 Illuminated Magnifier			
Battery Type	3 x LR14 (C)			
Dimensions	33 x 215mm (1.3 x 8.5")			
Weight	236g (0.52lb)			
Packing List	Elcometer 137 Illuminated Magnifier and operating instructions			

Pocket (x30) Microscope

The Elcometer 7210 is pocket size making it an extremely practical microscope for site inspections.

Having x30 magnification and an inbuilt light source, the Elcometer 7210 Pocket Microscope is the ideal choice for close up investigation of defects and surface cleanliness.

Elcometer 7210



Technical Specification		
Part Number	Description	
KT007210M001	Elcometer 7210 Pocket Microscope	
Battery Type	1 x LR03 (AAA)	
Dimensions	140 x 50 x 22mm (5.5 x 2 x 0.9")	
Weight	68g (0.14lb)	
Packing List	Elcometer 7210 Pocket Microscope and operating instructions	

Elcometer 900



The Elcometer 900 is a very simple, graduated x50 microscope with internal illumination.

This allows the user to quickly determine the width by counting the number of graduated reticules on the scaled lens and then calculating the value.

Technical Spe	cification		
Part Number	Description		
W90018568-D	Elcometer 900 Microscope		
Battery Type	1 x LR03 (AAA)		
Dimensions	120 x 43 x 115 mm (4.7 x 1.7 x 4.5")	Weight	145g (0.31lb)
Packing List	Elcometer 900 Illuminated Microscope and o	perating instructions	

Illuminated (x50) Microscope

Elcometer 132



Safety Torch / Flash Light

Many environments can have low light, dark areas or explosive gas present; ballast tanks, oil and gas tanks, etc. It is imperative for safety reasons to be able to inspect the coating adequately and to have sufficient light.

The Elcometer 132 Safety Torch/Flash Light is explosion proof and meets the ATEX directive as category 2 equipment.

It is approved to the latest EN Standards for electrical apparatus for potential explosive atmospheres. This allows for use in Group II applications zones 1 and 2, IIA and IIB gases, where T4 temperature class permits.

Technical Specification		
Part Number	Description	
H1321A	Elcometer 132 Safety Torch/Flash Light	
Battery Type	2 x LR20 (D)	
Dimensions	200 x 60 mm (7.8 x 2.4")	
Weight	150g (5.3oz) without batteries	
Packing List	Elcometer 132 Safety Torch/Flash Light and operating instructions	

Inspection Accessories

Elcometer Fitz's Atlas 2 of Coatings Defects

The Elcometer Fitz's Atlas 2 of Coating Defects (EFA) takes the reader through a comprehensive range of problems and discusses each in detail.

EFA provides the User with a greater understanding of the defect, the probable cause and possible solutions. With in excess of 180 colour photographs, the user can quickly gain an insight into the coatings industry and the possible pitfalls.

Sections:

- Welding Faults: welds, cracks, surface porosity, undercut
- Surface Conditions: surface preparation, oil contamination, skip weld
- Coatings Defects: a comprehensive list of possible defects including blistering, bloom, chalking, cracking, erosion, fish eyes, orange peel
- · Microcopy: blisters, bubbles, delamination, pinholes, voids, weed fouling
- Marine Fouling: animal fouling, barnacles, molluscs, weed or algae fouling





Technical Specification		
Part Number	Description	
H99916043	Elcometer Fitz's Atlas 2 of Coating Defects	
Dimensions	223 x 220 x 70mm (9 x 8.6 x 3")	
Weight	0.45kg (1lb)	

Elcometer Macaw's Pipeline Defects

The aim of this publication is to illustrate the range of defects that may be encountered in high pressure steel pipelines and pipeline coatings.

The manual gives advice on the probable cause and significance of the defects and comments on appropriate remedial actions.

The defects included in this book encompass all aspects of high pressure steel pipeline manufacture, construction and operation, together with sections on coating and cathodic protection defects and examples of how defects interact to generate new or modified risks to pipeline integrity.



Technical Specification		
Part Number	Description	
H99918572	Elcometer Macaw's Pipeline Defects	
Dimensions	210 x 148 x 15mm (8 x 6 x 0.5")	
Weight	0.4kg (1.1lb)	

Elcometer 144



Paint Safe Marker Pens

Paint Safe Marker Pens are used to highlight visual areas of non conformance, providing a clear indication of areas where rework or other processes need to be carried out.

The Safinah Marker pen has been specially selected for use as an inspection marker for all types of large steel fabrications which include both coated or uncoated ships and offshore structures.

The pen which is available in black, is ideal for testing application in the most sensitive areas.

Technical Specification	
Part Number	Description
H1441	Elcometer 144 Paint Safe Marker Pens (pack of 5)

Elcometer 147

Reconstruction of the second s	
And Andrews and An	

Weld Gauge

The Elcometer 147 Weld Gauge measures many aspects of welds in both metric and imperial units and includes:

- angle of preparation 0 to 60°
- misalignment (high low)
- fillet weld throat size
- fillet weld length
- 2mm (0.79") edge roundness test
- excess weld metal (capping size)
- depth of undercut
- depth of pitting
- general linear measurements up to 60mm (2")

Technical Specification

Part Number	Description
H1471	Elcometer 147 Weld Gauge
Angle of Preparation Scale	0 - 60° in 5° divisions
Misalignment Scale	0 - 25mm in 1mm divisions and 0 - 1" in 1/16" divisions
Fillet Leg & Excess Weld Scale	0 - 25mm in 1mm divisions and 0 - 1" in 1/16" divisions
Fillet Throat Scale	0 - 20mm in 1mm divisions and 0 - 3/4" in 1/16" divisions
Undercut Scale	0 - 4mm in 1mm divisions and 0 - 1/4" in 1/16" divisions
Dimensions	100 x 68mm (3.9 x 2.7")
Weight	154g (5.4oz)
Packing List	Elcometer 147 Weld Gauge and instruction card



Inspection Kits

Elcometer offers one of the widest ranges of inspection equipment available. Our products are used across numerous industry sectors. In all cases, there is always a need to undertake a number of specific inspections during quality control assessments - as one parameter can affect another.

One inspection parameter can affect another, for example the thickness of an applied coating can affect properties such as adhesion, gloss, colour and porosity.

Elcometer has put together a number of inspection kits which are both product and industry specific - combining those gauges from our range into one robust carry case, ideal for transporting to and from the inspection site.

Elcometer inspection kits are available for:

- Automotive Inspection
- Qualicoat & Powder Inspection
- Blasting Inspection
- Hazardous Area Inspection
- Protective Coating Inspection
- Surface Contamination
- Soluble Salt Inspection
- Heating, Ventilation & AC Duct Inspection
- Pinhole & Holiday Detection

Custom kits can also be developed for your particular requirements, please contact your distributor for further information.

Elcometer Automotive



STANDARDS: AS/NZS 1580.108.1, ASTM B 499, ASTM D 7091, ASTM E 376, ISO 2360, ISO 2808-12, ISO 2808-7C, ISO 2808-7D, NF T30-124

Automotive Inspection Kits

Produced specifically for the automotive aftermarket and Insurance Assessors, 3rd party consultants, body shops and used car sales, these kits provide an instant measure of the coating thickness of panels. An illuminated magnifier is supplied to enable close inspection of bodywork.

A digital thermometer is supplied with Kit 2, to verify, for example, panel temperatures when welding special steels.

Measurement parameters include:

- Surface temperature
- Surface inspection
- Coating thickness

Contents				
Model	Description	Kit 1	Kit 2	Page
Elcometer 214L	Digital Thermometer			160
Elcometer 137	Illuminated Magnifier (x10)			241
Elcometer 415	Digital Coating Thickness Gauge			197

Individual Instruments can be used in accordance with many other tests.

Please see individual Product Information Pages for details.

Technical Specification

Part Number	Description
YKITAUTOMOTIVE-1	Elcometer Automotive Inspection Kit 1
YKITAUTOMOTIVE-2	Elcometer Automotive Inspection Kit 2
Dimensions	310 x 260 x 80mm (12.2 x 10.2 x 3.1")
Weight	Kit 1: 1kg (2.2lb) Kit 2: 1.5kg (3.3lb)

Powder Coating Inspection Kit

The Powder Coating Inspection Kit covers all eventualities in the powder inspection process, Elcometer has produced this kit to enable the inspection of powder coatings on all surfaces.

For a smooth surface, the digital Elcometer 415 may be used, but, for more demanding, uneven, surfaces, the Elcometer 1542 is included.

Measurement parameters include:

- Surface inspection
- Coating thickness
- Adhesion

Elcometer Powder



STANDARDS: AS 1580.408.4, AS/NZS 1580.108.1, ASTM B 499, ASTM D 7091, ASTM E 376, ISO 2360, ISO 2808-12, ISO 2808-7C, ISO 2808-7D, NF T30-124

Contents

Model	Description	Page
Elcometer 137	Illuminated Magnifier (x10)	241
Elcometer 415	Powder Coating Thickness Gauge	197
Elcometer 1542	Cross Hatch Cutter. 6 x 2mm or 6 x 1mm with ISO or ASTM Adhesive Tape	218
Elcometer 1542	Cross Hatch Cutter. 6 x 2mm or 6 x 1mm with ISO or ASTM Adhesive Tape	218

Individual Instruments can be used in accordance with many other tests.

Please see individual Product Information Pages for details.

Technical Specifica	ation		
Part Number ISO Kit	ASTM Kit	Description	
YKITPOWDER-1M	YKITPOWDER-1E	Elcometer Powder Coatings Inspection Kit	
Dimensions		360 x 300 x 120mm (12.2 x 10.2 x 3.1")	
Weight		580g (1.27lb)	

Elcometer Qualicoat



Powder Coating Inspection Kit

The Qualicoat Organisation brings together the ideals of several national coating associations into one quality label for the powder coating applied to aluminium architectural applications. The aim of Qualicoat is to establish the minimum standard that plant installations, coating materials and finished products which have been powder coated must meet.

Within this quality label, Qualicoat identifies a range of inspection requirements to be undertaken with regards to the quality control of powder coated products.

The Elcometer Qualicoat Powder Coating Inspection Kit provides the various test instrumentation required to meet the high standards of this organisation.

Measurement parameters include:

Appearance

- Oven temperature
- Impact & deformation
- Coating thicknessAdhesion

Hardness

Contents					
Model	Description	Basic	Тор	Page	
Elcometer 406L	Statistical Glossmeter: 60°			96	
Elcometer 1506	Mandrel Bend Tester with 5mm and 8mm (0.20 and 0.31") Mandrels			83	
Elcometer 1615	Base Unit and Tube Assembly			86	
Elcometer 1615	Kit B: ISO 6272/2 and BS 6496			88	
Elcometer 1620	Manual Cupping Tester with Digital Gauge			85	
Elcometer 3095	Buchholz Hardness Tester			76	
Elcometer 215	Oven Data Logger and Kit *	Standard	Тор	164	
Elcometer 415	FNF Integral Digital Coating Thickness Gauge for smooth surfaces			197	
Elcometer 456	FNF Separate Digital Coating Thickness Gauge		Model T	188	
Elcometer 456	Standard FNF 1 Probe, 0 - 1500µm			190	
Elcometer 1542	Cross Cut Set 6 x 1, 2, 3mm with ISO and ASTM Adhesive Tape			218	

Individual Instruments can be used in accordance with many other tests. Please see individual Product Information Pages for details. See pages 6 for the Elcometer Balance.

Technical Specification			
Part Number Basic Top		Description	
YKITQUALICOAT-1B	YKITQUALICOAT-1T	Elcometer Qualicoat Powder Coatings Inspection Kit	

+ A wide range of k-type temperature probes is available. These are not supplied in the Qualicoat Kits and must be ordered separately.

Blasting Inspection Kits

The Elcometer Blasting Inspection Kit is a surface preparation inspection kit providing a range of inspection equipment to test surface profile and surface contamination of blasted profiles.

An Elcometer 456 Gauge and probe can also be supplied. (Order separately if required.)

Measurement parameters include:

- Surface assessment
- Blast equipment inspection
- Surface profile
- Surface contamination

STANDARDS:

AS 3894.5, AS 3894.6-A, AS 3894.6-C, AS 3894.6-D, ASTM D 2200, ASTM D 4417-A, ASTM D 4417-B, ASTM D 4417-C, BS 7079-C5, IMO MSC.215(82), IMO MSC.244(83), ISO 8501-1, ISO 8502-3, ISO 8502-5, ISO 8502-6, ISO 8502-9, ISO 8503-1, ISO 8503-2, ISO 8503-5, NACE RP0287, SANS 5772, SS 55900, SSPC Guide 15, SSPC VIS 1, SSPC VIS 2, SSPC VIS 3, SSPC VIS 4, SSPC VIS 5, US Navy NSI 009-32, US Navy PPI 63101-000

Contents

Model	Description	Kit 1	Kit 2	Page
Elcometer 128	Pictorial Standards ¹			114
Elcometer 102	Needle Pressure Gauge			119
Elcometer 103	Blast Nozzle Gauge			119
Elcometer 125	Surface Comparator, Grit			130
Elcometer 125	Surface Comparator, Shot			130
Elcometer 122	Testex Tape, Coarse			129
Elcometer 122	Testex Tape, Extra Coarse			129
Elcometer 124	Testex Dial Thickness Gauge			129
Elcometer 224	Surface Profile Separate Gauge, Model Top			120
Elcometer 142	Dust Tape Test Kit			145
Elcometer 134	Chlor*Test Surface Testing Kit			141
Elcometer 134	Chlor*Test Abrasive Testing Kit			116
Elcometer 134	Chlor*Test Water Testing Kit			117
Elcometer 138	Bresle Salt Kit			136
Elcometer 138/2	Surface Contamination Kit			142
Swedish Rust Standard I	SO 8501, SIS055900 supplied in Metric Kit			

'Swedish Rust Standard ISO 8501, SIS055900 supplied in Metric Kit US Standard SSPC VIS 1-01 and VIS-3 supplied in Imperial Kit

Technical Specification				
Part Number Metric	Imperial	Description		
YKIT-BLAST-1M	YKIT-BLAST-1E	Elcometer Blasting Inspection Kit 1		
YKIT-BLAST-2M	YKIT-BLAST-2E	Elcometer Blasting Inspection Kit 2		
Dimensions	Kit 1	495 x 420 x 175mm (19.49 x 16.54 x 6.89")		
	Kit 2	575 x 475 x 205mm (22.64 x 18.70 x 8.07")		

Elcometer Blast



Elcometer Hazard



Protective Inspection Kit for Hazardous Areas

The Elcometer Hazardous Area Inspection Kit is a protective coating inspection kit suitable for use in hazardous areas where electronic equipment is prohibited.

The kit provides all the tools required for the on-site inspection of a coating, including surface profile, dewpoint, relative humidity, both wet and dry film thickness and also adhesive testing.

Measurement parameters include:

- Surface inspection
- Surface profile
- Surface contamination
- Climatic conditions
- Coating thickness
- Adhesion

STANDARDS:

AS 1580.408.4, AS 2331.1.3, AS 3894.3-A, AS 3894.5, AS 3894.9, AS/NZS 1580.107.3, AS/NZS 1580.108.1, ASTM B 499, ASTM D 2200, ASTM D 3359-B, ASTM D 4414-A, ASTM D 4417-A, ASTM D 4417-C, ASTM G 12, BS 3900-C5-6A, BS 3900-C5-7B, BS 3900-E6, BS 5411-11, BS 7079-C5, DIN 50981, ECCA T6, EN 13523-6, IMO MSC.215(82), IMO MSC.244(83), ISO 16276-2, ISO 2178, ISO 2409, ISO 2808-1A, ISO 2808-6A, ISO 2808-7A, ISO 2808-7B, ISO 8501-1, ISO 8503-1, ISO 8502-5, ISO 8503-2, ISO 8503-5, JIS K 5600-1-7, JIS K 5600-5-6, NACE RP0287, NF T30-038, NF T 30-124, NF T30-125, SS 55900, SSPC Guide 15, SSPC-PA2, SSPC VIS 1, SSPC VIS 2, SSPC VIS 3, SSPC VIS 4, SSPC VIS 5, US Navy NSI 009-32, US Navy PPI 63101-000

Contents		
Model	Description	Page
Elcometer 128	Pictorial Standards ¹	114
Elcometer 125	Surface Comparator, Grit	130
Elcometer 125	Surface Comparator, Shot	130
Elcometer 122	Testex Tape, Coarse	129
Elcometer 122	Testex Tape, Extra Coarse	129
Elcometer 124	Testex Dial Thickness Gauge	129
Elcometer 131	Telescopic Inspection Mirror	240
Elcometer 134	Chlor*Test Surface Testing Kit	141
Elcometer 113	Magnetic Thermometer °C (°F)	157
Elcometer 116	Whirling Hygrometer °C (Metric), Sling Hygrometer °F (Imperial)	156
Elcometer 114	Dewpoint Calculator	156
Elcometer 112	Hexagonal Wet Film Comb: 25 -3000µm (1 - 120mils)	172
Elcometer 211	Thickness Gauge	200
Elcometer 995	Certified Thickness Standards: 0, 50, 150, 250, 500µm (0, 2, 4, 6, 10, 20mils)	203
Elcometer 107	Cross Hatch Full Kit - ISO (ASTM) Tape, Brush & Eye Glass	217

Technical Specification			
Part Number Metric	Imperial	Description	
YKIT-HAZARD-1M	YKIT-HAZARD-1E	Elcometer Hazardous Area Inspection Kit	
Dimensions		495 x 420 x 175mm (19.49 x 16.54 x 6.89")	

¹Swedish Rust Standard ISO 8501, SIS055900 supplied in Metric Kit, US Standard SSPC VIS 1-01 and VIS-3 supplied in Imperial Kit

Digital Inspection Kits

These digital inspection kits have been specifically designed to undertake the three principal inspection requirements in the Protective and Industrial Coatings Industry – climate, surface profile and dry film thickness. Ideal for 'paperless' quality assurance systems the kits come complete with ElcoMaster[™] 2.0 Data Management Software for professional reporting and analysis.

Two inspection kits are available (Standard & Top) to meet your specific needs.

Measurement parameters include:

- Surface profile
- Climatic conditions
- Coating thickness



STANDARDS:

AS 2331.1.4, AS 3894.3-B, AS/NZS 1580.108.1, ASTM B 499, ASTM D 1186-B, ASTM D 1400, ASTM D 4417-B, ASTM D 7091, ASTM E 376, ASTM G 12, BS 3900-C5-6B, BS 3900-C5-6A, BS 5411-11, BS 5411-3, BS 5599, DIN 50981, BS 7079-B4, DIN 50984, ECCA T1, EN 13523-1, IMO MSC.215(82), IMO MSC.244 (83), ISO 1461, ISO 19840, ISO 2063, ISO 2360, ISO 2808-6A, ISO 2808-6B, ISO 2808-7C, ISO 2808-7D, ISO 2808-12, ISO 8502-4, JIS K 5600-1-7, NF T30-124, SANS 5772, SS 184159, SSPC PA 2, US Navy PPI 63101-000, US Navy NSI 009-32

Contents

Model	Description	Standard	Тор	Page
Elcometer 224	Integral Digital Surface Profile Gauge	Model B	Model T	120
Elcometer 319	Digital Dewpoint Meter	Standard	Тор	150
Elcometer 319	External Magnetic Surface Probe			154
Elcometer 456	Ferrous Separate Coating Thickness Gauge	Model B	Model T	182
Elcometer 456	Ferrous Standard Separate Probe: Scale 1			189
Elcometer 456	Ferrous PINIP Probe: Scale 1			189
ElcoMaster™ 2.0	Data Management Software and USB Cable			264

Technical Specification		
Part Number	Description	
YKIT-DIGITAL-B	Elcometer Standard Digital Inspection Kit	
YKIT-DIGITAL-T	Elcometer Top Digital Inspection Kit	

Elcometer Digital



Elcometer Protective







Protective Inspection Kits 1, 2 & 3

The Elcometer Protective Coatings Inspection Kits 1, 2 & 3 provide the tools required for the on-site inspection of a coating, including surface profile, dewpoint, relative humidity, both wet and dry film thickness and also adhesive testing.

Available as metric or imperial kits and housed in a sturdy, light-weight carry case, Elcometer Protective Coatings Inspection Kits are invaluable to the operator in the field to ensure the coating is, or has been, applied correctly.

Protective Inspection Kit 1

An entry level inspection kit containing profile, climate, wet and dry film thickness. The Elcometer 456 coating thickness gauge connects via Bluetooth[®] to ElcoMaster[™] 2.0 Data Management Software for paperless quality assurance.

Protective Inspection Kit 2

Like the Protective Inspection Kit 1 but with the addition of the Elcometer 224 digital surface profile gauge with data collection functionality and the Elcometer 319 digital dewpoint meter. Reports via ElcoMaster[™] 2.0 can include data from both profile and climate inspections as well as dry film thickness.

Protective Inspection Kit 3

A comprehensive digital inspection kit providing gauges with data collection functionality for profile, climatic conditions and dry film thickness.

It comes complete with ElcoMaster[™] 2.0 data management software with Bluetooth[®] communication to PC and Android[™] Mobile Apps for instant data analysis and reporting for paperless quality assurance.

Measurement parameters include:

- Surface profile
- Surface temperature
- Climatic conditions
- Coating thickness
- Adhesion

STANDARDS:

AS 1580.408.4, AS 2331.1.4, AS 3894.3-B, AS 3894.9, AS/NZS 1580.107.3, AS/NZS 1580.108.1, ASTM B 499, ASTM D 1186-B, ASTM D 1400, ASTM D 3359-B, ASTM D 4414-A, ASTM D 4417-B, ASTM D 4417-C, ASTM D 7091, ASTM E 376, ASTM G 12, BS 3900-C5-6B, BS 3900-C5-6A, BS 3900-C5-7B, BS 3900-E6, BS 7079-C5, BS 5411-11, BS 5411-3, BS 5599, BS 7079-B4, DIN 50981, DIN 50984, ECCA T1, ECCA T6, EN 13523-1, EN 13523-6, IMO MSC.215(82), IMO MSC.244(83), ISO 1461, ISO 16276-2, ISO 19840, ISO 2063, ISO 2360, ISO 2409, ISO 2808-1A, ISO 2808-6A, ISO 2808-6B, ISO 2808-7B, ISO 2808-7C, ISO 2808-7D, ISO 2808-12, ISO 8502-4, ISO 8503-5, JIS K 5600-1-7, JIS K 5600-5-6, NACE RP0287, NF T30-038, NF T30-124, NF T30-125, SANS 5772, SS 184159, SSPC PA 2, US Navy NSI 009-32, US Navy PPI 63101-000

Protective Inspection Kits 1, 2 & 3

Elcometer Protective

Inspection Kits

Contents							
		Kit 1	Kit	2	Ki	t 3	
Model	Description		Standard	Тор	Standard	Тор	Page
Elcometer 122	Testex Tape, Coarse & Extra Course						129
Elcometer 124	Thickness Gauge						129
Elcometer 224	Digital Surface Profile Gauge		Model B Integral	Model T Separate	Model B Integral	Model T Separate	120
Elcometer 224	Standard Separate Probe						125
Elcometer 212	Digital Thermometer °C (°F) with Surface Probe						158
Elcometer 116	Whirling Hygrometer °C (Metric), Sling Hygrometer °F (Imperial)	-					156
Elcometer 114	Dewpoint Calculator						156
Elcometer 319	Digital Dewpoint Meter		Standard	Тор	Standard	Тор	150
Elcometer 112	Hexagonal Wet Film Comb 25 - 3000µm (0 - 120mils)						172
Elcometer 115	Wet Film Comb						173
Elcometer 456	Integral Digital Coating Thickness Gauge	Ferrous Model S					182
Elcometer 456	Separate Digital Coating Thickness Gauge		Ferrous Model S	Ferrous Model S	Dual FNF Model T	Dual FNF Model T	182
Elcometer 456	Standard Separate Probe						189
Elcometer 107	Cross Hatch Full Kit ¹						217
Elcometer 107	Cross Hatch Cutter ²						217
Elcometer 107	ISO or ASTM Adhesive Tape, 1 roll						217

¹ ISO (ASTM) Tape, Brush & Eye Glass

² 6 x 2mm (Metric Kit) 6 x 1mm (Imperial Kit)

Technical Specification				
Part Number Metric	Imperial	Description		
YKIT-PROTECTIVE-1M	YKIT-PROTECTIVE-1E	Elcometer Protective Inspection Kit 1		
YKITPROTECTIVE-2SM	YKITPROTECTIVE-2SE	Elcometer Protective Inspection Kit 2 Standard		
YKITPROTECTIVE-2TM	YKITPROTECTIVE-2TE	Elcometer Protective Inspection Kit 2 Top		
YKITPROTECTIVE-3SM	YKITPROTECTIVE-3SE	Elcometer Protective Inspection Kit 3 Standard		
YKITPROTECTIVE-3TM	YKITPROTECTIVE-3TE	Elcometer Protective Inspection Kit 3 Top		
Dimensions	Kit 1 Kit 2	456 x 384 x 110mm (17.95 x 15.12 x 4.33") 456 x 384 x 127mm (17.95 x 15.12 x 5.00")		
Dimensions	Kit 3	456 x 384 x 127mm (17.95 x 15.12 x 5.00°)		

If the kit that you require is not listed above, Elcometer will be happy to discuss your requirements and create one to suit your particular needs. Alternative Elcometer 456 Coating Thickness gauges or scale ranges can be substituted in any kit upon request.

Elcometer Protective



Protective Coating Inspection Kit 4

The Elcometer Protective Coatings Inspection Kit 4 provides a range of test equipment to help an inspector assess a substrate prior to the application of a coating.

Measurement parameters include:

- Surface inspection
- Weld inspection
- Surface cleanliness
- Climatic conditions
- Surface profile
- Coating thickness

STANDARDS:

AS 2331.1.4, AS 3894.3-B, AS 3894.6-A, AS 3894.6-C, AS 3894.9, AS/NZS 1580.107.3, AS/NZS 1580.108.1, ASTM B 499, ASTM D 1186-B, ASTM D 1400, ASTM D 2200, ASTM D 4414-A, ASTM D 4417-C, ASTM D 7091, ASTM E 376, ASTM G 12, BS 3900-C5-6A, BS 3900-C5-6B, BS 5411-11, BS 5411-3, BS 5599, BS 7079-B4, BS 7079-C5, DIN 50981, DIN 50984, ECCA T1, EN 13523-1, IMO MSC.215(82), IMO MSC.244(83), ISO 1461, ISO 19840, ISO 2063, ISO 2360, ISO 2808-12, ISO 2808-1A, ISO 2808-6A, ISO 2808-6B, ISO 2808-7B, ISO 2808-7C, ISO 2808-7D, ISO 8501-1, ISO 8502-3, ISO 8502-4, ISO 8502-6, ISO 8502-9, ISO 8503-5, JIS K 5600-1-7, NACE RP0287, NF T30-124, NF T30-125, SANS 5772, SS 184159, SS 55900, SSPC Guide 15, SSPC PA 2, SSPC VIS 1, SSPC VIS 2, SSPC VIS 3, SSPC VIS 4, SSPC VIS 5, US Navy NSI 009-32, US Navy PPI 63101-000

Contents			
Model	Description	Kit 4	Page
Elcometer 128	Pictorial Standard ¹		114
Elcometer 131	Telescopic Inspection Mirror		240
Elcometer 144	Paint Safe Marker Pens (Pack of 3)		244
Elcometer 147	Weld Gauge		244
Elcometer 142	Dust Tape Test Kit		145
Elcometer 138	Bresle Salt Kit		136
Elcometer 319	Digital Dewpoint Meter	Тор	150
Elcometer 224	Integral Digital Surface Profile Integral Gauge	Model T	120
Elcometer 112	Hexagonal Wet Film Comb: 25 - 3000µm (1 - 120mils)		172
Elcometer 456	Separate Digital Coating Thickness Gauge ^c with F2 Standard Probe	Ferrous Model T	182

Technical Specification		
Part Number Metric	Imperial	Description
YKIT-PROTECTIVE-4M	YKIT-PROTECTIVE-4E	Elcometer Protective Coatings Kit 4
Dimensions		495 x 420 x 175mm (19.49 x 16.54 x 6.89")

Protective Inspection Kit 5

A more comprehensive kit than kits 1-4, the Elcometer Protective Coatings Inspection Kit 5 expands the range of instruments available to the protective coatings inspector.

Measurement parameters include:

- Material thickness
- Surface inspection
- Weld inspection
- Surface cleanliness
- Surface profile
 - Climatic conditions
- Coating thickness
 - Adhesion

Elcometer Protective



STANDARDS:

AS 1580.108.2, AS 1580.408.4, AS 2331.1.4, AS 3894.3-B, AS 3894.6-A, AS 3894.6-C, AS 3894.6-D, AS 3894.9, AS/NZS 1580.107.3, AS/NZS 1580.108.1, ASTM B 499, ASTM D 1186-B, ASTM D 1400, ASTM D 2200, ASTM D 3359-B, ASTM D 4138-A, ASTM D 4414-A, ASTM D 4417-C, ASTM D 7091, ASTM E 376, ASTM E 797, ASTM G 12, BS 3900-C5-5B, BS 3900-C5-6A, BS 3900-C5-6B, BS 3900-E6, BS 5411-11, BS 5411-3, BS 5599, BS 7079-B4, BS 7079-C5, DIN 50981, DIN 50984, DIN 50986, ECCA T1, ECCA T6, EN 13523-1, EN 13523-6, EN 15317, IMO MSC.215(82), IMO MSC.244(83), ISO 1461, ISO 16276-2, ISO 19840, ISO 2063, ISO 2360, ISO 2409, ISO 2808-12, ISO 2808-1A, ISO 2808-5B, ISO 2808-6B, ISO 2808-7B, ISO 2808-7C, ISO 2808-7D, ISO 8501-1, ISO 8502-3, ISO 8502-4, ISO 8502-6, ISO 8502-9, ISO 8503-5, JIS K 5600-1-7, NACE RP0287, NF T30-038, NF T30-123, NF T30-124, NF T30-125, SANS 5772, SS 184159, SS 55900, SSPC Guide 15, SSPC PA 2, SSPC VIS 1, SSPC VIS 2, SSPC VIS 3, SSPC VIS 4, SSPC VIS 5, US Navy NSI 009-32, US Navy PPI 63101-000

Contents

Model	Description	Kit 5	Page
Elcometer 204	Steel Ultrasonic Thickness Gauge		106
Elcometer 128	Pictorial Standards ¹		114
Elcometer 131	Telescopic Inspection Mirror		240
Elcometer 137	Illuminated Magnifier		241
Elcometer 144	Paint Safe Marker Pens (Pack of 3)		244
Elcometer 147	Weld Gauge		244
Elcometer 142	Dust Tape Test Kit		145
Elcometer 138	Bresle Salt Kit		136
Elcometer 138/2	Surface Contamination Kit		142
Elcometer 122	Testex Tape, Coarse & Extra Course		129
Elcometer 124	Thickness Gauge		129
Elcometer 224	Digital Surface Profile Separate Gauge & Standard Separate Probe	Model T	120
Elcometer 319	Digital Dewpoint Meter, with Magnetic Surface Probe	Тор	150
Elcometer 112	Hexagonal Wet Film Comb: 25 - 3000µm (1 - 120mils)		172
Elcometer 456	Separate Digital Coating Thickness Gauge ^c with F2 Standard Probe	Ferrous Model T	182
Elcometer 121	Paint Inspection Gauge with Cross Hatch Cutters 6 x 1, 2 & 3mm and ISO (ASTM) Adhesive Tape	Тор	204

Technical Specification		
Part Number Metric	Imperial	Description
YKIT-PROTECTIVE-5M	YKIT-PROTECTIVE-5E	Elcometer Protective Coatings Inspection Kit 5
Dimensions		575 x 475 x 205mm (22.64 x 18.70 x 8.07")

¹Swedish Rust Standard ISO 8501, SIS055900 supplied in Metric Kit, US Standard SSPC VIS 1-01 and VIS-3 supplied in Imperial Kit

Inspection Kits

elcometer

Elcometer Protective



Protective Coating Inspection Kit 6

The Elcometer Protective Coatings Inspection Kit 6 is a comprehensive kit which incorporates all the key gauges and inspection accessories required to assess a structure before, during and after coating has been applied.

Measurement parameters include:

- Material thickness
- Surface inspection
- Weld inspection
- Surface cleanliness
- Surface profile

- Climatic conditions
- Coating thickness
 - Adhesion
- Pinhole detection

STANDARDS:

AS 1580.108.2, AS 1580.408.4, AS 2331.1.4, AS 3894.2, AS 3894.3-B, AS 3894.6-A, AS 3894.6-C, AS 3894.6-D, AS 3894.9, AS/NZS 1580.107.3, AS/NZS 1580.108.1, ASTM B 499, ASTM D 1186-B, ASTM D 1400, ASTM D 2200, ASTM D 3359-B, ASTM D 4138-A, ASTM D 4414-A, ASTM D 4417-C, ASTM D 5162-A, ASTM D 7091, ASTM E 376, ASTM E 797, ASTM G 12, ASTM G6, ASTM G62-A, BS 3900-C5-5B, BS 3900-C5-6A, BS 3900-C5-6B, BS 3900-E6, BS 5411-11, BS 5411-3, BS 5599, BS 7079-B4, BS 7079-C5, BS 7793-2, DIN 50981, DIN 50984, DIN 50986, ECCA T1, ECCA T6, EN 13523-1, EN 13523-6, EN 15317, IMO MSC.215(82), IMO MSC.244(83), ISO 1461, ISO 14654, ISO 16276-2, ISO 19840, ISO 2063, ISO 2360, ISO 2409, ISO 2808-12, ISO 2808-1A, ISO 2808-5B, ISO 2808-6A, ISO 2808-6B, ISO 2808-7B, ISO 2808-7C, ISO 2808-7D, ISO 8289-A, ISO 8501-1, ISO 8502-3, ISO 8502-4, ISO 8502-6, ISO 8502-9, ISO 8503-5, JIS K 5600-1-7, JIS K 6766, NACE RP0188, NACE RP0287, NACE SP0188, NACE TM0384, NFT30-038, NFT30-123, NFT30-124, NFT30-125, SANS 5772, SS 184159, SS 5590, SSPC Guide 15, SSPC PA 2, SSPC VIS 1, SSPC VIS 2, SSPC VIS 3, SSPC VIS 4, SSPC VIS 5, US Navy NSI 009-32, US Navy PPI 63101-000

Contents			
Model	Description	Kit 6	Page
Elcometer 204	Steel Ultrasonic Thickness Gauge		106
Elcometer 128	Pictorial Standards ¹		114
Elcometer 131	Telescopic Inspection Mirror		240
Elcometer 137	Illuminated Magnifier		241
Elcometer 144	Paint Safe Marker Pens (Pack of 3)		244
Elcometer 147	Weld Gauge		244
Elcometer 142	Dust Tape Test Kit		145
Elcometer 138	Bresle Salt Kit		136
Elcometer 138/2	Surface Contamination Kit		142
Elcometer 122	Testex Tape, Coarse & Extra Course		129
Elcometer 124	Thickness Gauge		129
Elcometer 224	Digital Surface Profile Separate Gauge & Standard Separate Probe	Model T	120
Elcometer 319	Digital Dewpoint Meter, with Magnetic Surface Probe	Тор	150
Elcometer 112	Hexagonal Wet Film Comb: 25 - 3000µm (1 - 120mils)		172
Elcometer 456	Separate Digital Coating Thickness Gauge° with F2 Standard Probe	Ferrous Model T	183
Elcometer 121	Paint Inspection Gauge (Top) with Cross Hatch Cutters 6 x 1, 2 & 3mm & ISO (ASTM) Adhesive Tape	Тор	204
Elcometer 270	Pinhole Detector (9, 67.5 & 90V)		222
Technical Spec	ification		
Part Number	Description		
Metric	Imperial		
YKIT-PROTECTIV	/E-6M YKIT-PROTECTIVE-6E Elcometer Protective Coati	ngs Kit 6	

Dimensions 575 x 475 x 205mm (22.64 x 18.70 x 8.07")

¹Swedish Rust Standard ISO 8501, SIS055900 supplied in Metric Kit, US Standard SSPC VIS 1-01 and VIS-3 supplied in Imperial Kit

Surface Contamination Kit

The Elcometer 138/2 Surface Contamination Kit provides the means for testing invisible surface contaminants and includes tests for:

- pH
- chloride ions
- iron
- soluble salts

Elcometer 138/2



STANDARDS: AS 3894.6-A, AS 3894.6-D, SSPC Guide 15

Contents

Contents	
Model	Description
E135A	Bresle Sampler (Box of 50)
T13818517	3 x 5ml (0.1fl oz) Syringes
T13818518	3 x Needles
T13818519	Plastic Beaker, 30ml (1fl oz)
T99911344	Pure Water, 250ml (8.5fl oz)
T13820562	100 x pH Test Strips
T13820563	100 x Iron Test Strips
T13820564	40 x Chloride Test Strips

Technical Specification		
Part Number Description		
E1382	Elcometer 138/2 Surface Contamination Kit	
Measurement Range	pH: 0pH to 14pH Iron: 3 - 10 - 25 - 50 - 100 - 250 - 500mg/I Fe² Chloride: 30µg/cm² (30ppm) Cl to 600µg/cm² (600ppm) Cl	
Dimensions	300 x 220 x 75mm (11 x 8.6 x 3")	
Weight	2.1kg (4.62lb)	
Packing List 100 x pH test strips, 100 x Iron test strips, 40 x Chloride test strips, 50 x Bresle samplers, 3 x 5ml (0.2fl oz) syringes, 3 x needles, 30ml (1fl oz) plastic beaker, carry case and operating instructions		

Elcometer 138





STANDARDS: AS 3894.6-A, IMO MSC.215(82), IMO MSC.244(83), ISO 8502-6, ISO 8502-9, SSPC Guide 15, US Navy NSI 009-32, US Navy PPI 63101-000

Bresle Salt Kit

It is essential that the level of contaminants on a surface is measured prior to application of the coating to ensure the quality of the coating and that its optimum lifetime is achieved.

If the coating is applied to a contaminated surface, which is not properly prepared, it could fail prematurely resulting in costly re-coating and high maintenance costs. The Elcometer 138 Bresle Kit includes the Elcometer 138 Conductivity Meter which accurately determines the level of soluble salts on a substrate.

Contents		
Model	Description	
T13818515	Elcometer 138 Conductivity Meter	
E135B	Bresle Patches (Box of 25)	
T13818517	3 x 5ml (0.1fl oz) Syringes	
T13818518	3 x Needles	
T13818519	Plastic Beaker 30ml (1fl oz)	
T13818516	4 x Calibration Standards Solution	
T99911344	Pure Water 250ml (8.5fl oz)	

Technical Specification

Part Number	Description	
E1381	Elcometer 138 Bresle Salt Kit	
Tests per Kit	25	
Dimensions	300 x 220 x 75mm (11 x 8.6 x 3")	
Weight	2.1kg (4.62lb)	
Measuring Range	2% full scale ± 1 digit. At a depth of more than 10mS/cm, the range is 3% full scale ± 1 digit	
Packing List		

CSN Chloride, Sulphate & Nitrate Kit

Designed to accurately, measure surface chloride, sulphate and nitrate ions in minutes, the Elcometer 134 CSN Salt kit offers a single kit solution for testing in the field.

All the components of the Elcometer CSN Test Kits are pre-measured and pre-dosed for trouble free testing.

Results are recorded in parts per million (ppm) requiring no complicated calculations. Elcometer 134 CSN tests are all designed to use a ratio of 1:1 for easy conversation to μ g/cm².

Supplied in an ABS plastic carry case for easy portability around the site, each field kit is supplied with full instructions attached to the inside lid, together with:

- 5 x Chloride tests
- 5 x Sulphate tests, together with 1 x colorimeter, for sulphate testing
- 5 x Nitrate test strips
- 5 x Syringes (without needles)

Elcometer 134 CSN





STANDARDS: ISO 8502-5, ISO 8502-11, SSP Guide 15

Technical Specification			
Part Number	Description		
E134-CSN	Elcometer 134 CSN Chloride, Sulphate & Nitrate Test Kit		
Measuring Range	0 - 100µg/cm² (0 - 100ppm)		
Scale Resolution	1µg/cm² (1ppm)		
Sample Time	1 - 5 minutes (approximately)		
Storage Temperature	Not exceeding 25°C (77°F)		
Dimensions	360 x 320 x 140mm (14.2 x 12.6 x 5.5")		
Weight	1.76kg (3.8lb)		
Packing List 5 x tests (containing: 5 x chloride tests, 5 x nitrate test strips, 5 x sulphate tests, 5 x syring 1 x colorimeter, carry case and operating instructions			

Accessories	
Part Number	Description
T134C	1 set of 5 Nitrate Tests
T134-KIT	Refill Kit for Elcometer 134 CSN

Elcometer 270





STANDARDS:

AS 3894.2, ASTM D 5162-A, ASTM G6, ASTM G62-A, BS 7793-2, ISO 8289-A, ISO 14654, JIS K 6766, NACE RP 0188, NACE SP 0188, NACE TM0384

Pinhole Detection Inspection Kit

The Elcometer 270 Pinhole Detectors Inspection Kit utilises the wet sponge technique and has been designed to set a new standard for wet sponge detectors a high quality, low voltage detector with similar accessories to a high voltage spark tester.

The Inspector's Kit does not include the main instrument; just add the model number to the order:

Model D270----3

D270----4

Description Elcometer 270/3 Pinhole Detector (9V & 90V) Elcometer 270/3 Pinhole Detector (9V, 67.5V & 90V)

For more information see pages 222-223.

Technical Spec	Technical Specification	
Model	Description	
T27018191	Elcometer 270 Inspection Kit	
Packing List	separate wand handle & lead, roller wand, 10m (32') signal return cable, extension pieces, telescopic extension, belt clip, bottle of wetting agent, AA batteries, spare flat sponge, spare roller sponge	

The kit does not include the main instrument; see page 222 for more information

Accessories



Standard wand T27016867 A universal flat sponge to suit almost all applications T27018050 Spare flat sponge set Pack of 3 sponges; 150 x 60 x 25mm (6 x 2.3 x 1")



Separate wand adaptor T27016999 with belt clip - converts the gauge into a separate pinhole detector Telescopic wand adaptor T27016998

with belt clip - extends to 1m(39"), ideal for floors or high areas



Wetting agent T27018024 50ml (1.7floz) bottle - helps aid the fast detection of pinholes. Simply add to the water used to dampen the sponge







T27016965 Extension piece 420mm (16.5") extensions to expand operators reach Additional extension pieces can be connected to each other

T27016960

T27018051

Roller sponge wand

Ideal for large flat surface

inspection



Return cable - 4m (13') T99916954 supplied as standard, complete with crocodile clip and plug Return cable - 10m (32') T99916996 supplied on a drum, complete with clip and connection plug

www.elcometer.com

Pulsed DC Holiday Detector Inspection Kit

The Elcometer 280 is a 'stick type' holiday detector which has been designed to make pulsed DC high voltage holiday detection safer, easier and more reliable than ever before.

Using state of the art electronics, the Elcometer 280 allows users to inspect coatings - without connecting the earth return lead to the component substrate - ideal for inspecting large surfaces and pipelines.

The Elcometer 280 uses the high voltage pulsed DC technique to detect holidays in coatings - even if the coating is damp, dirty or slightly conductive.

From the two stage safety switch, bright LED's and screen icons signifying when the high voltage is on, to the extended ribbing to protect the user from spark creep, the Elcometer 280 sets the standard for high voltage measurement safety.

For more information see pages 240-229.

Elcometer 280





STANDARDS: AS 3894.1, ANSI/AWWA C203, ANSI/AWWA C214, ASTM D4787, ASTM D5162, ISO 29601, JIS G 3491, JIS G 3492, NACE RP0274, NACE SP0188, NACE SP0490, NACE TM0186, NACE TM0384

Technical Specification

Part Number	Description	
D280-T-KIT	Elcometer 280 Pulsed DC Holiday Detector Inspection Kit	
Packing List	Elcometer 280 Pulsed DC Holiday Detector Gauge (Model T), 5m (16') trailing signal return lead, battery pack (2 supplied with Model T), battery charger with mains cables (UK, EUR & US), stainless steel rolling spring holder (supplied with Model T only), 250mm (9.8") probe extension shaft, shoulder strap and operating instructions - packed in a light weight, rugged, wheeled transit case	

ACCessories - For more information see pages 233-236



Band brush probe

Phosphor bronze brush probes



Right angled wire brush probes

Spare wire brush probes



Internal circular wire pipe brush probes



External 'C-type' wire brushes



Right angled rubber probes



Grounding Mat

Elcometer DUCT





Duct Deposit Measuring System

Controlling ducting deposits and monitoring their build-up is essential to maintain hygiene standards and reduce fire risks in heating and ventilation systems.

The Elcometer 456 Duct Deposit Measuring System has been specifically designed to meet the requirements of the DTT (Deposit Thickness Test) in HVCA's (Heating & Ventilation Contractor's Association) Guide to Good Practice, for the measurement of dust and grease deposits within ventilation systems and kitchen ducts made of ferrous metals.

By using the Elcometer 456 Ferrous Top Gauge with the specially designed probe and duct cleaning templates, readings can be taken of the deposit thickness on a specific test area, before and after cleaning.

ElcoMaster[™] 2.0 software, supplied as standard with the Elcometer 456 Duct Deposit Measuring System includes a template designed specifically for reporting duct deposit measurements.

STANDARDS:

AS 2331.1.4, AS 3894.3-B, AS/NZS 1580.108.1, ASTM B 499, ASTM D 1186-B, ASTM D 1400, ASTM D 7091, ASTM E 376, ASTM G 12, BS 3900-C5-6B, BS 3900-C5-6A, BS 5411-11, BS 5411-3, BS 5599, DIN 50981, DIN 50984, ECCA T1, EN 13523-1, IMO MSC.215(82), IMO MSC.244 (83), ISO 1461, ISO 19840, ISO 2063, ISO 2360, ISO 2808-6A, ISO 2808-6B, ISO 2808-7C, ISO 2808-7D, ISO 2808-12, JIS K 5600-1-7, NF T30-124, SS 184159, SSPC PA 2, US Navy PPI 63101-000, US Navy NSI 009-32

Technical Specification			
Part Number	Description		
A456CDUCT	Elcometer 456 Duct Deposit Measuring System		
Measurement Range	0 - 1500µm (0 - 60mils)		
Probe Lead Length	1.5m (5ft)		
Packing List	Elcometer 456 Top Separate Gauge, Ferrous duct probe, duct cleaning template, precision foil s 25µm, 50µm, 125µm, 250µm, 500µm, 1000µm, 2mm (x2), ElcoMaster™ 2.0 software, batteries, wrist harness, carry case and operating instructions		

Accessories	
T456CF2B	Elcometer 456 Duct Probe
T9913939	Duct Cleaning Template
T99022255-8	Precision Foil Set: Scale 2B; 0 - 5mm (0 - 200mils)
T99022255-8C	Certified Precision Foil Set: Scale 2B; 0 - 5mm (0 - 200mils)
T99913969	Ferrous Zero Plate
T99920130	USB Bluetooth® Transmitter/Receiver



Data Management Software

Coating inspection regimes require data to be collected on many of the parameters of the coating process: surface profile, surface cleanliness, climatic conditions, film thickness and adhesion. All of these inspections generate a large amount of data.

Elcometer have designed a series of data management software packages that will link directly with the data collection devices (gauges) and instantly produce professional reports, offering full traceability of the inspection proving compliance to the relevant standard being followed.

Our free software package, ElcoMaster™ 2.0 is the most flexible data management software on the market. Designed to meet the demanding needs of the quality inspector whilst offering the ultimate flexibility for managing data into 'projects' for ease of use.

Producing professional reports is easily achieved using the standard report templates within the software package or by using the customisation options to produce customer specific reports.

Making full use of data transfer technology - Bluetooth and Cloud applications, Elcometer provides fast and efficient means of transferring and sharing data and allows fully comprehensive project reports to be generated. The software is .pdf based which means that any document (even hand written notes) can be scanned, converted to .pdf and then stored in the project file within ElcoMaster™.

For those users wanting to transfer data into other software applications ElcoMaster[™] can be configured to export data directly there is no need to use the data management aspect of the software.

As with our gauges this software is dynamic in that Elcometer are always adding new features as our customers require them.

Updates to the software are freely available over the internet and it is also possible to upgrade our inspection gauges when they are connected to ElcoMaster™ 2.0.

ElcoMaster[™] 2.0 is the complete solution.

Data Management Software

elcometer

ElcoMaster[™]2.0 data management software

Data Management Software

Total Quality Assurance

It's not just taking measurements but what you do with the collected data that matters.

ElcoMaster[™] 2.0 is a fast, easy to use software solution for all your data management, reporting and quality assurance needs.

Inspectors are employed to inspect in the field, not write reports in the office.

With ElcoMasterTM 2.0 you can transfer inspection data from the gauges into individual spreadsheets at the click of a button, allowing you to manipulate data and generate reports.



ElcoMaster™ 2.0 exports data direct to Microsoft Excel. csv, txt, cqatk formats etc. to save time and prevent keying in errors.





Bluetooth®



dil 🗐 1

Upgrade automatically Elcometer gauges can be automatically upgraded with the latest features simply by connecting to ElcoMaster™ 2.0

Generate automatic professional reports at the click of a button.

Using the standard report templates within ElcoMaster[™] 2.0 professional reports (for climate, surface profile and dry film thickness etc.) can be produced simply and effectively within seconds.

Standard reports can be customised by adding photographs, company logo's, additional notes and drawings. Email .pdf reports directly to customers from ElcoMaster™ 2.0.

Data Management Software

Data Management Software



Mobile App

Add GPS location data to each measurement and view location on Google Maps.

Import existing reports

Scan your existing report into ElcoMaster™ and drag & drop all your data where you want it, then simply save and print.

Live data input Live data input into ElcoMaster[™] 2.0 and ElcoMaster[™] for Android[™].

Export, print or send Export, print, .pdf or email directly from ElcoMaster[™] 2.0 at the click of a button.


Cloud

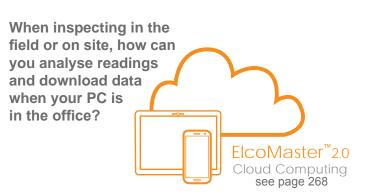
Multi-site access through secure cloud computing.



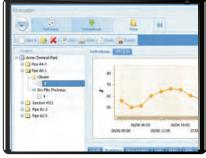
Customise and combine inspection reports on one page

A combined inspection report displaying multiple inspection parameters (such as DFT, profile, climate) together with images, notes and other project specific information in your bespoke layout sets you apart from your competition.

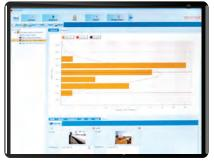








Data can be stored in a simple file tree, by project and by inspection type.



Add photographs and notes to your reports.



drawing.

Data Management Software

elcometer



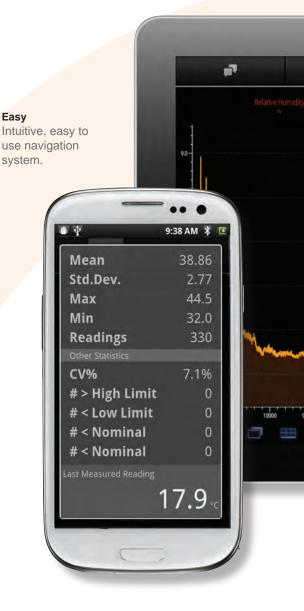
Mobile App with ElcoMaster™

Bluetooth®

Instant communication from site to head office

You can connect Elcometer Bluetooth[®] enabled inspection gauges directly to Android[™] mobile phones and tablets via ElcoMaster[™] Mobile App.

When out in the field or on site, you can review data instantly using our free ElcoMaster™ Mobile App. All data can be emailed or transferred using the cloud option.



ElcoMaster™ Mobile App shares many features of ElcoMaster™ 2.0 for PC:

- Download batches from Elcometer Bluetooth[®] enabled gauges.
- Add notes, photographs and diagrams.
- Email reports.
- Using the phone's GPS feature, add this data to batch files.
- Use collection batch measurement location points on photos or images to indicate to users where each measurement needs to be taken.

- www.elcometer.com -

266

now

Versatile

Dewpoint Meter.

Compatible with Bluetooth®

Coating Thickness Gauge, Elcometer 224 Surface Profile Gauge and Elcometer 319

models of the Elcometer 456

ElcoMaster[™]for

Scan the QR code to

download the ElcoMaster™

for Android[™] Application

Mobile App with ElcoMaster[™]

Data Management Software

ElcoMaster Mobile App



With data transferred to mobile communication devices the Elcometer gauge does not have to be returned to the office for data download. Inspection work can continue without interruption.

Data Management Software

elcometer



Cloud Computing with ElcoMaster™

Global real time multi-user visibility

- Create a Cloud account via a Cloud service provider e.g. Dropbox, Google Drive[™], Skydrive or your own cloud based FTP server.
- For multiple users allow shared access (password protected) over various PC's, tablets and mobile phones.
- All approved users will have instant access to all data files, images in real time.
- Using the ElcoMaster[™] instant messaging feature, job instructions can be sent or stored in specific job files.

Instant Access

Allows all approved users of the cloud account to have instant access to all inspection data. **3G/4G**



Instant Upload

Wherever you are in the world, ElcoMaster™ Mobile App allows you to instantly upload to the cloud via 3G/4G or WiFi. Head Quarters London

Review

Data from multiple sites can be reviewed securely at HQ using a Cloud account.

Data Management Software

Cloud Computing with ElcoMaster™



Secure

ElcoMaster[™] 2.0 allows you to decide which Cloud Service Provider to use. It is your data, it is secure as only approved users have access - no third parties can see your data.

Collaborate

Data can be shared in different locations for closer collaboration on multinational projects.

Multi-site

ElcoMaster[™] 2.0 allows you to immediately send inspection data to all colleagues and clients working on multi-site projects.





E - Messaging

Monitor

report generation.

Users can collaborate on projects using the internal messaging feature on ElcoMaster™

Measurements, images and notes are uploaded to a user defined server on the Cloud for continuous monitoring, viewing and

Anywhere

Data can be accessed by authorised users via secure log-in from any computer or mobile device anywhere in the world via Bluetooth[®] USB, WiFi or 3G/4G.

Compatible

Project Delta

Singapore

ElcoMaster[™] Mobile App is compatible with Dropbox, Google Drive[™], Sky Drive and FTP servers.





www.elcometer.com





269

Data Management Software

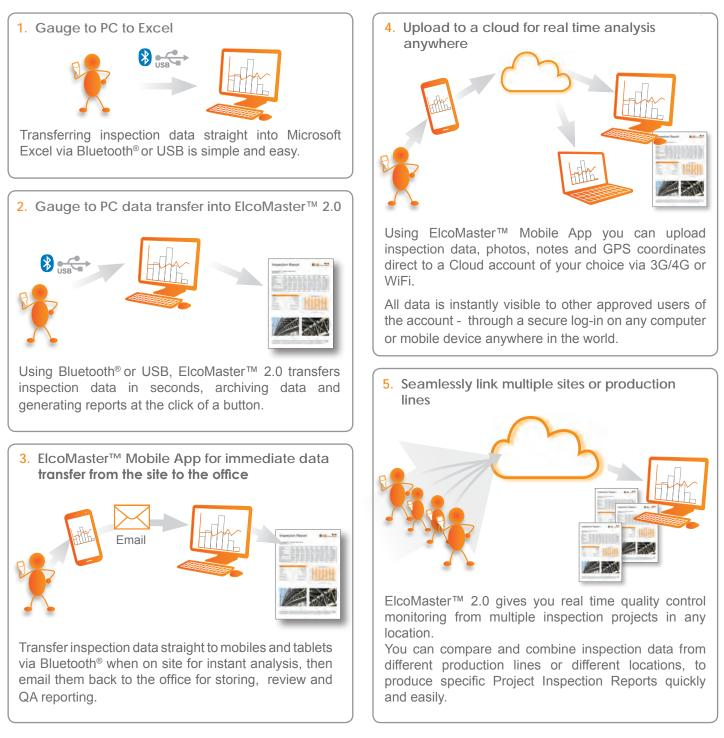
elcometer



How ElcoMaster[™] Works

The different ways ElcoMaster™ can help you do your job better

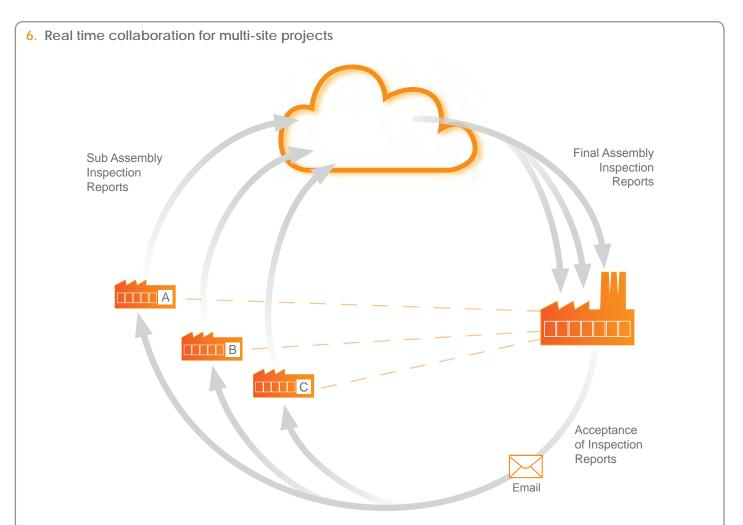
ElcoMaster[™] has been designed to be a very intuitive method of developing professional reports, it is however extremely versatile. Here are just a few ways ElcoMaster[™] can be used in day-to-day activities of a coating professional.



Data Management Software

How ElcoMaster[™] Works





Real time collaboration for multi-site projects When working with manufacturers of sub-assemblies across the globe ElcoMaster [™] can collate all inspection data from each site, assembly line and project into one shared location. Contractors can then:

- Accept or reject parts before shipment from sub assembly plants.
- Combine all data from sub-assembly and final assembly inspection to generate Project Inspection Reports for quality management, both during the project and after completion of the project.
- Have real time in progress visibility across the whole project, no matter where the sub-assembly manufacturing is in the world.
- Have multi-site collaboration, real time dialogue and decision making to improve efficiency and quality throughout the production process.

Real time communication

Featuring instant messaging the ElcoMaster[™] Mobile App lets you add messages to inspection data, projects and files, allowing you to immediately discuss key points with your colleagues, managers or clients, send work instructions and store messages within the project file.

Your data - your choice - your control

ElcoMaster[™] 2.0 allows you to decide which Cloud service provider to use. It is your data, it is secure as only approved users can have access, no third parties can see your data.

ElcoMaster[™] Mobile App is compatible with a range of cloud service providers and FTP servers including:



Data Management Software

elcometer

ElcoShip®

Marine Coating Inspection Software

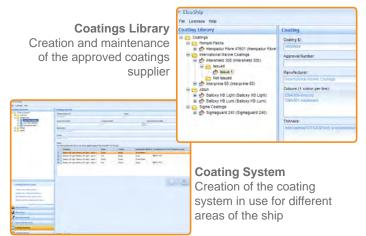
ElcoShip[®] links all the requirements of the IMO PSPC Coating Technical File in one easy to use software solution, providing real time traceable information on the status of all coating inspections throughout the ship build.

A contract of the second	Version Version	-	egister of Inspectors Details of all the nspectors allocated to the ship
Atomic Acad Acad	Beyt-	(1)	Notestimused March March
C	Ship Structure Details of the ship with drawings, ship parts, highlighting the area under consideration	E en el Merida de la companya de la	

At all stages of manufacture, from block to final erection, in order to comply with the IMO PSPC regulations, shipyards must record, for each area under consideration:

- All coatings and approved coating systems to be used, together with Type Approval Certificates
- All Inspector's names and qualifications
- All primary and secondary stage inspection results, including:
 - Shop Primer Surface Inspection
 - Relative Humidity
 - Edge Grinding
 - Dewpoint Temperature
 - Welds & Weld Spatter
 - Dry Film Thickness with 90/10 rule
 - Oil & Grease & Dust v Film Continuity
 - Salt Cleanliness v Runs & Sags
 - Surface Profile v Damage & Inclusions
 - Surface & Air Temperatures





ElcoShip[®] is a project management planning tool which allows paperless digital data capture for all visual, manual & electronic inspection tasks as described in IMO PSPC.

272

Marine Coating Inspection Software

ElcoShip®



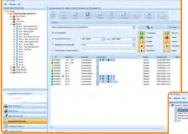
		1 per	-	Description
A hard Barris and Barrison and	in the	Training Statement		where the arts to the Continue Cont is
and the set	-			
		Parent report		10000-000
The second test	-	Institution That Print		And the Party of Sold of the Lot of the Source County of Source of
	areas -	Number Verset	1004180	And the set of the local data in the set of
man and the same	-		Lenater	nastroi tape
man line had	areas a	-	tenated	nasher/apar
minutes the		Aprilden		And the distance of the state o
and and the	-	Augustation .		And the reasoning of the discounts discounty of some
make presi-traine	-	Aprilian		The Real Processing Street Processing Streetings
and the local	-	Applane		And the Control Cold Descent Name of Address
1000.000-0.00		April 100		for the second state of the second states of a second
1000 0001 1-00	-	in the second		Set of the star The Assessed Strength Control
		10100		With the say that have been block
maximum maximum	-	141208		No. 1 is an Unit Disease Dance Voters
201200-0.4		teriles.		No. of the state light discouter (Second V) where
2012/01/10/10	area.	Tel: Transit		NetWorks and Carl Harrison Danies V. common
	-	Bartheon	Annanai)	No. 5. 5 or any Clint Assessed Sound IV allock
	terment.	-	(antient)	- market - happ
minum col	-	Page 100		means age
Add and the		And in sector	-invelar-	And the other property of the state of the s
Man and Ann	-	Interchingen.	-involation	
-				

Change Log Automatic recording of all process amendments

Daily Log Summary of activities undertaken in the day, logging all information not included in the inspections

Through the use of mobile devices ElcoShip[®] can remotely schedule and allocate tasks to individual inspectors.

ElcoShip[®] provides traceable real time information on the status of all coating inspections - generating the IMO Compliant Coating Technical File at the click of a button.



Inspection Regimes Individual inspection tasks which can be grouped together for increased

efficiencies

Inspection Records Records by task, area and inspector, with any requirement for rework, and / or concessions

the comment was	
and the second s	Texted-texter Texter Texter
Anima Anima Tang Anima Anima Anima Anima Anima Anima Anima Anima Anima Anima Anima	

On completion of a task ElcoShip[®] is automatically updated with inspection records, notes and photographs, allowing inspections to continue seamlessly, without the need to return to an office to download data.

If rework is required ElcoShip[®] automatically links the original inspection to any subsequent rework inspection or allows concessions to be authorised and recorded when appropriate.

ElcoShip[®] provides task & schedule status indication – using 'traffic light' colour codes – allowing progress of the project to be monitored visually.

Measurements taken by gauges with Bluetooth wireless communications can be immediately uploaded to ElcoShip[®] via a PDA, for instant and accurate data management.

For further information visit www.elcoship.com.

Data Management Software

elcometer

ViscCalc[™] App

Elcometer Viscosity Cup Convertor App



Fast and easy to use, ViscCalc[™] allows viscosity (cSt) and flow times of different cups to be calculated - instantly.



Elcometer 2350, 2351, 2352, 2353, 2354 Viscosity Dip Cups




Elcometer 2435, 2436, 2437 Frikmar Viscosity Dip Cups



Elcometer 2210 Zahn Viscosity Dip Cups



Elcometer 2310 Shell Viscosity Dip Cups



Available for use on either Android[™] or Apple mobile devices, Elcometer ViscCalc[™] is the free software that quickly calculates the viscosity cup flow time in seconds into Centistokes (cSt).

Simply select the flow cup type and number from the drop down list, enter the seconds flow time and ViscCalc[™] provides the viscosity in Centistokes (cSt).

Elcometer ViscCalc[™] is compatible with Android[™] mobile devices running Android[™] 2.1 or later as well as Apple iPhone, iPod touch and iPads running iOS 4.0 or later.

Android[™] is a trademark of Google Inc.

iPod, iPod touch, iPad and iTunes are trademarks of Apple Inc., registered in the US and other countries.

Standards Information

This section lists all Standards included in this catalogue. Current Standards are shown in orange and superseded Standards are shown in grey. For further information please see Standards Explained on the inside of the front cover. For the most up to date information, please refer to our website.

AATCC ATCC Method 8 ANSI NSI INCITS 322 NSI/AWWA C 203	Washability & Abrasion						
ATCC Method 8 ANSI NSI INCITS 322	Washability & Abrasion			A O/NIZO 4500 044 0		0054 sur 4 sub	
ANSI NSI INCITS 322	Washability & Abrasion			AS/NZS 1580.214.2		2354 cup 4 only	8
ANSI NSI INCITS 322	Wallability a horabilit	5750	63		Rotational Viscosity	2300	21 - 24
NSI INCITS 322		0100	00	AS/NZS 1580.402.1		1500, 1506	82, 83
				AS/NZS 1580.403.1	Hardness	3000	74
NSI/AWWA C 203	Washability & Abrasion	5135, 5155	64 - 67			5135, 5155	64 - 67
	Porosity	280	224 - 227	AS/NZS 1580.406.1	Elasticity & Deformation	1615	86 - 90
NSI/AWWA C 213	Porosity	266	228 - 229	AS/NZS 1580.408.5		106	208 - 209
NSI/AWWA C 213	Porosity	236	230 - 231	AS/NZS 1580.408.5		1910	213
NSI/AWWA C 214	Porosity	280	224 - 227	AS/NZS 1580.459.1	Washability & Abrasion	1720	56 - 61
				AS/NZS 1580.601.1		6300	102 - 103
AS						6075	100 - 101
S 1580.108.2	Dry Film Thickness	141	205	AS/NZS 1580.602.2		406L, 408	92 - 96
S 1580.108.2	Dry Film Thickness	121/4	204	AS/NZS 4266.2	Washability & Abrasion	5135, 5155	64 - 67
S 1580.213.2	Appearance	6014	98	ASME			
S 1580.408.4	Adhesion	107, 1542	217 - 218	ASME B46	Surface Preparation	7061	132 - 133
S 1580.408.4	Dry Film Thickness	121/4	204		Surface Freparation	7001	132 - 133
S 1580.408.5	Adhesion	106	208 - 209	ASTM			
S 2331.1.3	Dry Film Thickness	101, 211	199, 200	ASTM B 244	Dry Film Thickness	355 (N1, N4)	194 - 196
S 2331.1.4	Dry Film Thickness	415	197	ASTM B 499	Dry Film Thickness	101	199
S 2331.1.4	Dry Film Thickness	355 (F,N), 456 (FNF)	182 - 196	ASTM B 499	Dry Film Thickness	211	200
S 3894.1	Porosity	266	228 - 229	ASTM B 499	Dry Film Thickness	415	197
S 3894.1	Porosity	236	230 - 231	ASTM B 499	Dry Film Thickness	355 (F), 456 (F)	182 - 196
S 3894.1	Porosity	280	224 - 227	ASTM B 648	Hardness	3101	77
S 3894.2	Porosity	270	222 - 223	ASTM C 1353	Washability & Abrasion	5135, 5155	64 - 67
S 3894.3-A	Dry Film Thickness	211	200	ASTM C 217	Washability & Abrasion	5135, 5155	64 - 67
S 3894.3-B	Dry Film Thickness	355 (F,N), 456 (FNF)	182 - 196	ASTM C 241	Washability & Abrasion	5135, 5155	64 - 67
S 3894.4	Hardness	3101/2	77	ASTM C 501	Washability & Abrasion	5135, 5155	64 - 67
S 3894.4	Hardness	3092	73	ASTM C 536	Porosity	266	228 - 229
S 3894.5	Surface Preparation	125	130	ASTM C 536	Porosity	236	230 - 231
S 3894.5	Surface Preparation	127	130	ASTM C 537	Porosity	266	228 - 229
S 3894.5	Surface Preparation	129	131	ASTM C 537	Porosity	236	230 - 231
S 3894.6-A	Surface Preparation	138	136	ASTM C 584	Appearance	406L, 408	92 - 96
S 3894.6-A	Surface Preparation	138/2	142	ASTM C 609	Appearance	6075	100 - 101
S 3894.6-C	Surface Preparation	142	145	ASTM D 1044	Washability & Abrasion	5135, 5155	64 - 67
S 3894.6-D	Surface Preparation	138/2	142	ASTM D 1084-B	Rotational Viscosity	2300	21 - 24
S 3894.9	Adhesion	107, 1542	217 - 218	ASTM D 1084-D	Rotational Viscosity	2250	18 - 20
S 3894.9	Dry Film Thickness	121/4	204	ASTM D 1084-C			
		121/4	204	ASTM D 1084-D ASTM D 1131	Viscosity Cups	2210 2250	13 18 - 20
AS/NZS					Rotational Viscosity		
S/NZS 1580.107.3	Wet Film & Powder	112, 115, 3236, 3238	172 - 174	ASTM D 1186-B	Dry Film Thickness	355 (F,N), 456 (FNF)	182 - 196
S/NZS 1580.107.3	Wet Film & Powder	3230	175, 176	ASTM D 1186-B	Dry Film Thickness	415	197
S/NZS 1580.108.1	Dry Film Thickness	211	200	ASTM D 1200	Viscosity Cups	2351, 2435	9, 11
S/NZS 1580.108.1		415	197	ASTM D 1210	Dispersion & Density	2020, 2041, 2050	2 - 3
S/NZS 1580.108.1	,	355 (F,N), 456 (FNF)	182 - 196	ASTM D 1212-A	Wet Film & Powder	3230	175, 176
S/NZS 1580.204.1		2020, 2041, 2050	2 - 3	ASTM D 1212-B	Wet Film & Powder	3233	176
S/NZS 1580.213.1		Leneta	46 - 50	ASTM D 1316	Dispersion & Density	2070	4
S/NZS 1580.213.2		6014	98	ASTM D 1400	Dry Film Thickness	355 (F,N), 456 (FNF)	182 - 196
	Rotational Viscosity	2250	18 - 20	ASTM D 1400	Dry Film Thickness	415	197
	stational viocoolty		10 20	ASTM D 1455	Appearance	406L, 408	92 - 96

Standards

elcometer

Standard	Reference	Elcometer Model	Page	Standard	Reference	Elcometer Model	Page
ASTM D 1475	Dispersion & Density	1800	5	ASTM D 4541	Adhesion	106	208 - 209
ASTM D 1653	Drying Time	5100	54	ASTM D 4787	Porosity	266	228 - 229
ASTM D 1655	Flash Point	6910/1, 6910/3	28, 30	ASTM D 4787	Porosity	236	230 - 231
ASTM D 1729	Appearance	6300	102 - 103	ASTM D 4787	Porosity	280	224 - 227
ASTM D 1737	Elasticity & Deformation	1500, 1506	82, 83	ASTM D 4828	Washability & Abrasion	1720, 1720 Tool 3	56 - 61
ASTM D 1792 - 06	Washability & Abrasion	1720	56 - 61	ASTM D 5125	Viscosity Cups	2353, 2437	8, 11
ASTM D 2196	Rotational Viscosity	2300	21 - 24	ASTM D 5150	Film Application	Leneta	46 - 50
ASTM D 2198- 02	Washability & Abrasion	1720	56 - 61	ASTM D 5162	Porosity	280	224 - 227
ASTM D 2197	Washability & Abrasion	5750	63	ASTM D 5162-A	Porosity	270	222 - 223
ASTM D 2200	Surface Preparation	128	114	ASTM D 5162-B	Porosity	266	228 - 229
STM D 2240	Hardness	3120	78	ASTM D 5162-B	Porosity	236	230 - 231
STM D 2244	Appearance	6075	100 - 101	ASTM D 5178	Washability & Abrasion	5750	63
ASTM D 2457	Appearance	406L, 408	92 - 96	ASTM D 5176	-	1510	84
	••				Elasticity & Deformation		
ASTM D 2486	Film Application	Leneta	46 - 50	ASTM D 522-B	Elasticity & Deformation	1500, 1506	82, 83
STM D 2486	Washability & Abrasion	1720, 1720 Tool 2	56 - 61	ASTM D 523	Appearance	400, 406L, 408	92 - 97
STM D 2583	Hardness	3101	77	ASTM D 5420	Elasticity & Deformation	1615	86 - 90
STM D 2745	Appearance	6014	98	ASTM D 562	Rotational Viscosity	2250	18 - 20
STM D 2794	Elasticity & Deformation	1615	86 - 90	ASTM D 5767	Appearance	408	92 - 95
STM D 2805	Appearance	6014	98	ASTM D 6037	Washability & Abrasion	5135, 5155	64 - 67
STM D 2805	Film Application	Leneta	46 - 50	ASTM D 6279	Washability & Abrasion	5750	63
STM D 3206 - 08	Washability & Abrasion	1720	56 - 61	ASTM D 6279 - 03 (2007)	Washability & Abrasion	1720	56 - 61
STM D 3278	Flash Point	6910/1, 6910/3	28, 30	ASTM D 6441	Appearance	6014	98
STM D 3359-B	Adhesion	107, 1542	217 - 218	ASTM D 6441	Film Application	Leneta	46 - 50
STM D 3359-B	Dry Film Thickness	121/4 Adhesion	204	ASTM D 7091	Dry Film Thickness	355 (F,N), 456 (FNF)	182 - 196
STM D 3363	Hardness	501, 3080, 3086	70 - 72	ASTM D 7091	Dry Film Thickness	415	197
STM D 3389	Washability & Abrasion	5135, 5155	64 - 67	ASTM D 7234	Adhesion	106/6	214
STM D 344	Film Application	Leneta	46 - 50	ASTM D 7234	Adhesion	1940, 1941	210 - 212
STM D 3450	Washability & Abrasion	1720, 1720 Tool 4	56 - 61	ASTM D 7255	Washability & Abrasion	5135, 5155	64 - 67
STM D 3828	Flash Point	6910/1, 6910/3	28, 30	ASTM D 7378-A	Wet Film & Powder	155	180
STM D 3884	Washability & Abrasion	5135, 5155	64 - 67	ASTM D 7378-C	Wet Film & Powder	550	178 - 179
STM D 3934	Flash Point	6910/1, 6910/3	28, 30	ASTM D 823-C	Film Application	4340	32 - 35
STM D 4039	Appearance	406L, 408	92 - 96			3505, 3520, 3525,	20 44
STM D 4060	Washability & Abrasion	5135, 5155	64 - 67	ASTM D 823-E	Film Application	3530, 3540,3550, 3560, 3570,3580,	39 - 44
STM D 4086	Appearance	6300	102 - 103	ASTM D 856	Rotational Viscosity	2250	18 - 20
STM D 4138-A	Dry Film Thickness	141	205	ASTM D 891-B	Dispersion & Density	1800	5
STM D 4138-A	Dry Film Thickness	121/4	204	ASTM E 1164	Appearance	6075	100 - 101
STM D 4147	Film Application	4360, 4361	37 - 38	ASTM E 2501	Porosity	260	237
STM D 4206	Flash Point	6910/2	29	ASTM E 308	Appearance	6075	100 - 101
STM D 4212	Viscosity Cups	2310	14	ASTM E 313	Appearance	6075	100 - 101
STM D 4212	Viscosity Cups	2210	13	ASTM E 337-B	Climatic Testing	116	156
STM D 4213	Washability & Abrasion	1720, 1720 Tool 5	56 - 61	ASTM E 376	Dry Film Thickness	355 (F,N), 456 (FNF)	182 - 196
STM D 4213:92	Washability & Abrasion	1720 Tool 3	56 - 61		-		
STM D 4400	Film Application	4270	45	ASTM E 376 ASTM E 502	Dry Film Thickness	415	197
STM D 4414-A	Wet Film & Powder	112, 115, 3236, 3238	172 - 174		Flash Point	6910/1, 6910/3	28, 30
STM D 4414-A		7061	132 - 133	ASTM E 70	Surface Preparation	148	118
	Surface Preparation			ASTM E 797	Material Thickness	204 - 208	106 - 110
STM D 4417-A	Surface Preparation	125	130	ASTM E 96	Drying Time	5100	54
STM D 4417-A	Surface Preparation	127	130	ASTM F 1319	Washability & Abrasion	5750	63
STM D 4417-B	Surface Preparation	123, 223, 224	120 - 128	ASTM F 1319	Washability & Abrasion	1720, 1720 Tool 8	56 - 61
STM D 4417-C	Surface Preparation	122, 124	129	ASTM F 1478	Washability & Abrasion	5135, 5155	64 - 67
STM D 4488	Washability & Abrasion	1720	56 - 61	ASTM F 1978	Washability & Abrasion	5135, 5155	64 - 67
STM D 4541	Adhesion	108	215	ASTM F 362	Washability & Abrasion	5135, 5155	64 - 67
STM D 4541	Adhesion	1910	213	ASTM F 510	Washability & Abrasion	5135, 5155	64 - 67
STM D 4541	Adhesion	1940, 1941	210 - 212	ASTM G 12	Dry Film Thickness	101	199

Standards

Standard	Reference	Elcometer Model	Page	Standard	Reference	Elcometer Model	Page
ASTM G 12	Dry Film Thickness	355 (F), 456 (F)	182 - 196	BS 7442-3.2	Hardness	3120	78
ASTM G 6	Porosity	270	222 - 223	BS 7479	Hardness	1537	80
ASTM G 62-A	Porosity	270	222 - 223	BS 7793-2	Porosity	270	222 - 223
ASTM G 62-B	Porosity	266	228 - 229	BS 8493	Appearance	6075	100 - 101
ASTM G 62-B	Porosity	236	230 - 231	BS 950-1	Appearance	6300	102 - 103
BS				DIN			
3S 1344-11	Porosity	266	228 - 229	DIN 1048-2	Adhesion	106/6	214
3S 1344-11	Porosity	236	230 - 231	DIN 1048-2	Adhesion	1940, 1941	210 - 212
S 1881-207	Adhesion	106/6	214	DIN 4768	Surface Preparation	7061	132 - 133
3S 1881-207	Adhesion	1940, 1941	210 - 212	DIN 5033-2	Appearance	6075	100 - 101
3S 2842	Climatic Testing	116	156	DIN 5033-3	Appearance	6075	100 - 101
3S 3900- A6:1971	Viscosity Cups	2354	8	DIN 5033-4	Appearance	6075	100 - 101
3S 3900-A11	Flash Point	6910/1, 6910/2, 6910/3	28 - 30	DIN 5033-7	Appearance	6075	100 - 101
3S 3900-A13	Flash Point	6910/1, 6910/3	28, 30	DIN 50981	Dry Film Thickness	211	200
S 3900-A14	Flash Point	6910/1, 6910/3	28, 30	DIN 50981	Dry Film Thickness	355 (F), 456 (F)	182 - 196
3S 3900-A7-2	Rotational Viscosity	2300	21 - 24	DIN 50981	Dry Film Thickness	415	197
3S 3900-C5-5B	Dry Film Thickness	141	205	DIN 50984	Dry Film Thickness	355 (N), 456 (N)	182 - 196
3S 3900-C5-5B	Dry Film Thickness	121/4	204	DIN 50984	Dry Film Thickness	415	197
3S 3900-C5-6A	Dry Film Thickness	211	201	DIN 50986	Dry Film Thickness	121/4	204
3S 3900-C5-6A	Dry Film Thickness	355 (F), 456 (F)	182 - 196	DIN 50986	Dry Film Thickness	141	205
3S 3900-C5-6A	Dry Film Thickness	415	102 100	DIN 52347	Washability & Abrasion	5135, 5155	64 - 67
S 3900-C5-6B	Dry Film Thickness	355 (N), 456 (N)	182 - 196	DIN 53109	Washability & Abrasion	5135, 5155	64 - 67
S 3900-C5-6B			182 - 190	DIN 53146			
	Dry Film Thickness	415 3230		DIN 53146 DIN 53152	Appearance	6014	98 82
S 3900-C5-7A	Wet Film & Powder		175, 176		Elasticity & Deformation	1500	
3S 3900-C5-7B	Wet Film & Powder	112, 115, 3236, 3238	172 - 174	DIN 53153	Hardness	3095	76
3S 3900-C5-7B	Wet Film & Powder	154	174	DIN 53156	Elasticity & Deformation	1620	85
3S 3900-D4	Appearance	6014	98	DIN 53162-2	Film Application	Leneta	46 - 50
3S 3900-D4	Film Application	Leneta	46 - 50	DIN 53167	Hardness	1538	79
S 3900-E1	Elasticity & Deformation	1500	82	DIN 53203	Dispersion & Density	2020, 2041, 2050	2 - 3
3S 3900-E11	Elasticity & Deformation	1510	84	DIN 53211	Viscosity Cups	2350, 2434 cup 4 only	9, 12
3S 3900-E13	Elasticity & Deformation	1615	86 - 90	DIN 53217-2	Dispersion & Density	1800	5
3S 3900-E19	Hardness	501, 3080, 3086	70 - 72	DIN 53232	Elasticity & Deformation	1620	85
3S 3900-E2	Hardness	3000	74	DIN 53505	Hardness	3120	78
3S 3900-E4	Elasticity & Deformation	1620	85	DIN 53754	Washability & Abrasion	5135, 5155	64 - 67
3S 3900-E6	Adhesion	107, 1542	217 - 218	DIN 53778-2:1983	Washability & Abrasion	1720, 1720 Tool 1	56 - 61
3S 3900-E6	Dry Film Thickness	121/4 Adhesion	204	DIN 53799	Hardness	3000	74
3S 3900-E9	Hardness	3095	76	DIN 53799	Washability & Abrasion	5135, 5155	64 - 67
S 5411-11	Dry Film Thickness	101	199	DIN 55670	Porosity	266	228 - 229
3S 5411-11	Dry Film Thickness	355 (F), 456 (F)	182 - 196	DIN 55670	Porosity	236	230 - 231
3S 5411-11	Dry Film Thickness	211	200	DIN 55984	Appearance	6014	98
3S 5411-11	Dry Film Thickness	415	197	DIN 6174	Appearance	6075	100 - 101
S 5411-3	Dry Film Thickness	355 (N), 456 (N)	182 - 196	DIN 67530	Appearance	406L, 408	92 - 96
3S 5411-3	Dry Film Thickness	415	197	DIN 68861-2	Washability & Abrasion	5135, 5155	64 - 67
3S 5599	Dry Film Thickness	415	197	ECCA			
3S 5599	Dry Film Thickness	355 (N), 456 (N)	182 - 196	ECCA			
3S 5599	Washability & Abrasion	5135, 5155	64 - 67	ECCA T1	Dry Film Thickness	415	197
3S 6496:1984	Elasticity & Deformation	1615	86 - 90	ECCA T1	Dry Film Thickness	355 (F,N), 456 (FNF)	182 - 196
3S 6664-3	Flash Point	6910/1, 6910/3	28, 30	ECCA T11	Washability & Abrasion	1720, 1720 Tool 9B	56 - 61
3S 6664-4	Flash Point	6910/1, 6910/3	28, 30	ECCA T12	Hardness	3000	74
3S 7079-B4	Climatic Testing	319	150 - 154	ECCA T16	Washability & Abrasion	5135, 5155	64 - 67
S 7079-B4	Climatic Testing	320	161 - 162	ECCA T2	Appearance	406L, 408	92 - 96
S 7079-B4	Climatic Testing	309	155	ECCA T4	Hardness	501, 3080, 3086	70 - 72
13/0/9-64			100				

Standards

elcometer

Standard	Reference	Elcometer Model	Page	Standard F	Reference	Elcometer Model	Page
ECCA T6	Adhesion	107, 1542	217 - 218	EN 660-2	Washability & Abrasion	5135, 5155	64 - 6
ECCA T6	Dry Film Thickness	121/4 Adhesion	204				
ECCA T6	Elasticity & Deformation	1620	85	FEDERAL			
	,			P-D-220D	Washability & Abrasion	1720	56 - 6
EN				P-R-1760	Washability & Abrasion	1720	56 - 6
EN 10049	Surface Preparation	7061	132 - 133	P-W-155C	Washability & Abrasion	1720	56 - 6
EN 12206-1:2004	Elasticity & Deformation	1615	86 - 90	TT-P-26C(1)	Washability & Abrasion	1720	56 - 6
EN 12373-11	Appearance	406L, 408	92 - 96	TT-P-29K	Washability & Abrasion	1720	56 - 6
EN 12373-12	Appearance	6075	100 - 101	TT-P-30E(1)	Washability & Abrasion	1720	56 - 6
EN 12636	Adhesion	106/6	214	TT-P-47G	Washability & Abrasion	1720	56 - 6
EN 12636	Adhesion	1940, 1941	210 - 212	TT-E-505B	Washability & Abrasion	1720	56 - 6
EN 12956	Washability & Abrasion	1720	56 - 61	TT-E-506K(1)	Washability & Abrasion	1720	56 - 6
EN 13144	Adhesion	106	208 - 209	TT-E-509C	Washability & Abrasion	1720	56 - 6
EN 13144	Adhesion	1940, 1941	210 - 212	TT-C-535B(2)	Washability & Abrasion	1720	56 - 6 ⁻
	Adhesion	1940, 1941			-		
EN 13144			213 64 - 67	TT-C-555B(1)	Washability & Abrasion	1720	56 - 6
EN 13329	Washability & Abrasion	5135, 5155		(FIAT			
EN 1348	Adhesion	1940, 1941	210 - 212	Fiat 50411	Hardness	3120	7
EN 13523-1	Dry Film Thickness	415	197		. 101011000	0120	10
EN 13523-1	Dry Film Thickness	355 (F,N), 456 (FNF)	182 - 196	FORD			
EN 13523-11	Washability & Abrasion	1720, 1720 Tool 9B	56 - 61	Ford BN108-02	Washability & Abrasion	5135, 5155	64 - 6
EN 13523-12	Hardness	3000	74			0100, 0100	01 0
EN 13523-15	Appearance	6075	100 - 101	FTMS			
EN 13523-16	Washability & Abrasion	5135, 5155	64 - 67	FTMS 141 4121	Film Application	Leneta	46 - 50
EN 13523-2	Appearance	406L, 408	92 - 96	FTMS 141 4183	Dispersion & Density	1800	
EN 13523-4	Hardness	501, 3080, 3086	70 - 72	FTMS 141 4411.1	Dispersion & Density	2020, 2041, 2050	2 - 3
EN 13523-5	Elasticity & Deformation	1615	86 - 90	FTMS 141 4494.1	Film Application	4270	- 4
EN 13523-6	Adhesion	107, 1542	217 - 218	FTMS 141 Method 614		1720	56 - 6
EN 13523-6	Dry Film Thickness	121/4 Adhesion	204	FTMS 141 Method 614	,	1720	56 - 6 ⁻
EN 13523-6	Elasticity & Deformation	1620	85				
EN 13696	Washability & Abrasion	5135, 5155	64 - 67	FTMS Method 536/670	1 Washability & Abrasion	1720	56 - 6
EN 14323	Washability & Abrasion	5135, 5155	64 - 67	(GM)			
EN 14327	Washability & Abrasion	5135, 5155	64 - 67	GM9515P	Washability & Abrasion	5135, 5155	64 - 6
EN 14354	Washability & Abrasion	5135, 5155	64 - 67	GME 60269	Washability & Abrasion	1720, 1720 Tool 9	
EN 14430	Porosity	266	228 - 229	GIVIE 60269	washability & Abrasion	1720, 1720 10019	56 - 6
EN 14430	Porosity	236	230 - 231	(IMO)			
	-			IMO MSC.215(82)	Climatic Testing	319	150 - 154
EN 14431	Washability & Abrasion	5135, 5155	64 - 67	IMO MSC.215(82)	Climatic Testing	320	161 - 162
EN 14688	Washability & Abrasion	5135, 5155	64 - 67		Dry Film Thickness		
EN 14864	Washability & Abrasion	5135, 5155	64 - 67	IMO MSC.215(82)	,	355 (F), 456 (F)	182 - 19
EN 1504-2	Washability & Abrasion	5135, 5155	64 - 67	IMO MSC.215(82)	Surface Preparation	142	14
EN 15317	Material Thickness	204 - 208	106 - 110	IMO MSC.215(82)	Surface Preparation	138	13
EN 1542	Adhesion	1940, 1941	210 - 212	IMO MSC.215(82)	Surface Preparation	128	114
EN 1542	Adhesion	106/6	214	IMO MSC.215(82)	Surface Preparation	125	130
EN 21524	Dispersion & Density	2020, 2041, 2050	2 - 3	IMO MSC.244(83)	Climatic Testing	319	150 - 154
EN 22063	Hardness	1537	80	IMO MSC.244(83)	Climatic Testing	320	161 - 16
EN 233/C3.2-A	Washability & Abrasion	1720, 1720 Tool ST1	56 - 61	IMO MSC.244(83)	Dry Film Thickness	355 (F), 456 (F)	182 - 19
EN 233/C3.2-B	Washability & Abrasion	1720, 1720 Tool ST2	56 - 61	IMO MSC.244(83)	Surface Preparation	142	14
EN 233/C3.2-C	Washability & Abrasion	1720, 1720 Tool ST3	56 - 61	IMO MSC.244(83)	Surface Preparation	138	13
EN 24624	Adhesion	106	208 - 209	IMO MSC.244(83)	Surface Preparation	128	114
EN 24624	Adhesion	1910	213	IMO MSC.244(83)	Surface Preparation	125	13
EN 24624	Adhesion	1940, 1941	210 - 212	IMO PSPC	Surface Preparation	146	13
EN 438-2	Hardness	3092	73				
EN 438-2	Hardness	3025	75	ISO			
EN 438-2	Washability & Abrasion	5135, 5155	64 - 67	ISO 10074	Washability & Abrasion	5135, 5155	64 - 6
EN 456	Flash Point	6910/1, 6910/3	28, 30	ISO 105-X12	Washability & Abrasion	5750	6
				ISO 105-X12	Washability & Abrasion	1720, 1720 Tool 8	56 - 6
EN 60730-1-A	Washability & Abrasion	1720 Tool 10	56 - 61		2 ··· · · ···		

Standards

		Elcometer Model	Page	Standard	Reference	Elcometer Model	Page
SO 11998	Washability & Abrasion	1720, 1720 Tool 6	56 - 61	ISO 2811-1	Dispersion & Density	1800	:
SO 1461	Dry Film Thickness	355 (F), 456 (F)	182 - 196	ISO 2813	Appearance	406L, 408	92 - 90
SO 14654	Porosity	270	222 - 223	ISO 2814	Appearance	6014	98
SO 14656	Washability & Abrasion	5135, 5155	64 - 67	ISO 2814	Film Application	Leneta	46 - 5
SO 1518-1:2011	Hardness	3000	74	ISO 2815	Hardness	3095	7
SO 15184	Hardness	501, 3080, 3086	70 - 72	ISO 2884-2	Rotational Viscosity	2300	21 - 24
SO 1519-1	Elasticity & Deformation	1500	82	ISO 29601	Porosity	266	228 - 22
SO 1519-2	Elasticity & Deformation	1506	83	ISO 29601	Porosity	236	230 - 23
SO 1520	Elasticity & Deformation	1620	85	ISO 29601	Porosity	280	224 - 22
O 1524	Dispersion & Density	2020, 2041, 2050	2 - 3	ISO 3537	Washability & Abrasion	5135, 5155	64 - 6
SO 16276-1	Adhesion	106	208 - 209	ISO 3668	Appearance	6300	102 - 103
SO 16276-1	Adhesion	1910	213	ISO 3679	Flash Point	6910/1, 6910/3	28, 3
O 16276-1	Adhesion	1940, 1941	210 - 212	ISO 3680	Flash Point	6910/1, 6910/3	28, 3
O 16276-1	Adhesion	108	215	ISO 4287	Surface Preparation	7061	132 - 13
O 16276-2	Adhesion	107, 1542	217 - 218	ISO 4287/1	Surface Preparation	7061	132 - 13
O 16276-2	Dry Film Thickness	121/4 Adhesion	217 210	ISO 4586-2	Hardness	3092	7
O 19840	Dry Film Thickness	355 (F), 456 (F)	182 - 196	ISO 4586-2	Hardness	3025	7
O 2063	Dry Film Thickness	355 (F), 456 (F)	182 - 196	ISO 4586-2	Washability & Abrasion	5135, 5155	64 - 6
O 2003	Hardness	1537	80	ISO 4624	Adhesion	106	20
		101	199	ISO 4624	Adhesion	1910	20
O 2178	Dry Film Thickness	211	200	ISO 4624			21 210 - 21
0 2178	Dry Film Thickness				Adhesion	1940, 1941	
O 2360	Dry Film Thickness	415	197	ISO 5470-1	Washability & Abrasion	5135, 5155	64 - 6
O 2360	Dry Film Thickness	355 (N), 456 (N)	182 - 196	ISO 6272:1993	Elasticity & Deformation	1615	86 - 9
O 2409	Adhesion	107, 1542	217 - 218	ISO 6272-1	Elasticity & Deformation	1615	86 - 9
O 2409	Dry Film Thickness	121/4	204	ISO 6272-2	Elasticity & Deformation	1615	86 - 9
SO 2431	Viscosity Cups	2353, 2437	8, 11	ISO 6504-3	Appearance	6014	9
O 24338	Washability & Abrasion	5135, 5155	64 - 67	ISO 6860	Elasticity & Deformation	1510	8
O 2555	Rotational Viscosity	2300	21 - 24	ISO 7253	Hardness	1537	8
O 2746	Porosity	266	228 - 229	ISO 7267-2	Hardness	3120	7
O 2746	Porosity	236	230 - 231	ISO 7668	Appearance	406L, 408	92 - 9
O 2808-12	Dry Film Thickness	415	197	ISO 7724-2	Appearance	6075	100 - 10
O 2808-12	Dry Film Thickness	355 (F), 456 (F)	182 - 196	ISO 7724-3	Appearance	6075	100 - 10
O 2808-12	Dry Film Thickness	355 (F,N), 456 (FNF)	182 - 196	ISO 7783-1	Drying Time	5100	5
O 2808-12	Dry Film Thickness	355 (N), 456 (N)	182 - 196	ISO 7783-2	Drying Time	5100	5
O 2808-1A	Wet Film & Powder	112, 115, 3236, 3238	172 - 174	ISO 7784-1	Washability & Abrasion	5135, 5155	64 - 6
O 2808-1A	Wet Film & Powder	154	174	ISO 7784-2	Washability & Abrasion	5135, 5155	64 - 6
SO 2808-1B	Wet Film & Powder	3230	175, 176	ISO 8289-A	Porosity	270	222 - 22
O 2808-5B	Dry Film Thickness	141	205	ISO 8501-1	Surface Preparation	128	11
O 2808-5B	Dry Film Thickness	121/4	204	ISO 8502-11	Surface Preparation	134 CSN	13
O 2808-6A	Dry Film Thickness	211	200	ISO 8502-3	Surface Preparation	142	14
O 2808-6A	Dry Film Thickness	355 (F), 456 (F)	182 - 196	ISO 8502-4	Climatic Testing	319	150 - 15
O 2808-6A	Dry Film Thickness	415	197	ISO 8502-4	Climatic Testing	320	161 - 16
O 2808-6B	Dry Film Thickness	121/4	204	ISO 8502-4	Climatic Testing	309	15
O 2808-6B	Dry Film Thickness	355 (N), 456 (N)	182 - 196	ISO 8502-5	Surface Preparation	134S	14
O 2808-6B	Dry Film Thickness	415	197	ISO 8502-5	Surface Preparation	134 CSN	13
O 2808-6B	Dry Film Thickness	141	205	ISO 8502-6	Surface Preparation	138	13
O 2808-7A	Dry Film Thickness	211	200	ISO 8502-6	Surface Preparation	135A, 135B	13
O 2808-7A	Wet Film & Powder	3230	175, 176	ISO 8502-9	Surface Preparation	138	13
O 2808-7B	Wet Film & Powder	112, 115, 3236, 3238	172 - 174	ISO 8502-9	Surface Preparation	146	13
O 2808-7B	Wet Film & Powder	154	174	ISO 8503-1	Surface Preparation	125	13
O 2808-7C	Dry Film Thickness	355 (F), 456 (F)	182 - 196	ISO 8503-2	Surface Preparation	125	13
O 2808-7C	Dry Film Thickness	415	197	ISO 8503-5	Surface Preparation	122, 124	12
O 2808-7D	Dry Film Thickness	355 (N), 456 (N)	182 - 196	ISO 868	Hardness	3120	7
	, . init (filotiloo)	415	102 - 190	ISO 9038	Flash Point	6910/2	2

Standards

elcometer

Standard	Reference	Elcometer Model	Page	Standard	Reference	Elcometer Model	Page
ISO 9227	Hardness	1537	80	NACE			
ISO 9352	Washability & Abrasion	5135, 5155	64 - 67		Descalt	070	000 000
				NACE RP0188 NACE RP0188	Porosity	270 266	222 - 223 228 - 229
JIS A 1453	Washability & Abrasion	5135, 5155	64 - 67	NACE RP0188	Porosity Porosity	236	220 - 229
JIS B 0601	Surface Preparation	7061	132 - 133	NACE RP0188	Porosity	266	228 - 229
JIS G 3491	Porosity	280	132 - 133 224 - 227	NACE RP0190	Porosity	266	228 - 229
JIS G 3492	Porosity	280	224 - 227	NACE RP0274	Porosity	236	230 - 231
JIS H 8503	Washability & Abrasion	5135, 5155	64 - 67	NACE RP0274	Porosity	280	224 - 227
JIS K 5600-1-7	Wet Film & Powder	112, 115, 3236, 3238	172 - 174	NACE RP0287	Surface Preparation	122, 124	129
JIS K 5600-1-7	Wet Film & Powder	3230	175, 176	NACE RP0490	Porosity	266	228 - 229
JIS K 5600-1-7	Wet Film & Powder	154	174	NACE RP0490	Porosity	236	230 - 231
JIS K 5600-1-7	Dry Film Thickness	456 , 355	182 - 196	NACE SP0188	Porosity	270	222 - 223
JIS K 5600-1-7	Dry Film Thickness	211	200	NACE SP0188	Porosity	266	228 - 229
JIS K 5600-1-7	Dry Film Thickness	415	197	NACE SP0188	Porosity	236	230 - 231
JIS K 5600-1-7	Dry Film Thickness	101	199	NACE SP0188	Porosity	280	224 - 227
JIS K 5600-1-7	Dry Film Thickness	121/4	204	NACE SP0490	Porosity	266	228 - 229
JIS K 5600-1-7	Dry Film Thickness	141	205	NACE SP0490	Porosity	236	230 - 231
JIS K 5600-2-4	Dispersion & Density	1800	5	NACE SP0490	Porosity	280	224 - 227
JIS K 5600-2-5	Dispersion & Density	2020, 2041 , 2050	2 - 3	NACE SP0508	Surface Preparation	146	135
JIS K 5600-4-1	Appearance	6014	98	NACE TM0186	Porosity	280	224 - 227
JIS K 5600-4-3	Appearance	6300	102 - 103	NACE TM0384	Porosity	270	222 - 223
JIS K 5600-4-5	Appearance	6075	100 - 101	NACE TM0384	Porosity	280	224 - 227
JIS K 5600-4-6	Appearance	6075	100 - 101	NBN			
JIS K 5600-4-7	Appearance	406L, 408	92 - 96				
JIS K 5600-5-1	Elasticity & Deformation	1500, 1506	82, 83	NBN T22-104	Elasticity & Deformation	1620	85
JIS K 5600-5-2	Elasticity & Deformation	1620	85	NBN T22-110	Dispersion & Density	1800	5
JIS K 5600-5-3:1999	Elasticity & Deformation	1615	86 - 90	NEMA			
JIS K 5600-5-4	Hardness	501, 3080, 3086	70 - 72	NEMA LD 3	Washability & Abrasion	E12E E1EE	64 - 67
JIS K 5600-5-5	Hardness	3000	74	NEIMA LD 5	Washability & Abrasion	5135, 5155	04 - 07
JIS K 5600-5-6	Adhesion	107, 1542	217 - 218	(NF			
JIS K 5600-5-7	Adhesion	106	208 - 209	NF A49-211	Dry Film Thickness	355 (F)	194 - 196
JIS K 5600-5-7	Adhesion	1910	213	NF A91-124	Hardness	1537	80
JIS K 5600-5-7	Adhesion	1940,1941	210 - 212	NF P38-501	Hardness	3101	77
JIS K 5600-5-8	Abrasion & Washability	5155	64 - 67	NF Q03-055	Washability & Abrasion	5135, 5155	64 - 67
JIS K 5600-5-9	Abrasion & Washability	5155	64 - 67	NF T30-014	Viscosity Cups	2352, 2436	9, 12
JIS K 5600-5-11	Abrasion & Washability	1720	56 - 61	NF T30-017:1989	Elasticity & Deformation	1615	86 - 90
JIS K 6404-22	Abrasion & Washability	5155	64 - 67	NF T30-019	Elasticity & Deformation	1620	85
JIS K 6766	Porosity	270	222 - 223	NF T30-020	Dispersion & Density	1800	5
JIS K 6766	Porosity	266	228 - 229	NF T30-038	Adhesion	107, 1542	217 - 218
JIS K 6766	Porosity	236	230 - 231	NF T30-038	Dry Film Thickness	121/4 Adhesion	204
JIS K 6902	Abrasion & Washability	5155	64 - 67	NF T30-040	Elasticity & Deformation	1500	82
JIS K 7205	Abrasion & Washability	5155	64 - 67	NF T30-046	Dispersion & Density	2020, 2041, 2050	2 - 3
JIS L 0849	Washability & Abrasion	5750	63	NF T30-052	Hardness	3095	76
JIS Z 8741	Appearance	406L, 408	92 - 96	NF T30-062	Adhesion	106	208 - 209
MIL				NF T30-062	Adhesion	1910	213
MIL-C-3004	Abrasion & Washability	1720	56 - 61	NF T30-062	Adhesion	1940, 1941	210 - 212
MIL-C-46057	Abrasion & Washability	1720	56 - 61	NF T30-123	Dry Film Thickness	141	205
MIL-E-11237	Abrasion & Washability	1720	56 - 61	NF T30-123	Dry Film Thickness	121/4	204
MIL-STD-1334B	Abrasion & Washability	1720	56 - 61	NF T30-124	Dry Film Thickness	211	200
MIL-9-15422C	Abrasion & Washability	1720	56 - 61	NF T30-124	Dry Film Thickness	415	197
			00 01	NF T30-124	Dry Film Thickness	355 (F), 456 (F)	182 - 196
				NF T30-125	Wet Film & Powder	112, 115, 3236, 3238	172 - 174

Standard	Reference	Elcometer Model	Page	Standard Re	ference	Elcometer Model	Page
NF T30-125	Wet Film & Powder	154	174				
NF T30-125 NF T30-125	Wet Film & Powder	3233	174	UNE			
NF T30-125	Wet Film & Powder	3233	175, 176	UNE 135203-1	Washability & Abrasion	5135, 5155	64 - 67
NF T30-606	Adhesion	108	215	UNE 48250	Washability & Abrasion	5135, 5155	64 - 67
NF T30-606	Adhesion	106	208 - 209	UNE 56842	Washability & Abrasion	5135, 5155	64 - 67
NF T30-606	Adhesion	1940, 1941	208 - 209 210 - 212	UNE 56843	Washability & Abrasion	5135, 5155	64 - 67
NF T36-006		6075	100 - 101	UNE 56868	Washability & Abrasion	5135, 5155	64 - 67
NF T51-123	Appearance Hardness	3120	78	UNE 57095	Washability & Abrasion	5135, 5155	64 - 67
NF T51-123	Hardness	3120	78		,	,	
NF 151-174 NF X08-012-1		6075	70 100 - 101	USNAVY			
	Appearance		100 - 101	US Navy 009-32 FY12	Surface Preparation	146	135
NF X08-012-2	Appearance	6075	100 - 101	US Navy NSI 009-32	Climatic Testing	319	150 - 154
PSA				US Navy NSI 009-32	Climatic Testing	320	161 - 162
PSA D45 1010	Washability & Abrasion	1720, 1720 Tool 8	56 - 61	US Navy NSI 009-32	Dry Film Thickness	355 (F,N), 456 (FNF)	182 - 196
	,			US Navy NSI 009-32	Surface Preparation	138	136
SAE				US Navy NSI 009-32	Surface Preparation	128	114
SAE J 1530	Washability & Abrasion	5135, 5155	64 - 67	US Navy NSI 009-32	Surface Preparation	122, 124	129
SAE J 1847	Washability & Abrasion	5135, 5155	64 - 67	US Navy NSI 009-32	Surface Preparation	123, 223, 224	120 - 128
SAE J 365	Washability & Abrasion	5135, 5155	64 - 67	US Navy NSI 009-32	Wet Film & Powder	112, 115, 3236, 3238	172 - 174
SAE J 948	Washability & Abrasion	5135, 5155	64 - 67	US Navy PPI 63101-000	Climatic Testing	319	150 - 154
SAE J361	Appearance	6300	102 - 103	US Navy PPI 63101-000	Climatic Testing	320	161 - 162
CANC				US Navy PPI 63101-000	Dry Film Thickness	355 (F,N), 456 (FNF)	182 - 196
SANS				US Navy PPI 63101-000	Surface Preparation	142	145
SANS 5772	Surface Preparation	123, 223, 224	120 - 128	US Navy PPI 63101-000	Surface Preparation	138	136
SIS				US Navy PPI 63101-000	Surface Preparation	128	114
				US Navy PPI 63101-000	Surface Preparation	122, 124	129
SIS 923509	Washability & Abrasion	5135, 5155	64 - 67	US Navy PPI 63101-000	Surface Preparation	123, 223, 224	120 - 128
SS				US Navy PPI 63101-000	Wet Film & Powder	112, 115, 3236, 3238	172 - 174
SS 184159	Dry Film Thickness	255 (NI) 456 (NI)	182 - 196				
SS 184159 SS 55900	Surface Preparation	355 (N), 456 (N) 128	102 - 196				
	•	5135, 5155	64 - 67				
SS 923509	Washability & Abrasion	5155, 5155	04 - 07				
SSPC							
SSPC	Surface Preparation	146	135				
SSPC Guide 15	Surface Preparation	130	134				
SSPC Guide 15	Surface Preparation	134S	141				
SSPC Guide 15	Surface Preparation	138	136				
SSPC Guide 15	Surface Preparation	134 CSN	139				
SSPC Guide 15	Surface Preparation	138/2	142				
SSPC PA2	Dry Film Thickness	101	199				
SSPC PA2	Dry Film Thickness	211	200				
SSPC PA2	Dry Film Thickness	355 (F), 456 (F)	182 - 196				
SSPC VIS 1	Surface Preparation	128	114				
SSPC VIS 2	Surface Preparation	128	114				
SSPC VIS 3	Surface Preparation	128	114				
SSPC VIS 4	Surface Preparation	128	114				
SSPC VIS 5	Surface Preparation	128	114				
TAPPI							
TAPPI T 476	Washability & Abrasion	5135, 5155	64 - 67				
TAPPI T 515	Appearance	6300	102 - 103				
TAPPI T 653	Appearance	406L, 408	92 - 96				

What is the correct probe for each Coating/Substrate?

The table below shows common coating/substrate combinations. if you do not see your coating/substrate combination, please contact Elcometer to discuss your particular requirement.

Elcometer offers a free Test Sample Report. Contact us to arrange for our Technical Department to establish the most appropriate gauge for your process or application.

					SL	JBSTRATE				
COATING	Aluminimum	Brass	Bronze	Copper	Steel	Magnesium	Stainless Steel	Titanium	Uranium	Zino
Aluminium	-	-	-	-	F	-	-	-	-	-
Anodising	NF	-	-	-	-	NF	-	-	-	-
Brass	-	-	-	-	F	-	-	-	-	-
Bronze	-	-	-	-	F	-	-	-	-	-
Cadmium	-	-	-	-	F	-	-	-	-	-
Ceramic	-	-	-	-	F	-	-	-	-	-
Chrome (Hard)	NF*	-	-	NF*	F	-	-	-	-	-
Copper	-	-	-	-	F	-	-	-	-	-
Eloxal	NF	-	-	-	F	-	-	-	-	-
Eproxy	NF	NF	NF	NF	F	-	NF	NF	-	NF
Galvanising	-	-	-	-	F	-	-	-	-	-
Lacquer	NF	NF	NF	NF	F	-	NF	-	-	NF
Metal Spray	-	-	-	-	F	-	-	-	-	-
Molybenum Disulphide	-	-	-	-	F	-	NF	-	-	-
Nickel (Electroless)	NF*	NF*	-	NF*	F	-	-	-	-	-
Paint	NF	NF	NF	NF	F	NF	NF	NF	NF	NF
Plastic	NF	NF	NF	NF	F	NF	NF	NF	NF	NF
Plating	-	-	-	-	F	-	-	-	-	-
Rubber	NF	-	-	-	F	-	-	-	NF	-
Resist	-	-	-	NF	-	-	-	-	-	-
Tin	-	-	-	-	F	-	-	-	-	-
Varnish	NF	NF	NF	NF	F	-	-	-	-	-
Zinc	-	-	-	-	F	-	-	-	-	_

NF : use Non-Ferrous probe

F : use Ferrous probe

* : known sample required for calibration

Product Type	Page
4 Sided Film Applicator	39, 41, 44
A	
	C.F.
Abrading Wheels	65
Abrasers Abrasion & Washability	63 - 67 55 - 68
Abrasion - Accessories	65 - 67
Abrasion - Linear	63
Abrasion - Rotary	64 - 67
Accessories & Publications	239 - 244
Adhesion	207 - 220
Adhesion - Cross Hatch Method	217 - 219
Adhesion - Hydraulic	210 - 213, 215
Adhesion - Pull Off Method	208 - 209, 214
Adhesion - Push Off Method	200 - 203, 214
Adhesion Tester - Digital	215
Adjustable Baker Film Applicator	40
Adjustable Blade Applicators	42 - 43
Adjustable Draw Down Applicators	44
AFNOR Viscosity Dip Cups	12
AFNOR Viscosity Flow Cups	9
Air Probes - Climate	165 - 166
Air Thermometers	150, 155 - 156
Aluminium Wet Film Combs	173
Amine Blush Chip Screen Test Kit	146
Amine Blush Swab Test Kit	146 - 147
Anemometer	163
Appearance	91 - 104
Appearance - Colour	100 - 104
Appearance - Gloss	92 - 97, 99
Appearance - Haze	92 - 95
Appearance - Shade & Opacity	98
Appendix	282
Applicators - 4 sided	41
Applicators - Adjustable	40
Applicators - Baker Film	39 - 40
Applicators - Bird	41
Applicators - Casting Knife	43
Applicators - Cube	44
Applicators - Reservoir	44
ASTM Viscosity Dip Cups	11
ASTM Viscosity Flow Cups	9
Atlas of Coating Defects	243
Automatic Film Applicators	32 - 35
Automotive Inspection Kit	246
	198

Index

Page

Product Type

В

Baker Film Applicator	39 - 40
Balance - Compact	6
Banana Type Coating Thickness Gauge	200
Bar Coaters - Spiral	37 - 38
Barcol Hardness Tester	77
Bend Testers	82 - 84
Bird Film Applicator	41
Black & White Test Charts	46 - 50
Black Light - see Ultra Violet	237
Blast Nozzle Gauge	119
Bluetooth® Coating Thickness Gauge	182 - 188
Bluetooth® Surface Profile Gauge	120 - 124
Bresle Patches	137
Bresle Salt Kit	136, 258
Bresle Sampler	137
Brushout Cards	47
Brushability Tester	56 - 61
Brushes - Abrasion	60 - 61
BS Viscosity Flow Cups	8
Buchholz Hardness Tester	76
С	
Calculator - Dewpoint	156
Calibration Foils	201 - 202
Calibration Oils - Rotational Viscosity	20, 24
Calibration Oils - Viscosity Cups	15
Casting Knife Film Applicator	43
Channelled Vacuum Tables	36
Charts - Leneta	46 - 50
Checkerboard Charts	48, 50
Chloride Ion Test Kit for Abrasives	116
Chloride Ion Test Kit for Surfaces	141
Chloride Ion Test Kit for Water	117
Chloride Test Stips	143
Choride, Sulphate, Nitrate Test Kit - CSN	139, 259
Clemen Scratch Tester - Manual	74
Clemen Scratch Tester - Motorised	74
Clemen Unit - Hardness	74
Climate	149 - 170
Climate Condition Testing	149 - 170
Climate Monitoring System	161 - 162
0, 1	28
Closed Cup Tester - Flash Point	-
0, 1	28 268 - 269 203

Index

elcometer

Page

Product Type	Page	Product Type
Coating Inspection Kits	246 - 248, 250 - 256	Daniel Flow Gauge
Coating Inspection Software	264 - 265	DC Holiday Detector
Coating Thickness - Bluetooth [®]	182 - 188	Deformation
Coating Thickness - Calibration Foils	201 - 202	Densimeter
Coating Thickness - Coated Standards	203	Density & Dispersion
Coating Thickness - Marker Pens	244	Density Cup
Coating Thickness - Test Plates	203	Destructive Coating Thickness Gauge
Coating Thickness Gauge - Accessories	193, 196	Dewpoint Calculator
Coating Thickness Gauge - Destructive	204 - 205	Dewpoint Meter
Coating Thickness Gauge - Digital	182 - 198	Differential Mode - see Ultrasonics
Coating Thickness Gauge - Mechanical	199 - 200	Digital Adhesion Tester
Coating Thickness Gauge - PIG	204 - 205	Digital Coating Thickness - Accessories
Coating Thickness Gauge - Pull Off	199	Digital Coating Thickness Gauges
Coating Thickness Gauge - 'Tooke' Type	204 - 205	Digital Hygrometers
Coating Thickness - Zero Plates	203	Digital Moisture Meter
Coil Coating Wet Film Wheel	176	Digital Pocket Thermometers
Colour	100 - 104	Digital Rotational Viscometer
Colour Assessment Cabinets	102 - 103	Digital Surface Profile Gauge
Colour Charts - RAL	104	Digital Thermometer
Colour Meter	100 - 101	Digital Waterproof Thermometers
Colour Spectrophotometer	100 - 101	DIN Scratching Tool
Combs - Powder	180	DIN Viscosity Dip Cups
Combs - Wet Film	172 - 174	DIN Viscosity Flow Cups
Compact Moisture Meter	169	Dip Cups
Comparators - Surface	130 - 131	Dip Cups - Viscosity
Concrete Adhesion Tester	214	Dispersion & Density
Concrete Moisture Meter	168	Display Charts
Conductivity Meter	136, 138, 258	Disposable Wet Film Combs
Conductivity Meter - Salt	136, 138, 258	Draw Down Applicators
Conical Mandrel Bend Tester	84	Draw Down Bars
Convex Surface Probe	125 - 126	Draw Down Charts
Corrosion Scratch	79 - 80	Dry Film Thickness
Corrosion Scratch Tool - DIN	79	Dry Film Thickness - Bluetooth [®]
Corrosion Scratch Tool - ISO	80	Dry Film Thickness - Destructive
Cross Cut - Adhesion Cross Hatch - Adhesion	217 - 219 217 - 219	Dry Film Thickness - Digital
CSN Chloride, Sulphate & Nitrate Test Kit	139, 259	Dry Film Thickness - Mechanical Dry Film Thickness - Probes
Cube Film Applicator	44	Drying Time
Cup - Density	5	D.O.I Distinctness of Image
Cup - Viscosity	7 - 16	Drying Time Recorders - Linear
Cupping Tester - Manual	85	Duplex Applicator Charts
Curing Time Recorder	52	Durometer - Shore
Cylindrical Mandrel Bend Tester	83	Dust Tape Roller
Cylindrical Mandrels on a Stand	82	Dust Tape Test Kit

105, 109 - 110

Ε

Echo-to-Echo Mode - see Ultrasonic

284

D

	Davis
Product Type	Page
Elasticity	81 - 90
Elasticity & Resistance Deformation	81 - 90
ElcoMaster™ Data Management Software	264 - 265
ElcoShip®	272 - 273
Electronic Coating Thickness Gauge	182 - 198
F	
	24 50
Film Application	31 - 50
Film Applicator - Adjustable Baker	40
Film Applicator - Automatic	32 - 35
Film Applicator - Baker	39 - 40
Film Applicator - Bird	41
Film Applicator - Casting Knife	43
Film Applicator - Cube	44
Film Applicator - Micrometric	42
Film Applicator - Motorised	32 - 35
Film Applicator - Multiple Gap	44
Film Applicator - Spiral Bar Coaters	37 - 38
Film Thickness Gauge - see Coating Thickness	181 - 206
Fineness of Grind Gauge - North Gauge	2
Fineness of Grind Gauge - NPIRI	4
Fineness of Grind Gauge - NS Hegman Gauge	2
Fineness of Grind Gauge - Precision	3
Fineness of Grind Gauges	2 - 4
Fitz's Atlas of Coating Defects	243
Flash Light	242
Flash Light - Ultra Violet	237
Flash Point	27 - 30
Flexibility Testers - Bend Testers	82 - 84
Flexibility Testers - Cupping Testers	85
Flexibility Testers - Impact Testers	86 - 90
Flow Cups	8 - 10
Flow Cups - Viscosity	8 - 10
Flow Gauge	26
Fluidity Meter	26
-	
Flourescent UV Pinhole Flashlight	237
Foil Gauge	129
	201 - 202
FORD/ASTM Viscosity Dip Cups	11
FORD/ASTM Viscosity Flow Cups	9
Freestanding Vacuum Tables	36
Frikmar Dip Viscosity Cups - AFNOR	12
Frikmar Dip Viscosity Cups - DIN	12
Frikmar Dip Viscosity Cups - FORD/ASTM	11
Frikmar Dip Viscosity Cups - ISO	11
Frikmar Cups	11 - 12
Frikmar Cups - Viscosity	11 - 12

Product Type Page G Gloss 91 - 97, 99 **Gloss Measurement** 91 - 97, 99 Gloss Meters 91 - 97 Goniophotometer 92 - 95 Grindometers 2 - 4 Н 69 - 80 Hardness Hardness - Barcol 77 Hardness - Indentation Method 76 - 78 Hardness - Pencils 70 - 72 Hardness - Shore 78 Hardness - Wolff Wilborne 71 Hardness Tester - Sclerometer 73 Haze 91 - 95 92 - 95 Haze Meter Hegman Gauge - see Fineness of Grind 2 Hexagonal Wet Film Comb 172 - 173 172 - 173 Hexagonal Wet Film Thickness Hiding Power Meter - Opacity Meter 98 High Precision Grindometer 3 **High Temperature Probe** 189 - 191 High Voltage Porosity Testers 224 - 236 Holiday Detectors 224 - 236 How ElcoMaster[™] Works 270 - 271 **HVCA Duct Inspection Kit** 262 Hydraulic Adhesion Tester 210 - 213, 215 Hygrometer - Digital 155 Hygrometer - Whirling & Sling 156 Т Ideal Finish Oven Profile Software 167 Illuminated Inspection Mirrors 240 241 **Illuminated Magnifiers**

Illuminated Microscope

Infrared Thermometers

Infrared Digital Thermometer

Inspection Kit - Automotive

Inspection Kit - HVCA Duct

Inspection Kit - Powder Coating

Inspection Kit - Protective Coating

Inspection Kit - Qualicoat Powder

Impact Testers

Inspection Kits

Inspection Mirrors

Inspection Test Kits

242

160 160

246

262

248

240

86 - 90

245 - 262

247 - 248

245 - 262

250, 252 - 256

Index

Index

elcometer

Product Type	Page	Produ
Interface-to-Echo Mode - see Ultrasonics	105	Nitrate T
International Standard Reference Numbers	275 - 281	Non-Co
Iron Test Strips	143	Non-Nev
ISO 8502-3 Dust Tape Kit	145	Non-Slip
ISO Scratching Tool	80	North G
ISO Viscosity Dip Cups	11	Novo-Cu
ISO Viscosity Flow Cups	8	Novo-So
Jeep' Tester - see High Voltage Porosity	224 - 229	NS Gau
К		Oils - Ro
KB Balance	6	Oils - Vi
Keane-Tator Surface Comparators & Magnifier	130	Opacity
Krebs Digital Viscometer	18 - 20	Opacity
		Open C
		Oven Da
Leneta Test Charts	46 - 50	Oven Da
Light Cabinets	102 - 103	Oven Lo
Linear Abraser - Taber [®]	63	Oven Pr
Linear Drying Time Recorder	52	Р
Liquid Thermometers	157 - 159	<u> </u>
Long Edge Wet Film Comb	174	Paint &
Lory LCH Viscosity Cups	12	Paint Ins
(M)		Paint Sa
Macaw's Pipeline Defects	243	PAT™ A
Magnetic Surface Thermometer	157	PATHan
Magnetic Thermometers	157	Payne F
Marker Pens	244	PCU Ga
Material Thickness	105 - 112	Peak Sp
Matthis Fluidometer	26	Pencil H
Mechanical Coating Thickness Gauge	199 - 200	Pencil H
Micrometric Film Applicator	42	Pencil H
Microscope	241 - 242	Perforat Permea
Microscope with Reticules	242	Permea Pfund W
Mirrors	240	
Mobile Application - ElcoMaster™	266 - 267	pH Strip pH Teste
Mobile Application - ViscCalc [™]	274	Picnome
Moisture Meters	168 - 169	Pictorial
Motorised Pencil Hardness	72	PIG - Pa
Motorised/Automatic Film Applicator	32 - 35	Pinhole
Multiple Gap Film Applicator	44	Pinhole
N		Pinhole
		Pinless
Needle Pressure Gauge	119	Pipe Pit
Needle Probe (Temperature)	158 - 159	PLAS M
Newtonian Fluids	7, 17	Plastic V

Product Type	Page
Nitrate Test Kit	139, 259
Non-Contact Uncured Powder Gauge	178 - 179
Non-Newtonian Fluids	7, 17
Non-Slip Rubber Mat	36
North Gauge - see Fineness of Grind	2
Novo-Curve [™] Glossmeter for Curved Surfaces	97
Novo-Soft [™] Software	99
NPIRI Gauge - see Fineness of Grind	4
NS Gauge - see Fineness of Grind	2
O	
Oils - Rotational Viscosity	24
Oils - Viscosity Cups	15
Opacity Charts	46
Opacity Meter	98
Open Cup Tester - Flash Point	29
Oven Data Logger	164 - 167
Oven Data Recorder	164 - 167
Oven Loggers	164 - 167
Oven Profile	164 - 167
P	104 - 107
	407
Paint & Powder Gauge	197
Paint Inspection Gauge	204 - 205
Paint Safe Marker Pens	244
PAT™ Adhesion Tester	210 - 212
PATHandy™ Adhesion Tester	213
Payne Permeability Cup	54
PCU Gauge - see Fineness of Grind	2
Peak Specular Reflectance Meter	92 - 95
Pencil Hardness Pencils	70
Pencil Hardness Tester	71
Pencil Hardness Tester - Motorised	72
Perforated Vacuum Tables	36
Permeability Cup - Payne	54
Pfund Wet Film Thickness Gauge	176
pH Strips	117, 143
pH Tester	118
Picnometers - Density	5
Pictorial Surface Standards	114
PIG - Paint Inspection Gauge	204 - 205
Pinhole & Porosity	221 - 238
Pinhole & Porosity Detectors	222 - 236
Pinhole Detectors	222 - 223
Pinless Moisture Meters	168
Pipe Pit Gauge	115
PLAS Mode - see Ultrasonics	105
Plastic Wet Film Combs	174

Product Type	Page
Pocket Microscope	241
Porosity	221 - 238
Porosity - High Voltage Method	224 - 236
Porosity - Low Voltage Method	222 - 223
Porosity - Purple Light (UV) Method	237
Porosity - Ultra Violet Method	237
Portable Field Calibration Verification Unit	216
Portable Sphere Spectrophotometers	100 - 101
Powder Coating Inspection Kit	247
Powder Thickness	177 - 180
Powder Thickness - Uncured	178 - 180
Powder Thickness Comb	180
Precision Fineness of Grind Gauge	3
Precision Foils	201
Precision Ultrasonic Gauges	110
Precision Ultrasonic Thickness Gauges	110
Precision Ultrasonic Transducers	111 - 112
Precision Vacuum Tables	36
Pressure Gauge - Needle	119
Probe Adaptors	193, 196
Probe Placement Jig	193, 196
Protective Coating Inspection Kits	252 - 256
Psychrometers - Sling	156
Pull Off Adhesion Tester	208 - 209, 214
Pulsed DC Holiday Detector	224 - 227
Pulsed DC Holiday Detector Inspection Kit	261
Punch Aluminium Wet Film Comb	173
Purple Light (UV) Porosity	237
Push Off Adhesion Tester	215
Q	
Qualicoat	164 - 166, 248
Qualicoat Powder Inspection Kit	248
R	
RAL Colour Charts	104
Reflectometer - Shade Meter	98
Relative Humidity Gauge	150 - 156
Replic Tape - Testex [®]	129
RH Meter - see Dewpoint Meter	150 - 156
Roller - Dust Tape	145
Rotary Abraser - Taber [®]	64 - 67
	4

Rotational Viscosity

Roughness Comparator

Rubber Mat - Non-Slip

Rotational Viscosity Calibration Oils

Roughness Tester - MarSurf PS1

Product Type	Page
Rubert Surface Comparator	131
Rugotest Surface Comparators	131
	-
S	
Safety Torch / Flash Light	242
Sag Tester	45
SaltSmart [™] Contamination Meter	135
Salt Conductivity Meter	138
Salt Contamination Meter	134
Scale - Compact Balance	6
Scan Mode - see Ultrasonics	105
Sclerometer Hardness Tester	73
Scratch / Shear Tester	75
Scratch Tester - Sclerometer	73
Scratch Tool - DIN	79
Scratch Tool - ISO	80
Scrub Test Panels	62
Setaflash 'Series 3' Active Cool	30
Setaflash 'Series 3' Closed Cup Tester	28
Setaflash 'Series 3' Open Cup Tester	29
Shade & Opacity Meter	98
Shell Viscosity Cups	14
Ship's Propeller Comparators	131
Shore Durometer	78
Shore Impressor Hardness Testers	78
Sling Hygrometer	156 156
Sling Psychrometers	99
Software - Appearance Software - Coating Inspection	99 264 - 265
Software - Oven Temperature Recording	204 - 203
Software - Surface Profile	264 - 265
Software - Viscosity	204 - 203
Spark Testers	222 - 236
Specific Gravity Cup	5
Spectrophotometer	100 - 101
Speed of Sound Through Materials	111
Spiral Bar Coaters	37 - 38
Spray Monitors - see Leneta	50
Spreading Rate Charts	48
Statistical Mini Glossmeter	96
Steel Ultrasonic Thickness Gauges	106
Sulphate Test Kit	139, 259
Surface Comparator - Keane-Tator	130
Surface Comparator - Rubert	131
Surface Comparator - Rugotest	131
Surface Comparator - Ship's Propellor	131
Surface Componetore	120 121

17 - 26

130 - 131

132 - 133

24

36

Surface Comparators

130 - 131

Index

elcometer

Product Type	Page
Surface Contorningtion Kit	440.057
Surface Contamination Kit	142, 257
Surface Moisture Meter	169
Surface Preparation	113 - 148
Surface Probe - Climate	150 - 154, 159
Surface Profile Comparator	130 - 131
Surface Profile Gauge	120 - 128
Surface Roughness Comparator	130 - 131
Surface Roughness Tester - MarSurf PS1	132 - 133
Surface Standards - Pictorial	114
Surface Standards - Visual	114
Surface Thermometers	157
Swab Test Kit - Amine Blush	146 - 147
T	
Taber [®] Abrading Wheels	65
Taber [®] Abrasion	63 - 67
Taber [®] Linear Abraser	63
Taber [®] Rotary Abraser	64 - 67
Test Charts	46 - 50
Test Charts - Unlacquered	46 - 50
Test Charts - Unsealed	46 - 50
Test Charts - Unvarnished	50
Test Plates	203
Test Strips	143
Testex [®] Replica Tape	129
Thermometers - Air	150, 155 - 156
Thermometers - Liquid	157 - 159
Thermometers - Magnetic	157
Thermometers - Paint	157
Thermometers - Surface	157
Thickness Gauge	129
Thickness Standards	203
Transducers - Ultrasonic	111 - 112
	111 - 112
Ultrasonic Thickness Gauges	106 - 110
Ultrasonic Thickness Gauges - Precision	110
Ultrasonic Thickness Transducers	111 - 112
Uncured Powder Film Comb	180
Universal Paint Inspection Gauge	204
Unlacquered Test Charts	46 - 50
Unsealed Test Charts	46 - 50
Unvarnished Test Charts	50
UV Pinhole Flashlight	237
V	

Product Type	Page
Vacuum Tables - Perforated	36
Vacuum Tables - Precision	36
Variable Impact Tester	86 - 90
ViscCalc™	274
Viscosity Cups	7 - 16
Viscosity Cup Convertor Application	274
Viscosity - Accessories	10
Viscosity - AFNOR Cups	9, 12
Viscosity - BS Cups	8
Viscosity - Cup Calibration Oils	15
Viscosity - DIN Cups	9, 12
Viscosity - Flow Cups	8 - 10
Viscosity - Flow Cups - AFNOR	9
Viscosity - Flow Cups - BS	8
Viscosity - Flow Cups - DIN	9
Viscosity - Flow Cups - FORD/ASTM	9
Viscosity - Flow Cups - ISO	8
Viscosity - FORD/ASTM Cups	9, 11
Viscosity - Frikmar Dip Cups	11 - 12
Viscosity - Frikmar Dip Cups - AFNOR	12
Viscosity - Frikmar Dip Cups - DIN	12
Viscosity - Frikmar Dip Cups - FORD/ASTM	11
Viscosity - Frikmar Dip Cups - ISO	11
Viscosity - ISO Cups	8, 11
Viscosity - Lory Cup	12
Viscosity - Rotational Calibration Oils	24
Viscosity - Rotational Viscosity	17 - 26
Viscosity - Rotational Viscosity - Krebs	18 - 20
Viscosity - Shell Cups	14
Viscosity - ViscosityMaster™ Software	25
Viscosity - Zahn Cups	13
Viscosity Conversion Disc	10
Viscosity Cup Accessories	10 16
Viscosity Cup Conversion Chart Viscosity Cup Stand	10
ViscosityMaster™ Software	25
W	
Washability & Abrasion	55 - 68
Washability and Abrasion Tester	56 - 61
Waterproof Probe	189 -191
Weld Gauge	115, 244
Wet Film & Powder Thickness	171 - 180
Wet Film Comb - Hexagonal	172
Wet Film Combs	172 - 174
Wet Film Combs - 'Disposable'	174
Wet Film Combs - Plastic	174

36

36

Vacuum Tables

Vacuum Tables - Channelled

Product Type	Page
Wet Film Thickness Wet Film Thickness - Pfund	171 - 176 176
Wet Film Wheels	175 - 176
Wet Film Wheels - Coil Coated Whirling & Sling Hygrometer	176 156
Whirling Hygrometer	156
Wolff-Wilborn Pencil Hardness	71
X-Rite Colour Spectrophotometer	100 - 101
Zahn Viscosity Cups	13
Zero Test Plates	203



Elcometer has a range of test equipment for:

Coating Inspection

A comprehensive range of test equipment from the laboratory to the field

Corrosion & Flaw Detection

Ultrasonic corrosion thickness gauges, flaw detectors, velocity gauges, bolt tension monitors, etc

Concrete Inspection Rebar locators, covermeters, half-cell measurement, etc.

Industrial Metal Detection Box locators, metal detectors, wall tie locators, etc.

Cable Location Live cable location, cable avoidance tools, pipe location, etc.

For more information please contact Elcometer

Contact Us

ENGLAND

Elcometer Limited Manchester M43 6BU Tel: +44 (0)161 371 6000 Fax: +44 (0)161 371 6010 e-mail: sales@elcometer.com

USA

Elcometer Inc Rochester Hills Michigan 48309 Tel: +1 248 650 0500 Toll Free: 800 521 0635 Fax: +1 248 650 0501 e-mail: inc@elcometer.com

FRANCE

Elcometer Sarl 45430 Bou Tel: +33 (0)2 38 86 33 44 Fax: +33 (0)2 38 91 37 66 e-mail: fr_info@elcometer.com

GERMANY

Elcometer Instruments GmbH D-73431 Aalen Tel: +49(0)7361 52806 0 Fax: +49(0)7361 52806 77 e-mail: de_info@elcometer.de

BELGIUM

Elcometer SA B-4681 Hermalle /s Argenteau Tel: +32 (0)4 379 96 10 Fax: +32 (0)4 374 06 03 e-mail: be_info@elcometer.com

JAPAN

Elcometer KK Minato-ku, Tokyo Tel: +81 (0)3-4530-9714 Fax: +81 (0)3-4530-9713 e-mail: jp_info@elcometer.com

THE NETHERLANDS

Elcometer NL 3584 BH Utrecht Tel: +31 (0)30 210.7005 Fax: +31 (0)30 210.6666 email: nl_info@elcometer.com

REPUBLIC OF SINGAPORE

Elcometer (Asia) Pte Ltd Singapore 589472, Tel: +65 6462 2822 Fax: +65 6462 2860 e-mail: asia@elcometer.com

For the details of your local distributor please see the back cover, or visit www.elcometer.com

© Elcometer Limited, 2012.

SLI0031 - Issue V-1

All rights reserved. No part of this document may be reproduced, transmitted, stored (in a retrieval system or otherwise), or translated into any language, in any form, or by any means, without the prior written permission of Elcometer Limited.

Elcometer and ElcoShip are registered trademarks of Elcometer Limited. ElcoMaster™, PINIP™ & ViscosityMaster™ are trademarks of Elcometer Limited.

Android is a trademark of Google Inc .

Novo-Shade™, Novo-Haze™, Novo-Curve™ & Novo-Soft™ are the trademarks of Rhopoint Instruments Ltd.

X-Rite & X-RiteColor are the registered trademarks of X-Rite Corp.

All other trademarks are acknowledged.

Due to our policy of continuous improvement, Elcometer Limited reserves the right to change specifications without notice.

